



NPC TRANSPORT GUDE

JULY 2024





1.	CLOSSARY	
		р. З
2•	INTRODUCTION	p. 5
2.1	How to use this guide	p. 6
2.2	Transport Privileges	p. 7
3.	PARALYMPIC GAMES	
	ENVIRONMENT	p. 8
3.1	Event Environment	p. 9
3.2	Paralympic Route Network	p. 11
3.3	Road Events	p. 15
4.	COMPETITION SCHEDULE	p. 19
5.	PICTOGRAMS	p. 21
6.	PARALYMPIC VENUE	
	ACCRONYMS	p. 23
6.1		р. 23 р. 2ч
6.1 6.2	ACCRONYMS Official Competition venues Official Training Venues	
	Official Competition venues	р. 2Ч
6.2	Official Competition venues Official Training Venues	р. 2ч р. 26
6.2 6.3	Official Competition venues Official Training Venues Official Non-Competition Venues	р. 24 р. 26 р. 28 р. 29
6.2 6.3 6.4 7 •	Official Competition venues Official Training Venues Official Non-Competition Venues Other Non-Competition Venues	р. 2Ч р. 26 р. 28 р. 29 р. 31
6.2 6.3 6.4 7 • 7.1	Official Competition venues Official Training Venues Official Non-Competition Venues Other Non-Competition Venues DUBLIC TRANSPORT In Greater Paris Area	р. 2Ч р. 26 р. 28 р. 29 р. 31 р. 32
6.2 6.3 6.4 7 •	Official Competition venues Official Training Venues Official Non-Competition Venues Other Non-Competition Venues	р. 24 р. 26 р. 28 р. 29 р. 31

8•	TRANSPORT CONNECT	р. 36
8.1	Transport Connect in	
	Greater Paris Area	p. 38
8.2	Transport Connect in Châteauroux	р. 4 7
9.	TA SYSTEM – ATHLETES ANL	
	TEAM OFFICIALS	р. 48
9.1	Competition and Training Service	p. 50
9.2	Team sport service	p. 51
9.3	Spectating Athletes	p. 51
9.4	Transport After Doping Control	p. 52
9.5	Travel to Châteauroux	p. 52
9.6	Opening and Closing Ceremony Transport	p. 55
9.7	Internal Village Transport Service (IVTS)	р. 56
9.8	Arrivals and Departure services	p. 62
9.9	Transfer of Sports Equipment	p. 62
9.10		р. 62
9.11	Athletes Transport Mall and Load Zones at Paralympic	
	Villages	p. 62
9.12	Transport signage	p. 66
10 •	TA SERVICES SCHEDULES	p. 67
10.1	Greater Paris Area	p. 69
10.2	TA Services in Chateauroux	p. 83

p. 83

11 · FLEET SERVICES FOR NPCS p. 84

- NPC Self Drive Services 11.1
- **11.2** TX Services
- **11.3** Fleet Call Center
- 11.4 Taxi

12 · VENUE MAPS

13 · OTHER TRANSPORT SERVICES

- **13.1** NPC Daily Transfers through PLV
- **13.2** Inter-City Service Travel to Châteauroux – Specific Service
- **13.3** Travel to Châteauroux for Individuals p. 131
- **13.** Transport Application

14 · TRANSPORT DESKS

15 · TRANSPORT PUBLICATIONS

16 · USEFUL INFORMATION









GLOSSARY | TRANSPORT GUIDE



3



AND: Arrival & Departures

ADS: Arrival and Departures system

ATO: Additional Team Officials

DDA: Different discipline athletes

SDA: Same discipline athletes

NPC: National Paralympic Committee

OCOG: Organizing Committee of the Olympic and Paralympic Games

PLV: Paralympic Village

PRN: Paralympic Route Network

PoE: Port(s) of entry

TA: Athletes and Team Official Transport

TP: Public Transport

VAPPs: Vehicle Access and/or Parking Permits










INTRODUCTION | TRANSPORT GUIDE

ITRODUCTION

2.1 How to use this guide \rightarrow 2.2 Transport Privileges ->







OCOG Transport Team is glad to welcome athletes, team officials and all NPC members to the Paris 2024 Paralympic Games and wishes you all the best for the Games.

All athletes and team officials will be entitled to use the dedicated TA transport system which has been designed to support training and competition requirements in the lead up to and during the games. Athletes will also have access to Transport Connect (TC) and Public Transport (TP).

OCOG encourages stakeholders to use TA, TC, TP in preference to travelling in private vehicles.

OCOG is also providing dedicated vehicles to NPCs to support operations.

2.1 HOW TO USE THIS CUIDE

This NPC Transport Guide outlines useful information about athletes and team officials' system (TA) as well as NPC related transport services such as fleet vehicles. TC Bus Service and TP are also described in this document.


The guide will help you plan your transport journeys at the Games and details the following services:

- → Competition and training venue services
- → Paralympic Village Services
- → Opening and Closing Ceremonies
- → Arrival and Departure Services
- → Public transport
- → Fleet services

You will also find general Games information to assist your familiarisation with the Paris 2024 Paralympic Games environment. This includes venue names and acronyms, pictograms, transport terminology and competition schedule.

The bus timetables in this guide are subject to change, please refer to the Paris 2024 Transport Accred App for latest information.






2.2 TRANSPORT PRIVILEGES

Transport Privilege	Transport Type	Service Description	Activation Date
<u>Public Transport (TP)</u>	Metro Bus Tramway Regional Express Line	TP: Public transport system for accredited stakeholders (provided free of charge by Paris 2024 in Greater Paris Area and in Châteauroux).	From 10 days prior to the first day of competition to 3 days after the last day of competition. 18 th of August to 11 th of September
Transport Connect (TC)	Accessible Bus / Coach	TC: Games stakeholders transport system (shuttles dedicated to clients of the games). TC holders also have access to TP.	18 th of August to 11 th of September
Transport Athlete (TA)	Accessible Bus / Coach Low floor buses and up to 6 places for	TA: Athletes/Team Officials transport system from Paralympic Village (PLV) to competition and training venues.	Regular service: from 10 days prior to the first day of competition to 3 days after the last day of competition.
	wheelchair users	TA holders also have access to TC and TP	System for accredited stakeholders arge by Paris 2024 in Greater Paris and in Châteauroux).From 10 days prior to the first day of competition to 3 days after the last day of competition. 18th of August to 11th of Septemberolders transport system (shuttles to clients of the games).18th of August to 11th of Septembers also have access to TP.18th of August to 11th of Septemberofficials transport system from village (PLV) to competition d training venues.Regular service: from 10 days prior to the first day of competition. 18th of August to 10th of Septemberso have access to TC and TPRegular service: from 10 days prior to the first day of competition. 18th of August to 10th of Septemberservice: vehicle available at official ination to another.Regular service: from 10 days prior to the first day of competition. 18th of August to 10th of Septemberave access to TC and TP18th of August to 10th of Septemberservice: vehicle available on booking driver, allowed to go to all TX destinations.Regular service: from 10 days prior to the first day of competition. 18th of August to 11th of Septemberave access to TC and TP + TA for entitled18th of August to 11th of Septembervite other guests to join them on r of available seats in the vehicle).Available following completion of FDRM until closing of the Paralympic Villageybrid) and vans (electric) – rs/vans allocated accordingAvailable following completion of FDRM until closing of the Paralympic Village
wheelchair users		TXR à Ready To Go service: vehicle available at official destination, without booking, to go from one official destination to another.	
<u>ΤX</u>	Fleet (car / van), Accessible fleet available as bookable	TXB à Bookable service, vehicle available on booking with volunteer driver, allowed to go to all TX destinations.	day of competition to 3 days after the last day
	service	TX holders also have access to TC and TP + TA for entitled	18 th of August to 11 th of September
		TX holders can invite other guests to join them on TX vehicles (number of available seats in the vehicle).	
Dedicated Vehicles	Fleet (car/van/ accessible van)	Mix of cars (hybrid) and vans (electric) – Number of cars/vans allocated according to NPC delegation size.	

Please refer to sections on each services for more detailed information.



7





3.1 Event environment \rightarrow 3.2 Olympic route network \rightarrow 3.3 Road events \rightarrow




PARALYMPIC GAMES ENVIRONMENT | TRANSPORT GUIDE

PRRUMPIC CRMES



8



3.1 EVENT ENVIRONMENT

The Paris 2024 Paralympic Games will be held in Paris and Châteauroux for Shooting Para Sport.

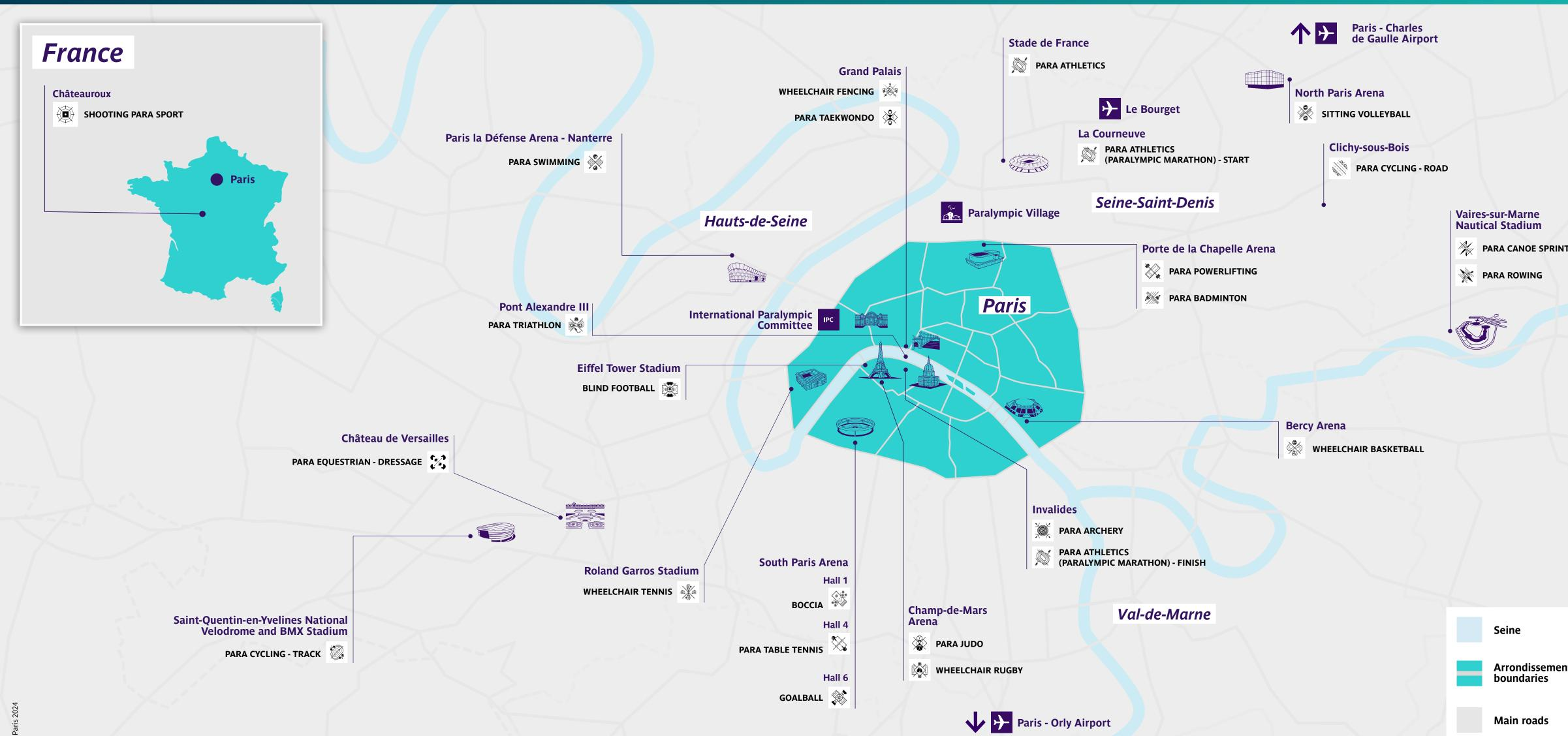
The Paris venues are located both in central Paris and in the outer Paris area. The center of Paris will host most of the disciplines. Some disciplines will be held in Ile de France Region.







Paralympic competition venues Master Plan





Arrondissement

 $(\mathbf{5})$

. • . • • • • • • • • • • • • • • .

• • • • • • • • • • • • • •

3.2 PARALYMPIC ROUTE NETUORK

The Paralympic Village is connected to all competition venues via the Paralympic Route Network (PRN) to ensure an efficient, reliable and safe route for stakeholders. All VAPPed vehicles will be able to use the PRN. Taxis will also be able to use the PRN, but not VTCs (such as Uber, Bolt etc). On road event days, journey times may increase. Please refer to <u>Section 3.3 Road</u> Events for more information. There will be no PRN in Châteauroux.


PRN will be activated between August 18th and September 11th.

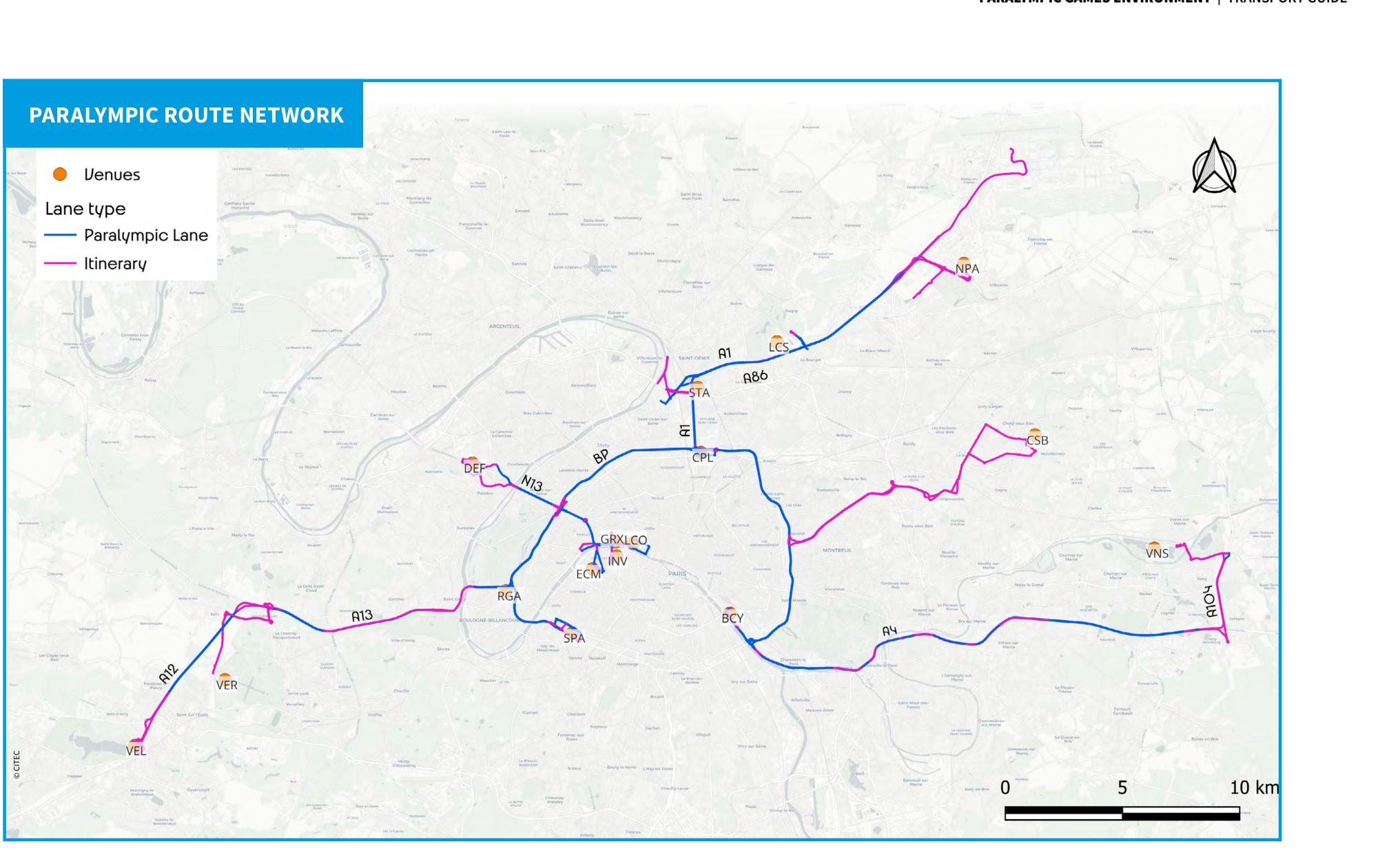
The PRN will be divided in two types of routes:

- → **Paralympic Lanes:** lanes dedicated to accredited vehicles which display an appropriate Vehicle Access and/or Parking Permit (VAPP) as well as all emergency, military, security, and other official Games vehicles.
- → **Paralympic Path:** routes that have been identified by Paris 2024 as being the best way to reach competition and non-competition venues. These lanes will not be dedicated but will be shared with the general public and signage will not be installed.

To use the ORN, NPC vehicles will, on top of the VAPP, need to be equipped with a registration sticker that will be distributed at the same time as the VAPP. The sticker needs to be displayed on the back of the vehicle. 3 registration stickers per transferable VAPP will be distributed.










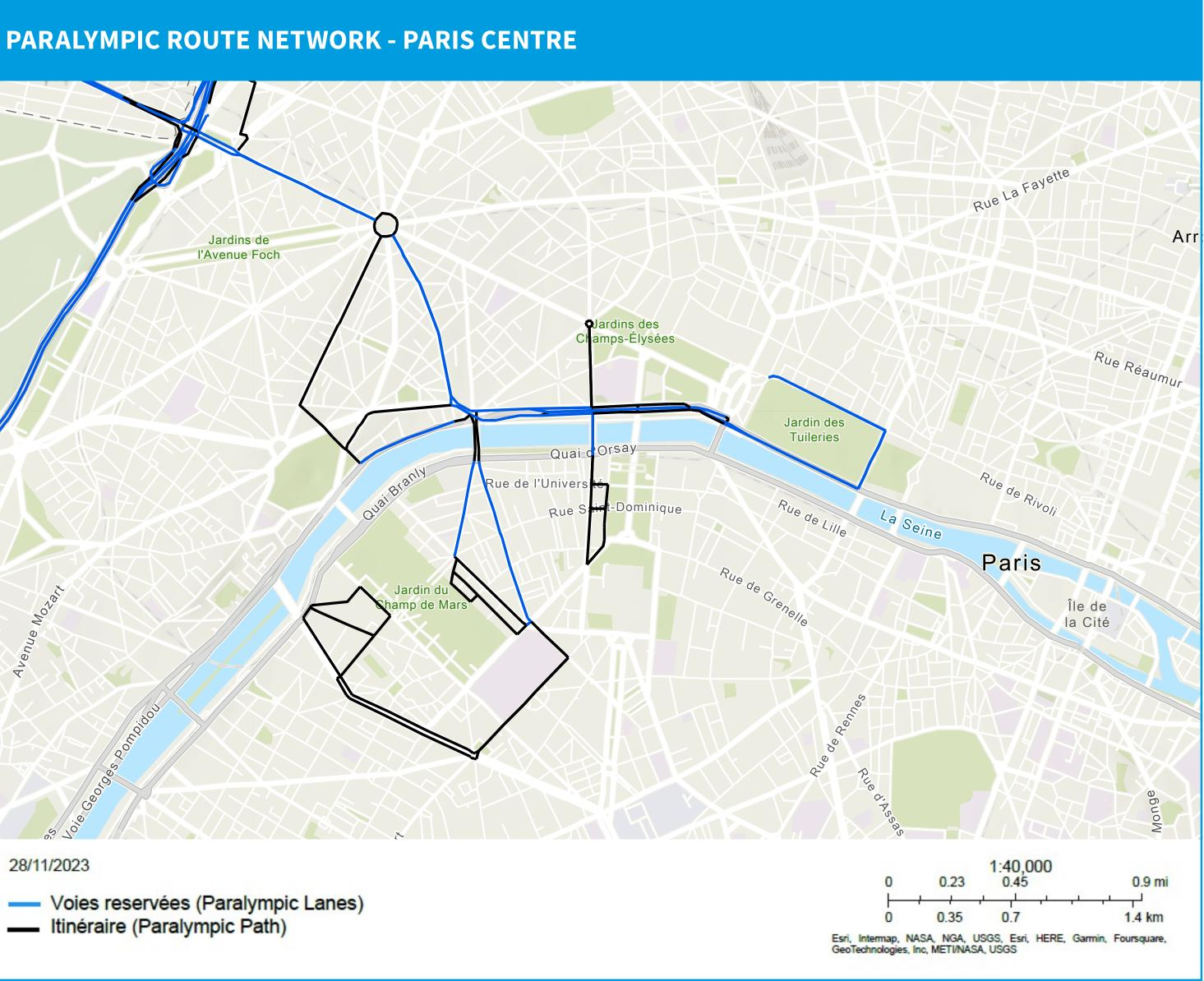
2 Ο 2 S Δ Ч Δ




Jardins de l'Avenue Foch Branly Quai 2 Avenue, Georges Po © CITEC .0 28/11/2023

Voies reservées (Paralympic Lanes)

Itinéraire (Paralympic Path)








PRN Signage

The following signage will be displayed on the PRN.







3.3 ROAD EVENTS

Competitions held on local roads will disrupt regular ve necessitating road closures for a portion of the day to f competitions.

Therefore, vehicles that would use the PRN at those loc TC buses - will be redirected to alternative routes.

		Event	When?	Where?	Road Closure timings
	TBC	Paralympic Torch relay	Still being defined	Still being defined	Still being defined
	TBC	Opening Ceremony Dress Rehearsal	Still being defined	Still being defined	Still being defined
	Wed 28 (Opening Ceremony	19:30 - 23:00*	CER 3 – La Concorde	Accredited members will be allowed to travel but, with some restrictions, Security perimeter will be put in place at 13:00.
August	Thu 29	Para Triathlon Swimming (Familiarisation)	(8:45 – 9:30: swim)	ALX	Only swim familiarisation in the Seine, no road closure needed.
TBC Wed 28	Para Triathlon Cycling (Familiarisation)	7:30 – 8:50: Bike+run (9:00 – 9:45: swim)	ALX	 Intersections/road closure: 4h before start 4h after last passage Vehicle crossing points: 1h before start – 15min after last passage 	
	Sat 31	Para Triathlon Swimming (Familiarisation)	(8:45 – 9:30: swim)	ALX	Only swim familiarization in the Seine, no road closure needed.

ehicular traffic, facilitate the	The baseline Road closures for the Road events is Closure all Road Events 3hrs before warm-up (if warm-up on course) or competition and will reopen >1hr after competition finishes.				
cations – including	The relevant days and competition timing are as follow:				

Paralympic	Games
------------	-------



J	
2	
0	
2	
S	
•	· · · · · · · · · · · · · · · · · · ·
Ř	• • • • • • • • • • • • • • •
Ч	
Δ	· · · · · · · · · · · · · · · · · · ·
	• • • • • • • • • • • • • • • • • •
	0 0 0 0 0 0 0 0 0 0 0 0 0 0
	· · · · · · · · · · · · · · · · · · ·
	• • • • • • • • • • • • • • • •
	· · · · · · · · · · · · · · · · · · ·
	• • • • • • • • • • • • • • • •
	• • • • • • • • • • • • • • •
	• •
	• • • • • • • • • • • • • • • • • •
	• • • • • • • • • • • • • • • • • •
	• •
	• • • • • • • • • • • • • • • •
	• • • • • • • • • • • • • • •
	• • • • • • • • • • • • • • • •
	• •
	· · · · · · · · · · · · · · · · · · ·
	• • • • • • • • • • • • • • • • • • •
\mathbf{O}	


		Event	
	Sun O1	Individual Para Triathlon PTS	Warr 08:
	Mon O2	Individual PTVI / PTWC Para Triathlon	Warı 08:
	Tue O3	Para Triathlon (Contingency Day)	
September	Tue O3	Para Cycling Road (Familiarisation)	09:0 14:0
	Wed O4	Para Cycling Road (Time Trial)	08:0
	Thu O5	Para Cycling Road (Road Race)	09::

When?	Where?	Road Closure timings			
m - up: 7:00		Intersections/road closure: 4h before warm-up – 4h after last passage			
:15 - 13:15	ALA	ALXwarm-up - 4h after last passageVehicle crossing points: 1h before warm - 15min after last passageALXALXALXALXALXVehicle crossing points: 1h before warm - 15min after last passageALXALXCSBCSBCSBCSBVehicle crossing points: 1h before star reopening limited during the break - 15r 			
rm-up: 7:00	ΛΙΥ	Intersections/road closure: 4h before warm-up – 4h after last passage			
:15 - 12:10		Vehicle crossing points : 1h before warm-up – 15min after last passage			
ТВС	ΛΙΥ	Intersections/road closure: 4h before warm-up – 4h after last passage			
IDC	ALA	Vehicle crossing points: 1h before warm-up – 15min after last passage			
:00 - 12:00		Intersections/road closure: 3h before start – 3h after last passage			
:00 - 17:00	CSB	Vehicle crossing points : 1h before start – reopening limited during the break – 15min after last passage			
		Intersections/road closure: 3h before start – 3h after last passage			
:00 - 18:00	CSB	Vehicle crossing points: 1h before start – reopening limited during the break – 15mir after last passage			
		Intersections/road closure: 3h before start – 3h after last passage			
:30 - 18:40	CSB	ALXIntersections/road closure: 4h before warm-up - 4h after last passageALXVehicle crossing points: 1h before warm - 15min after last passageALXIntersections/road closure: 4h before warm-up - 4h after last passageALXVehicle crossing points: 1h before warm - 15min after last passageALXVehicle crossing points: 1h before warm - 15min after last passageALXVehicle crossing points: 1h before warm - 15min after last passageALXVehicle crossing points: 1h before warm - 15min after last passageALXVehicle crossing points: 1h before start reopening limited during the break - 15m after last passageCSBVehicle crossing points: 1h before start reopening limited during the break - 15m after last passageCSBVehicle crossing points: 1h before start reopening limited during the break - 15m after last passageCSBIntersections/road closure: 3h before start reopening limited during the break - 15m after last passageCSBVehicle crossing points: 1h before start reopening limited during the break - 15m after last passage			





 \sim Ο 2 S Δ T Δ




		Event					
	Fri O6	Para Cycling Road (Road Race)	09:3				
	Sat O7	Para Cycling Road (Road Race)	09:3				
September		Para Cycling Road (Mixed Relay)	09:3				
	Sun O8	Marathon Paralympic	08:0				
		Closing Ceremony	19:3				

When?	Where?	Road Closure timings				
:30 - 16:50	CSB	Intersections/road closure: 3h before start – 3h after last passage Vehicle crossing points: 1h before start – reopening limited during the break – 15min after last passage				
		Intersections/road closure: 3h before start – 3h after last passage				
:30 - 17:00	CSB	Vehicle crossing points: 1h before start – reopening limited during the break – 15min after last passage				
		Intersections/road closure: 3h before start – 3h after last passage				
:30 - 17:00	CSB	Vehicle crossing points: 1h before start – reopening limited during the break – 15min after last passage				
		Intersections/road closure: 5h before start – 3h after last passage				
:00 - 13:00 L	LCS (Start venue) - INV (Finish venue)	Vehicle crossing points: 1h before start reopening limited during the break – 15mi after last passage				
30 - 23:00*	CER 4 – Stade de France (STA)	Accredited members will be allowed to travel but with some restrictions. Security perimeter will be put in place at 13:00.				







Paris 2024 Paralympic Competition Schedule by session - v.5 as of Q1 2024 Note: This session competition schedule is subject to change until the conclusion of Paris 2024 Paralympic Games.

The road closure timings are not in line with competition hours start/finish, but rather will start ahead of the competition and will be lifted sometime after the competition ends.

The Ministry of Transport has developed an interactive map listing the impacts on the roads and on public transport to allow you to anticipate your travels before, during and after the Paris 2024 Paralympic Games.

On roads: the security perimeters identified on this map are the perimeters of the Paris Police Prefecture as of November 29, 2023. A consultation is underway. They are likely to evolve after the consultation in February.


Data on the set-up/dismantling of the temporary sites, the flame route, the opening ceremony and the Paralympic Games will also be available on the website: <u>https://anticiperlesjeux.gouv.fr/je-minforme/carte-interactive-</u> impacts-routes-transports-paris-ile-france.

Please Refer to Paralympic Roadbook – Roadway Disruptions during events for daily maps of road closures and impacted venues.

NPC drivers will be able to see road closures on the GPS Accred. Mobile APP.



 \mathbf{O}




COMPETITION SCHEDULE | TRANSPORT GUIDE

COMPETITION SCHEDULE

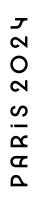


19



	28 08	29 08	30 08	31 08	O1 09	O2 09	O3 09	04 09	O5 09	O6 09	07 09	
Sport	DO	D1	D2	D3	Dч	D5	D6	D7	D8	D9	D10	D1
Ceremonies	***											*>
Blind football					0	0	0		0		K	
Boccia		0	0	0	K	K	0	0	8			
Goalball		0	0	0	0	0	0	0	X			
Para Archery		0	0	8	K	ŏ	K	8	8			
Para Athletics			K	8	K	ŏ	K	8	8	ŏ	X	ł
Para Badminton		0	0	0	K	ŏ						
Para Canoe										0	X	
Para Cycling Road								8	8	ŏ	K	
Para Cycling Track		8	K	8	K							
Para Equestrian (Dressage)							K	8		K	X	
Para Judo									8	K	X	
Para Powerlifting								8	8	K	X	
Para Rowing			0	0	K							
Para Swimming		8	K	8	K	ŏ	K	8	8	ŏ	X	
Para Table Tennis		0	K	8	K	0	8	8	8	K	X	
Para Taekwondo		8	K	8								
Para Triathlon					K	K						
Shooting Para Sport			K	8	K	K	8	8	8			
Sitting Volleyball		0	0	0	0	0	0	0	0	ŏ	X	
Wheelchair Basketball		0	0	0	0	0	0	0	0	0	X	
Wheelchair Fencing							8	8	8	X	K	
Wheelchair Rugby		0	0	0	0	8						
Wheelchair Tennis			0	0	0	0	0	K	K	K	K	







PICTOGRAMS | TRANSPORT GUIDE








SPORT PICTOGRAMS

These pictograms are icons that represent each sport and discipline of the Paralympic Games. These icons will be used on signage, tickets and venues to help you find your way during the games.



Paris 2024









PRRAMBIC VENUE A CERONITS

- 6.1 Official competition venues \rightarrow
- 6.2 Official training venues \rightarrow
- 6.3 Official non-competition venues \rightarrow
- 6.4 Other non-competition venues \rightarrow



23


•	•	•	•	•	•	•	•	•	•	•	•		•	•	•		•		•		•		•	•	•		•	•	•
•		•		•								•				•		•		•		•				•		•	
•	•	•	•	•	•	•	•	•	•	•		•			•				•		•				•	•	•	•	•
•	•	•	•	•	•	•	•	•	•	•		•	•	•	•	•	•	•		•		•	•	•	•	•	•	•	
	•		•		•		•		•		•								•		•								•
•	•	•	•	•	•	•	•	•	•	•		•	•	•			•		•		•			•	•	•	•	•	•
•	•	•	•	•	•		•	•	•		•	•	•		•				•		•		•	•	•	•	•		•
•	•	•	•		•		•																					•	
•		•		•		•		•		•		•		•		•		•		•		•		•		•		•	
•	•	•	•	•	•	•	•	•		•				•		•	•							•		•		•	
•	•	•	•	•	•	•	•	•				•		•					•					•		•		•	
•	•	•	•		•		•		•				•		•		•		•		•		•		•		•	•	•
	•		•		•		•		•		•		•		•		•		•		•		•		•		•		•
•	•		•		•		•		•		•		٠		•		٠		•		•		•		•		•	•	•
•	•	•	•	•	•	•	•	•							•						•			•		•		•	
•		•	•	•															•									•	
•	•		•		•		•												•									•	
•		•		•		•		•		•		•		•		•		•		•		•		•		•		•	
•		•		•		•																						•	
•	•	•	•	•	•	•	•			•					•				•		•		•	•			•	•	•
•		•	•		•	•	•								•				•									•	
	•		•		•		•		•		٠		٠		٠		٠		•		•		•		•		•		•
	•		•		•		•		•		•				•		•		•		•		•		•		•		•
•		•	•		•						•		•		•		•				•							•	
•	•	•	•	•	•	•	•		•	•					•				•		•		•	•	•	•	•	•	•
•	•	•	•	•	•	•	•	•	•		•		•		•		•		•		•		•	•	•	•	•	•	•
•	•	•	•	•		•		•	•	•		•	•	•		•	•	•			•	•	•	•	•	•	•	•	
•		•				•		•						•		•								•					
•		•		•		•		•		•	•	•	•	•	•	•		•		•	•	•		•		•		•	•
•		•		•		•		•		•		•		•		•		•		•		•		•		•		•	•
•	•	•	•	•	•	•	•	•		•		•		•	•	•	•	•	•	•	•	•	•	•	•	•	•	•	•
	•		•		•		•		•				•		•				•				•		•		•		

6.1 OFFICIAL COMPETITION VENUES

Competition Venue	Code	Sport		Competition Venue	Code	Sport	
Pont Alexandre III	ALX		Para Triathlon	Eiffel Tower Stadium	EIF		Blind Football
Bercy Arena	BCY		Wheelchair Basketball	Grand Palais	GRP		Wheelchair Fencing
Clichy-sous-Bois	Clichy-sous-Bois CSB		Para Cycling Road	Granu Palais	GRP		Para Taekwondo
Champ de Mars Arena	CDM		Wheelchair Rugby	Invalides	INV		Para Archery
Champ de Mars Arena	CDM		Para Judo	Invalues			Para Marathon (finish)
Porte de La Chapelle			Para Badminton	La Courneuve	LCS		Para Marathon (start)
Arena	CPL		Para Powerlifting	North Paris Arena	NPA		Siting Volleyball
Châteauroux Shooting Centre	СТХ		Shooting Para Sport	Roland-Garros Stadium	RGA	B. C.	Wheelchair Tennis
Paris La Défense Arena	DEF		Para Swimming	South Paris Arena 1	SP1		Boccia



7 \sim Ο 2 S Δ Ч Δ



Competition Venue	Code	Sport	
South Paris Arena 4	SP4		I
South Paris Arena 6	SP6		
Stade de France	STA		
Saint-Quentin-en- Yvelines Velodrome	VE1		F
Château de Versailles	VER		Para
Vaires-sur-Marne Nautical Stadium –	VN1		
Flatwater	VINT		

Para Table Tennis
Goalball
Para Athletics
Para Cycling track
a Equestrian Dressage
Para Rowing
Para Canoe




	•	•		•		•		•		•		•		•		•		•		•		•		•	
	•	•	•	•	•	•	•	•	•	•	•	•	•	•	•	•	•	•	•	•	•	•	•	•	•
• •	•		•	•	•	•	•	•	•		•	•	•	•	•	•	•	•	•		•		•	•	•
• •	•		•		•		•		•	Ĭ	•		•		•	Ĭ	•		•		•		•		•
	•	•	•	•	•	•	•	•	•	•	•	•	•	•	•	•	•	•	•	•	•	•	•	•	•
• •		•	•	•	•	•		•	•	•	•	•	•	•	•	•		•		•		•	•	•	•
•		•		•		•	Ĭ	•		•		•	Ĩ	•		•		•		•		•		•	
• •	•	•	•	•	•	•	•	•	•	•	•	•	•	•	•	•	•	•	•	•	•	•	•	•	•
• •	•	•	•	•	•	•	•	•	•	•	•	•	•	•	•	•	•	•	•		•		•	•	•
• •	•		•		•	Ĭ	•		•		•	Ĭ	•		•		•		•		•		•	Ĭ	•
• •	•	•	•	•	•	•	•	•	•	•	•	•	•	•	•	•	•	•	•	•	•	•	•	•	•
		•		•		•		•		•		•		•		•		•		•		•		•	
	•	•	•	•	•	•	•	•	•	•	•	•	•	•	•	•	•	•	•	•	•	•	•	•	•
	•	•	•	•	•	•	•	•	•	•	•	•	•	•	•	•	•	•	•	•	•	•	•	•	•
	•	•	•	•	•	•	•	•	•	•	•	•	•	•	•	•	•	•	•	•	•		•	•	•
• •	•		•	Ĭ	•	Ĭ	•		•		•	Ĭ	•		•	Ĭ	•	Ĭ	•	Ĭ	•		•		•
		•	•	•	•	•	•	•	•	•	•	•	•	•	•	•	•	•	•	•	•	•	•	•	•
		•	•	•	•	•	•	•	•	•	•	•	•	•	•	•	•	•	•	•	•	•	•	•	•
		•		•		•		•	Ĭ	•		•		•		•		•		•		•	Ĭ	•	Ĭ
	•	•	•	•	•	•	•	•	•	•	•	•	•	•	•	•	•	•	•	•	•	•	•	•	•
•		•	•	•	•	•	•	•	•	•	•	•	•	•	•	•	•	•	•	•	•	•	•	•	•
•	•		•		•		•		•		•		•		•		•		•		•		•		•
	•	•	•	•	•	•	•	•	•	•	•	•	•	•	•	•	•	•	•	•	•	•	•	•	•
		•	•	•	•	•	•	•	•	•	•	•	•	•	•	•	•	•	•	•	•	•	•	•	•
•		•		•		•		•		•		•		•		•		•		•		•		•	
			•	•	•	•	•	•		•	•	•	•	•	•	•	•	•	•	•	•	•	•	•	•
	•	•	•	•	•	•	•	•	•	•	•	•	•	•	•	•	•	•	•	•	•	•	•		•
	•		•		•		•		•		•		•		•		•		•		•		•		•
	•		•	•	•		•		•		•		•		•		•		•		•		•		•
		•	•	•		•	•	•	•	•	•	•	•	•		•		•	•	•	•	•	•	•	
•		•		•		•		•		•				•		•		•		•		•		•	
		•		•		•		•				•		•		•		•		•		•		•	
	•		•	•	•	•	•	•	•	•	•		•	•	•	•	•	•	•	•	•	•	•	•	•
•							•		•										•		•		•		•
				•																					

6.2 OFFICIAL TRAINING VENUES


Venue	Code	Sport		Venue	Code	Sport	
			Para Athletics	Châteauroux Shooting Centre	СТХ		Shooting Para Sport
Auguste Delaune Sport Park	ADE*		Para Judo	Paris La Défense Arena	DEF		Para Swimming
			Para Triathlon (Running)	Eiffel Tower Stadium	EIF		Blind Football
Aimée Lallement Gymnasium	ALA		Sitting Volleyball	Ile de Vannes Sports Complexe	IDV*		Para Athletics
Aquatica Contro	A.O.C		Para Swimming	Invalides	INV		Para Archery
Aquatics Centre	AQC		Para Triathlon (Swimming)	Nord Paris Arena	NPA		Sitting Volleyball
Champ-de-Mars Arena	CDM		Wheelchair Rugby				
Porte de La Chapelle Arena	CPL		Para Badminton				



 \sim Ο 2 S Δ T Δ



Venue	Code	Sport		Venue	Code	Sport	
			Para Triathlon (cycling)	Paralympic Village Studio 3	ST3		Taekwondo
Vincennes Cycling Ring	PDV*		Para Athletics (Marathon)	Paralympic Village Studio 4	ST4		Para Powerlifting
			Para Cycling Road	Paralympic Village Studio 5	ST5		Wheelchair Basketball
Rolland-Garros Stadium – P.Chatrier & Outside Courts, S.Mathieu	RGA	83 CB	Wheelchair Tennis	Paralympic Village Studio 7	ST7		Wheelchair Fencing
South Paris Arena 1	SP1		Boccia	Paralympic Village Studio 9	ST9		Wheelchair Basketball
South Paris Arena 4	SP4	***	Para Table Tennis	Saint Quentin en Yvelines Velodrome	VE1		Para Cycling Track
Paralympic Village Studio 1	ST1		Goalball	Château de Versailles	VER		Para Equestrian
Paralympic Village Studio 2	ST2		Goalball	Vaires-sur-Marne	VAIC		Para Canoe
				Nautical Stadium	VNS		Para Rowing





•	•		•		•	Ĭ	•		•	Ĭ	•		•		•		•						•		•		•	
	•	•	•	•	•	•	•	•	•	•	•	•	•		•		•		•	•	•	•	•	•	•	•	•	•
•	•	•	•	•	•	•	•	•	•	•	•	•	•	•		•	•	•	•	•	•	•	•	•	•	•	•	•
•		•		•		•		•		•		•		•		•		•		•		•		•		•		•
•	•	•	•	•	•	•	•	•	•	•	•	•	•	•	•	•	•	•	•	•	•	•	•	•	•	•	•	•
•	•	•	•	•	•	•	•	•	•	•	•	•	•	•	•	•	•	•	•	•	•	•	•	•	•	•	•	•
•	•	•	•	•	•	•	•	•	•	•	•		•		•		•		•	•	•	•	•	•	•	•	•	•
•	•	Ĭ	•		•	Ĭ	•	Ĭ	•	Ĭ	•	Ĭ	•				•		•	Ĭ	•		•	Ĭ	•	Ĭ	•	Ĭ
•	•	•	•	•	•	•	•	•	•	•	•	•	•	•		•	•	•	•	•	•	•	•	•	•	•	•	•
•	•	•	•	•	•	•	•	•	•	•	•	•	•	•	•	•	•	•	•	•	•	•	•	•	•	•	•	•
•		•		•		•		•		•		•		•		•		•		•		•		•		•		•
•	•	•	•	•	•	•	•	•	•	•	•	•	•	•	•	•	•	•	•	•	•	•	•	•	•	•	•	•
•	•	•	•	•	•	•	•	•	•	•	•	•	•	•		•	•	•	•	•	•	•	•	•	•	•	•	•
•	•	•	•	•	•	•	•	•	•	•	•	•	•	•	•	•	•	•	•	•	•	•	•	•	•	•	•	•
•	•	•	•	•	•	•	•	•	•	•	•	•	•	•		•	•	•	•	•	•	•	•	•	•	•	•	•
•	•		•		•		•		•		•		•		•				•		•		•		•		•	
•	•	•	•	•	•	•	•	•	•	•	•	•	•		•	•	•	•	•	•	•	•	•	•	•	•	•	•
•	•	•	•	•	•	•	•	•	•	•	•		•	•		•		•		•		•	•	•	•	•	•	•
•	•	•	•	•	•	•	•	•	•	•	•	•	•	•			•		•	•		•	•	•	•	•	•	•
•		•		•		•		•		•		•		•		•		•		•		•		•		•		•
•	•	•	•	•	•	•	•	•	•	•	•	•	•	•		•		•		•	•	•	•	•	•	•		•
•	•	•	•	•	•	•	•	•	•	•	•	•	•	•	•	•	•	•	•	•	•	•	•	•	•	•	•	•
•	•	•	•	•	•		•		•		•	•	•		•		•	•	•	•	•	•	•	•	•	•	•	•
•	•		•		•		•		•		•		•		•		•		•		•		•		•		•	
•	•		•	•	•	•	•	•	•		•	•	•		•	•	•	•	•	•	•	•	•	•	•	•	•	•
•	•	•	•	•	•	•	•	•	•	•	•	•	•	•	•	•	•	•	•	•	•	•	•	•	•	•	•	•
•	•	•	•	•	•	•	•	•	•	•	•	•	•	•	•	•	•	•	•	•	•	•	•	•	•	•	•	•
•		•								•		•		•		•								•		•		•
•	•	•		•		•		•	•	•	•	•	•	•	•		•	•				•		•		•		•
•	•	•	•	•	•	•	•	•	•	•	•	•	•	•		•	•	•	•	•		•		•		•	•	•
•	•	•	•	•	•	•	•	•	•	•	•	•		•		•		•	•	•	•	•	•	•	•	•	•	•
•	•		•		•		•		•		•		•		•		•		•		•		•		•		•	
	•		•		•		•				•		•	•									•		•		•	


6.3 OFFICIAL NON-COMPETITION VENUES

Code	Non-competition venues and facilities	Location	Paralympic functions	Code	Non-competition venues and facilities	Location	Paralympic functions
PLV	Paralympic Village	Saint-Denis	Paralympic Village	CDG	Roissy Charles de	Roissy-en-France	AND Primary Port
PVC	Paralympic Village Châteauroux	Châteauroux	Shooting Para Sport Village	ORY	Gaulle Airport Orly Airport	Orly	of Entry (PPOE) AND Primary Port
IBC	International Broadcast Centre	Le Bourget	Broadcast services and facilities		Paris Gare du Nord		of Entry (PPOE) AND Secondary Port
МРС	Main Press Centre	Aquatics Centre,	Press services and	XPG	Station	Paris	of Entry (SPOE)
		Saint Denis	facility Paralympic Family	PLY	Paris Gare de Lyon Station	Paris	AND Secondary Port of Entry (SPOE)
PFH	Paralympic Family Hotel – Le Hyatt Regency Etoile	Paris	accommodation, IPC offices, meeting	PES	Paris Gare de l'Est Station	Paris	AND Service Point
			and events Media	GPA	Paris Austerlitz Station	Paris	AND Service Point
MVL	Media Village	Le Bourget	accommodation facility	XDT	Charles de Gaulles Train Station	Roissy-en-France	AND service point
GRA	Huttopia Resort	Versailles	Grooms' village	GBE	Paris Bercy Station	Paris	AND Service Point
ТВС	Ibis Budget Versailles Château	Versailles	Veterinarian Accommodation	LBG	Le Bourget Airport	Le Bourget	AND Service Point
PHQ	Pulse	Saint-Denis	Paris 2024 OCOG	TNF	Toussus le Noble Airport	Toussus le Noble	AND Service point
	La Concorde &	_ ·	headquarters Celebration site		Corneilles Pontoise Airport	Corneilles-en-Vexin	AND Service Point
CER3	Champs Élysées	Paris	for the Opening Ceremony	GHC	Châteauroux Station	Châteauroux	AND Service Point
CER4	Stade de France	Saint – Denis	Celebration site for the Closing	UAC	Uniform and Accreditation center	Paris	Uniform and Accreditation center
			Ceremony				





2 Ο 2 S Δ T Δ



• • • • • • • • • • • • • •

6.4 OTHER NON-COMPETITION VENUES

Venue	Description	Location	Olympic functions
Embassies	All diplomatic consular and cultural missions in Paris	Paris	Dignitaries' duty
Hôtel Napoléon	Accommodation for Dignitaries during the games	Paris	Dignitaries' accommodations for the games
Hôtel Barriere Fouquet's	Accommodation for Dignitaries during the games	Paris	Dignitaries' accommodations for the games
Hôtel Château Frontenac	Accommodation for Dignitaries during the games		Dignitaries' accommodations for the games
NPC Houses*	National houses	Paris	Welcoming the Paralympic Family, athletes, and spectators on invitation/ with tickets
Partners Houses	Partners houses	TBC	Welcoming partners, Paralympic Family, guests
PF other accommodation	Paralympic Family other official accommodations (Partners Hotels, Observers Hotels)	TBC	PF other accommodations for the games
IF accommodation	IF accommodation and hotels	TBC	IF accommodation for the games - various hotels
TOP AAA hotels	TOP accommodation and hotels	TBC	TOP accommodation for the games
GHU AP-HP Centre - Université Paris Cité	Georges-Pompidou Hospital	Paris	Official hospital identified for PF



	•	•			•	•		•	•		•		•	•		•		•		•		•		•
-	•	•	•	•	•	•	•	•	•		•	•	•	•	•	•	•	•	•	•	•	•	•	•
2 7	•		•	•	•	•	•	•	•	•	•	•	•	•	•	•	•	•	•	•	•	•	•	•
Õ	•			•			•			•		•	•		•		•		•		•		•	
5	•			•	•	•	•	•	•	•		•	•		•		•		•		•		•	
	•	•		•	•	•	•	•	•	•	•	•	•	•	•	•	•	•	•	•	•	•	•	•
i S	•	•			•	•		•	•		•	•	•	•		•	•	•		•		•	•	•
C	•	•			•			•	•		•		•	•		•		•		•		•		•
L L	•	•	•	•	•	•	•	•	•		•	•	•	•	•	•	•	•	•	•	•	•	•	•
Δ	•			•	•	•	•	•	•	•	•	•	•	•	•	•	•	•	•	•	•	•	•	•
	•		•	•			•			•		•	•		•		•		•		•		•	
	•			•	Ĭ		•	Ĭ	•	•		•	•		•		•		•		•		•	
	•	•		•	•	•	•	•	•	•	•	•	•	•	•	•	•	•	•	•	•	•	•	•
	•	•		•	•	•	•	•	•	•	•	•	•	•	•	•	•	•	•	•	•	•	•	•
	•	•		•	•	•	•	•	•		•		•	•	•	•	•	•	•	•	•	•		•
	•	•	•		•	•		•	•		•		•	•	Ĩ	•		•		•		•		•
	•	•	•	•	•	•	•	•	•		•	•	•	•	•	•	•	•	•	•	•	•	•	•
	•	•	•	•	•	•	•	•	•	•	•	•	•	•	•	•	•	•	•	•	•	•	•	
	•			•			•			•		•	•		•		•		•		•		•	
	•			•	•		•	•	•	•	•	•	•		•	•	•		•	•	•	•	•	
	•	•	•	•	•	•	•	•	•	•	•	•	•	•	•	•	•	•	•	•	•	•	•	•
	•	•	•	•	•	•	•	•	•	•	•	•	•	•	•	•	•	•	•	•	•	•	•	•
	•	•	•		•	•		•	•		•		•	•		•		•		•		•		•
	•	•	•		•	•	•	•	•		•	•	•	•	•	•	•	•	•	•	•	•	•	•
	•	•	•	•	•	•	•	•	•		•	•	•	•	•	•	•	•	•	•	•	•	•	•
	•	•	•	•	•	•	•	•	•	•	•	•	•	•	•	•	•	•	•	•	•	•	•	•
				•			•			•		•	•		•		•		•		•		•	
		•			•	•			•		×		•			•	•			•	•			•
	•		•																					
	•																							
	•	•	•		•	•		•	•		•		•	•		•				•		•		•
	•																							
	•																							
	•																							
	•																							
	•																							
	• • •																							
	• • • •																							
	• • • • •																							
	• • • • • •																							

Venue	Description	Location	Olympic functions
GHU AP-HP Nord - Université Paris Cité	Bichat Hospital	Paris	Official hospital identified for NPC
GHU AP-HP Paris - Seine-Saint-Denis	Avicenne Hospital	Bobigny	Official hospital identified for Media
Centre Hospitalier de Châteauroux	Centre Hospitalier de Châteauroux	Châteauroux	Official hospital identified for Châteauroux
Governmental building for DDP (Domestic Dignitaries) & IDP (International Dignitaries)	Governmental buildings (Elysée, Matignon, Ministery of Sport, Ministery of Foreign Affairs)	Paris and Saint-Denis	Dignitaries' duty









7.1 In greater Paris area \rightarrow 7.2 Card distributing locations \rightarrow 7.3 Loss and damage \rightarrow




PUBLIC TRANSPORT | TRANSPORT GUIDE

PUBLIC TRANSPORT







All accredited stakeholders will be entitled to freeof-charge access to public transport (TP) services within the Greater Paris area from 18th August to 11th September 2024. They will also get free public transport in Châteauroux which is free for everyone at all times.

7.1 IN GREATER PARIS AREA

A physical Transport card (Navigo Easy card) will be provided during the accreditation validation process for each Games stakeholder with TP privileges. There is no limit on the number of trips the stakeholder can take.




Athletes (Aa and Ab) will be provided with a digital transport card available directly on the Samsung phone that they will be receiving at Paralympic Village. In case of dysfunctional digital pass or physical pass, or any difficulties to use it, they can reach any transport desk for assistance. We will see if a physical pass is needed but we have to confirm by testing the digital one.

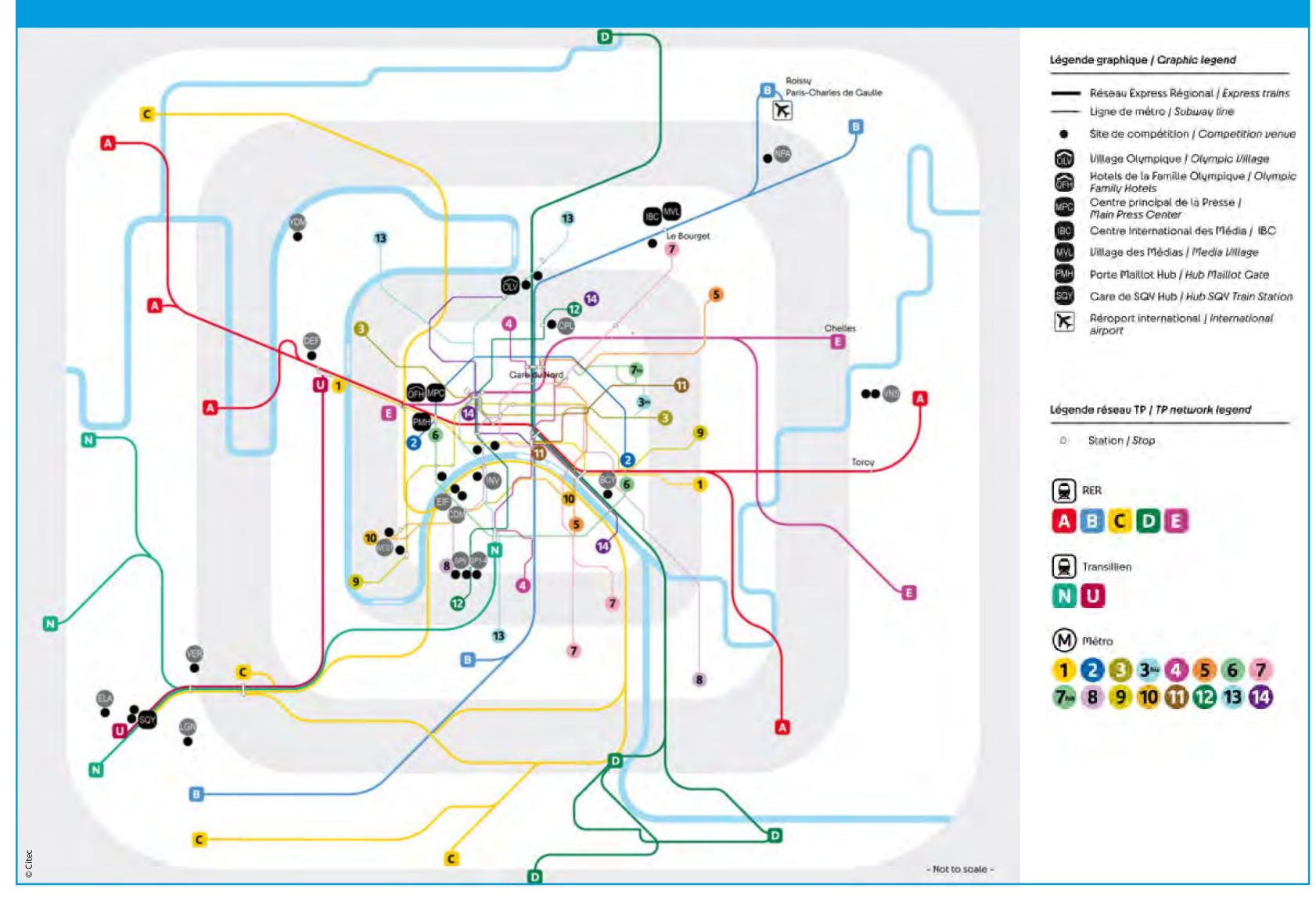
At the end of the stay, stakeholders must leave the pass in a dedicated collection box at Transport Desks and Port of Entries. Stakeholders with transferable accreditation must make sure to give it back to assure next person can receive theirs.




2 Ο 2 S Δ Ъ Δ



TP NETWORK







Public Transport Activation in Greater Paris Area :

- → **Metro:** 5:30 a.m. 1:15 p.m.. (2:15 a.m. on Friday and Saturday nights, and on the eve of bank holidays)
- → **RER:** 4:30 a.m. 1:15 a.m.
- → Bus (346 lines): Paris: 5:45 a.m. to 00:45 a.m. / Suburbs: 5 a.m. to 1 a.m.; times vary widely between lines (service starts up between 5:15 a.m. and 6:30 a.m. and ends between 00:30 a.m. and 1:15 a.m.)
- → Noctilien night bus (32 lines): From 11:45 p.m. To 6 a.m.; times vary widely between lines (service starts up between 11:28 p.m. and 00:40 a.m. and ends between 5:15 a.m. and 6:24 a.m.)
- → **Tramway** (8 lines): times vary widely between lines (service starts up between 4:38 a.m. and 5:10 a.m. and ends between 00:37 a.m. and 1:24 a.m.)

Stakeholders can plan journey using the Ile-de-France Mobilités Application or website : <u>https://</u> www.iledefrance-mobilites.fr/en.

The Paris 2024 Transport Application: Paris 2024 Transport Accred that will be made available in June for accredited will also help planning public transport journeys, reflecting real time information.

Closed public transport stops in Greater Paris Area

Up to date information on closed stops can be found on <u>https://anticiperlesjeux.gouv.fr/je-</u> minforme/carte-interactive-impacts-<u>deplacements-ile-france</u>. By selecting a station and a specific day or time, stakeholder can view status of the station.

Paris 2024 Transport Accred Application and Ile de France Mobilité Application will take these closures into consideration when suggesting best routes.

Accessibility of Public transport in Paris

Efforts have been made to improve accessibility on RER, buses and trams, including low floors for easy boarding and spaces for wheelchair users.

- → Metro: Entire M14 is effectively accessible for passengers in wheelchairs, additional to the latest accessible stations that have opened across the network.
- → RER: +500 elevators* across all stations. For passengers in wheelchairs, trains can be accessed from the platforms using a mobile ramp that is set up by station staff.

- \rightarrow Bus: All Paris bus lines are accessible. Bus stops have been adapted to be wheelchair friendly, with raised sidewalks and boarding areas that have been cleared of obstacles.
- → On average, 90% of bus stops allow for passengers in wheelchairs to board or disembark using the bus platform lifts.
- → Tramway: The platforms of all the tramway stations are accessible for persons in wheelchairs. All trams use low-floor vehicles that are level with the platforms.

For detailed information on accessible access, entrances, exits and addresses and other practical information of each station please refer to this website.

Please find accessible Ile de France mobility network map here: <u>https://eu.ftp.opendatasoft.</u> com/stif/PlansRegion/Plans/Paris_PMR.pdf.

Please find the wheelchair accessible Ile de France mobility network plan here: <u>https://eu.ftp.</u> opendatasoft.com/stif/PlansRegion/Plans/UFR.pdf.

NPCs can find accessible Public Transport Route on this website : <u>https://statics.teams.cdn.office.net/</u> evergreen-assets/safelinks/1/atp-safelinks.html.



w

 (\mathbf{C})

. • • • • • • • • • • • • $\bullet \bullet \bullet \bullet \bullet \bullet \bullet \bullet \bullet \bullet \bullet$ • • • • • • • • • • • •

.

7.2 CARD DISTRIBUTING LOCATIONS

TP access card for Paralympic games is precharged on an Easy Card, distributed by Accreditation at the same time as accreditation validation.

For all entitled accredited people, an Easy card can be collected at their arrival in Ile-de-France at Official Principal Ports of Entry, when validating their Pre-Valid Card (PVC), or in any other Paris 2024 accreditation centres (see list below).

Accredited people can collect their TP Easy card at the same time as their accreditation validation in the following location:

- → Uniform and accreditation centre (UAC) from mid-May 2024
- → Paralympic Village for NPC members from 18th August 2024
- → PFH (Hotel Hyatt) for Paralympic Family members from 18th august
- → From PPEOE (Charles de Gaulle and Orly) for NPCs and Paralympic Family if validation of PVC from 18th August 2024.

- → Stakeholders arriving at Gare du Nord, Gare de Lyon, Gare de l'Est, Gare Montparnasse and Gare d'Austerlitz will receive a one way ticket at AND welcome desk, available in Paris for 1h30, that will enable them to reach an accreditation center or a transport desk.
- → For accreditation validation at VAHO, stakeholder will receive a coupon that they will be able to exchange against a TP card at Paris 2024 Transport Desk. Stakeholders that do not have access to PLV NPC Services Center Transport Desk must collect TP Card at PFH.

If arrival is to a Secondary Port of Entry or a train station, one way ticket will be available to reach the Uniform and Accreditation Centre to validate PVC and receive the physical card.

For accreditation validations directly in Châteauroux before arrival in Ile-de-France, accredited people can collect the Easy card at any Paris 2024 Transport Information desk in Paris (PFH Transport Desk for Stakeholders that do not have access to NPC Services Center Transport Desk). Transport desk team members will be checking accreditation number, its place and date of validation and will also check on the ADS that the stakeholder arrived first in Châteauroux.

7.3 LOSS AND DAMAGE

In case of damaged, lost or stolen* card, the Navigo Easy card won't be replaced.


In case of the physical card failure:

At a public transport station, accredited user may go to a RATP (public transport) desk where an agent will hand out a temporary day-coupon for free with a named receipt in exchange of the defective Navigo Easy card. To obtain a new card, the accredited user must go to the Transport Information desk with the given receipt, in exchange of a new event Navigo Easy card.

Beyond public transport stations, the accredited user should keep the defective card to hand it in directly at a Paris 2024 Transport desk in exchange of a new event travel card.

*In case of stolen cards, clients may receive a replacement Navigo Easy card by presenting a police declaration at the Transport Information desk.







TRANSPORT CONNECT | TRANSPORT GUIDE


TRANSPORT CONECT

8.1 TC service details \rightarrow

8.2 Transport Connect in Châteauroux ->







Transport Connect is a new system being implemented for the Paris 2024 Paralympic Games. TC lines have been created to complete the existing public transport offer and most of NPC delegation members will benefit from this service.

The TC system is a shuttle and bus service with regular lines operating from transport hubs and public transport stations to venues. NPC delegation members may use TC if entitled to it. Notice that the service is not dedicated to NPCs and other accredited stakeholders will use it, such as Media, Marketing Partners, IPC members, IF members.

Regular service will operate between August 18th and September 11th.

TC Service at PLV

From August 21st to September 10th, 2024

PMH TC Night loop

From August 29th to September 9th, 2024

TC Competition Routes

From Day +1 of lockdown start date to last day of lockdown of each venue / H-4 to H+4 of Competition sessions

Peak frequency: 10 to 30 minutes


- Off-Peak frequency: 30 to 60 minutes
- Wi-Fi will be provided on the following TC lines:
- → IBC to Vaires-sur-Marne
- → Porte Maillot Hub to Saint-Quentin en Yvelines
- → Porte Maillot Hub to Vaires-sur-Marne
- TC system is accessible to wheelchair users, with 1 wheelchair capacity per vehicle.
- There will be air conditioning or ventilation in TC buses (depending on bus model)
- NPCs will be receiving TC Upgrades during FDRM, following : 1/15 number of NPC Daily Wheelchair Users in Paris (rounded up) in the limit of 5 TC Upgrades per delegation.











8.1 TRANSPORT CONNECT IN GREATER PARIS AREA

There will be four TC Hubs in Greater Paris Area.

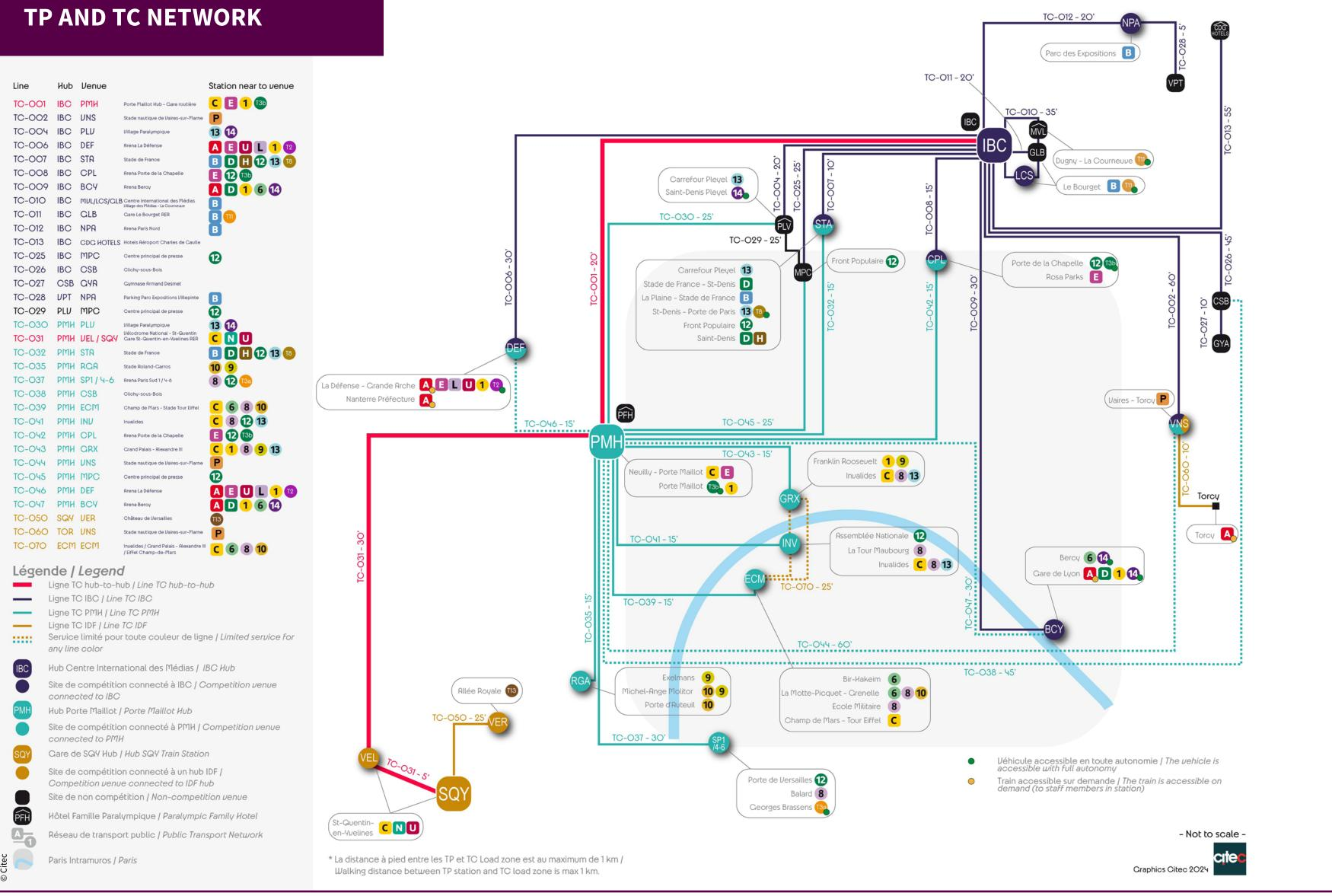
Code	Transport Hub	Location	Transport functions		
IBC	International Broadcast Centre	Le Bourget	Transport Hub		
РМН	Porte Maillot Hub	Paris	Transport Hub		
SQY	Saint-Quentin-en-Yvelines hub	Saint-Quentin-en-Yvelines	Transport Hub		
TOR	Torcy	Seine-et-Marne	Transport hub		



M


 \mathbf{O}

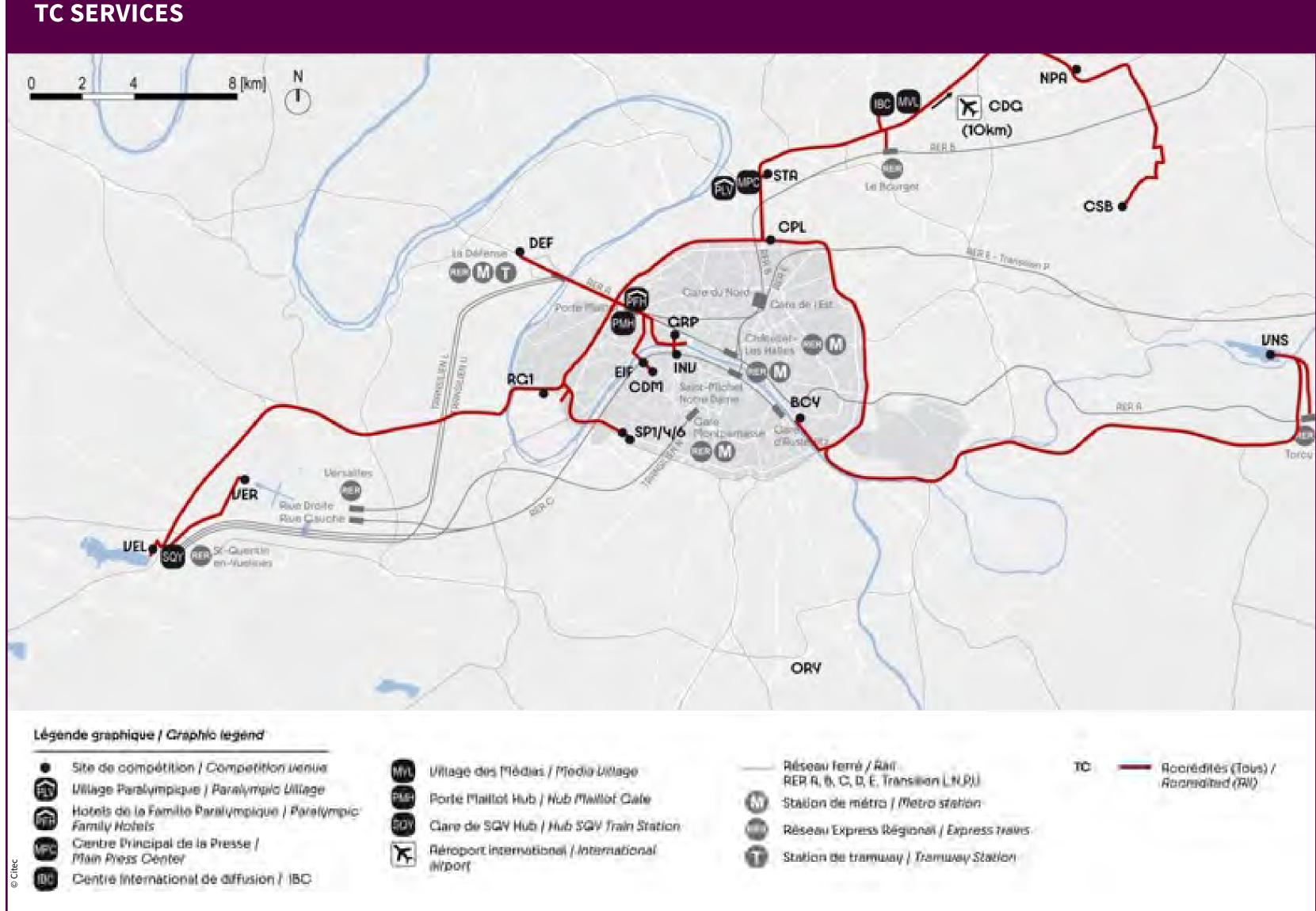
• • • • • • • • • • • • • • •
• • • • • • • • • • • • • • • • • • •
• • • • • • • • • • • • • • •
• • • • • • • • • • • • • • • • • • •
• • • • • • • • • • • • • • • • • • •
• • • • • • • • • • • • • •
· · · · · · · · · · · · · · · · ·
· · · · · · · · · · · · · · · · · · ·
• • • • • • • • • • • • • • • • • • •
• • • • • • • • • • • • • •





7 2 Ο 2 S Δ Ъ Δ










TC Lines from IBC Transport Mall

The IBC Transport Mall is located next to the International Broadcast Centre, it can be reached by public transport from RER B Le Bourget Station, a TC line (TC-010) will connect this station to the hub.


Line Number	Bus Type	Origin	Destination	Stops	First Day Activation	Last Day Activation	Travel Time	First Start From Hub	Last departure from Venue	Frequency (competition days) min
TC-001	Bus	IBC	PMH	Direct line	18/08/2024	11/09/2024	20 min	24/24	24/24	20, 60'
TC-002	Coach	IBC	VNS	Direct line	21/08/2024	09/09/2024	60 min	H-4	H+4	30'
TC-004	Bus	IBC	PLV	Direct line	21/08/2024	10/09/2024	20 min	08:30	21:30	30'
TC-006	Bus	IBC	DEF	Direct line	23/08/2024	08/09/2024	30 min	H-4	H+4	30'
TC-007	Bus	IBC	STA	Direct line	20/08/2024	09/09/2024	10 min	H-4	H+4	20'
TC-008	Bus	IBC	CPL	Direct line	21/08/2024	09/09/2024	15 min	H-4	H+4	30'
TC-009	Bus	IBC	BCY	Direct line	25/08/2024	08/09/2024	30 min	H-4	H+4	30'
TC-010	Bus	IBC	IBC Loop	MVL / LCS / GLB (RER B)	18/08/2024	11/09/2024	35 min	24/24	24/24	20, 30'
TC-011	Bus	IBC	GLB (RER B)	Direct line	18/08/2024	11/09/2024	20 min	06:30 21 :00	08 :30 00:00	30'
TC-012	Bus	IBC	NPA	Direct line	27/08/2024	08/09/2024	20 min	H-4	H+4	30'
TC-013	Bus	IBC	CDG Loop	3 LZ in CDG area	18/08/2024	11/09/2024	45 min	24/24	24/24	60'
TC-025	Bus	IBC	MPC	Direct line	22/08/2024	10/09/2024	25 min	08:00	20:00	30'
TC-026	Bus	IBC	CSB	Direct line	02/09/2024	08/09/2024	40 min	H-4	H+4	30'

Timings are subject to change. Please refer to Paris 2024 Transport Accred **App** for timings and up-to-date information.






 \sim Ο 2 S Δ Ч Δ




TC Lines from Porte Maillot Hub

Line Number	Bus Type	Origin	Destination	Stops	First Day Activation	Last Day Activation	Travel Time	First Start from Hub	Last departure from Venue	Frequency (competition days) min
TC-030	Bus	PMH	PLV	Direct Line	21/08/2024	10/09/2024	25 min	08:30	22:25	20'
TC-031	Coach	PMH	SQY	VEL	24/08/2024	08/09/2024	35 min	H-4	H+4	20'
TC-032	Bus	PMH	STA	Direct Line	20/08/2024	09/09/2024	15 min	H-4	H+4	20'
TC-035	Bus	PMH	RGA	Direct Line	21/08/2024	08/09/2024	15 min	H-4	H+4	20'
TC-037	Bus	PMH	SPA4/6	SP1	22/08/2024	08/09/2024	30 min	H-4	H+4	20'
TC-039	Bus	PMH	ECM	Direct Line	21/08/2024	08/09/2024	15 min	H-4	H+4	30'
TC-041	Bus	РМН	INV	Direct Line	22/08/2024	09/09/2024	15 min	H-4	H+4	30'
TC-042	Bus	РМН	CPL	Direct Line	21/08/2024	09/09/2024	15 min	H-4	H+4	30'
TC-043	Bus	РМН	GRX	Direct Line	26/08/2024	08/09/2024	15 min	H-4	H+4	30'
TC-044	Coach	РМН	VNS	Transfer	30/08/2024	08/09/2024	60 min	H-3	H+3	2 transfers in the morning 2 transfers in the afternoon
TC-045	Bus	РМН	MPC	Direct Line	22/08/2024	10/09/2024	25 min	06:45	02:00	20'
TC-046	Bus	РМН	DEF	Direct Line (Only when metro is closed)	29/08/2024	07/09/2024	15 min	H-4 (Only when Metro is closed)	H+4 (Only when Metro is closed)	30'







Line Number	Bus Type	Origin	Destination	Stops	First Day Activation	Last Day Activation	Travel Time	First Start from Hub	Last departure from Venue	Frequency (competition days) min
TC-047	Bus	РМН	BCY	Direct Line (only when metro is closed)	29/08/2024	07/09/2024	30 min	H-4 (Only when Metro is closed)	H+4 (Only when Metro is closed)	30'
TC-048	Bus	РМН	NIGHT LOOP 1	CDG Etoile, Trocadéro, La Motte-Picquet, Montparnasse, Port Royal, Châtelet, Gare de l'Est, Gare Saint-Lazare	29/08/2024	09/09/2024	60 min	01:00	06:00	20'
TC-049	Bus	PMH	NIGHT LOOP 2	Gare Saint-Lazare, Gare de l'Est, Chatelet, Port Royal, Montparnasse, La Motte-Picquet, Trocadéro, CDG Etoile	29/08/2024	09/09/2024	60 min	01:10	06:10	20'

Timings are subject to change. Please refer to **Paris 2024 Transport Accred App** for timings and up-to-date information.

TC Lines from Saint-Quentin-en-Yvelines Hub (SQY)


The SQY hub is located next to the venue Saint-Quentin-en-Yvelines Velopark (VEL) that will host Para Cycling Track.

Line Number	Bus Type	Origin	Destination	Stops	First Day Activation	Last Day Activation	Travel Time	First Start from Hub	Last departure from Venue	Frequency (competition days) min
TC-050	Bus	SQY	VER	Direct Line	30/08/2024	08/09/2024	25 min	H-4	H+4	20

Timings are subject to change. Please refer to **Paris 2024 Transport Accred App** for timings and up-to-date information.







TC Lines from Torcy Transport Mall & Other lines

The Torcy hub is located in close proximity to Vaires-sur-Marne Nautical Stadium (VNS) there will be a shuttle service connecting the RER A Torcy station to competition venue.

Line Number	Bus Type	Origin	Destination	Stops	First Day Activation	Last Day Activation	Travel Time	First Start from Hub	Last departure from Venue	Frequency (competition days) min
TC-027	Bus	GYA*	CSB	Direct Line	02/09/2024	08/09/2024	10 min	H-4	H+4	15, 30'
TC-028	Minibus	VPT**	NPA	Direct Line	28/08/2024	08/09/2024	5 min	H-4	H+4	10,20'
TC-029	Bus	PLV	MPC	Direct Line	22/08/2024	08/09/2024	15 min	06:35	02:00	20'
TC-060	Bus	TORCY	VNS	Direct Line	21/08/2024	08/09/2024	10 min	H-4	H+4	20'

Timings are subject to change. Please refer to **Paris 2024 Transport Accred App** for timings and up-to-date information.

*GYA: Gymnase Armand Desmet

**VPT: Parking Parc des expositions Villepinte

TC Night Loop

An overnight loop has been created considering the same principle of regular TC service, to complement the offer of TP during night time (Noctilien):

- → Main Noctilien hubs
- → Competition venues not well connected with Noctilien services.


The line will operate between 29/08 and 09/09. Frequency: 20mins.

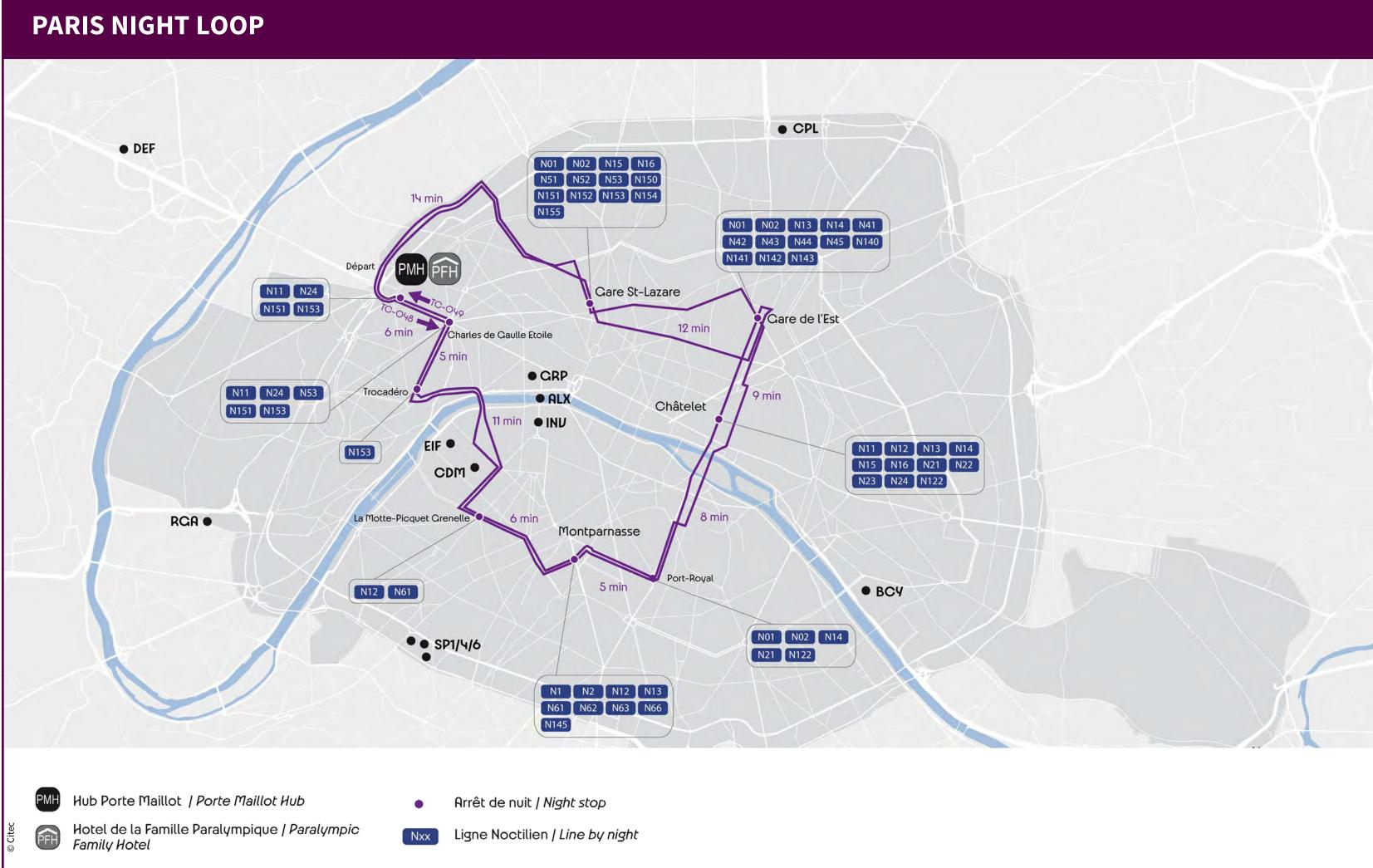
There will be two TC Night Loops : counter clock wise N1 and clock wise N2.



44

2 Ο 2 S $\boldsymbol{\alpha}$ Ъ Δ







Frequencies	
1 to 2 am	
2 to 6 am	

Paralympic Games	Activation Dates	Departure times from PMH	Frequencies	Stops
TC-048 - counter clock wise	29/08 – 09/09	01:00 AM to 01:50 AM	10 min	PMH > Charles de Gaulle Etoile > Trocadéro > La Motte-Picquet Grenelle > Gare Montparnasse >
	23/08 - 03/03	02:00 AM to 06:00 AM	20 min	Port Royal > Chatelet > Gare de l'Est > Gare Saint Lazare > PMH
TC-049 – clock	29/08 – 09/09	01:05 AM to 01:55 AM 02:10 AM to	10 min	PMH > Gare Saint Lazare > Gare de l'Est > Chatelet > Port Royal > Gare Montparnasse > La Motte-Picquet
wise	23,00 03,03	06:00 AM	20 min	Grenelle > Trocadéro > Charles de Gaulle Etoile > PMH


Para (29/08-09/09)

10 minutes each way

20 minutes each way



2 Ο 2 S Δ T Δ



8.2 TRANSPORT CONNECT IN CHÂTEAUROUX

Line Number	Bus Type	Origin	Destination	Stops	First Day Activation	Last Day Activation	Travel Time	First Start from Hub	Last departure from Venue	Frequency (competition days) min
TC-081	Bus	Châteauroux Train Station	СТХ	PVC PESI	27/08/2024	06/09/2024	25 min	H-4 compétition	H+4 competition	30'



 \mathbf{O}



9.10 Sightseeing ->

TR SYSTEM - ATHLETES AND TEAM OFFICIALS

- 9.1 Competition and training service \rightarrow
- 9.2 Team sport service \rightarrow
- 9.3 Spectating Athletes ->
- 9.4 Transport After Doping Control \rightarrow
- 9.5 Travel to Châteauroux —
- 9.6 Opening and Closing Ceremony Transport \rightarrow
- 9.7 Internal Village Transport Service (IVTS) ->
- 9.8 Arrivals and Departure service \rightarrow
- 9.9 Transfer of Sports Equipment
- 9.11 Athletes Transport Mall and Load Zones at Paralympic Villages 9.12 Transport signage \rightarrow



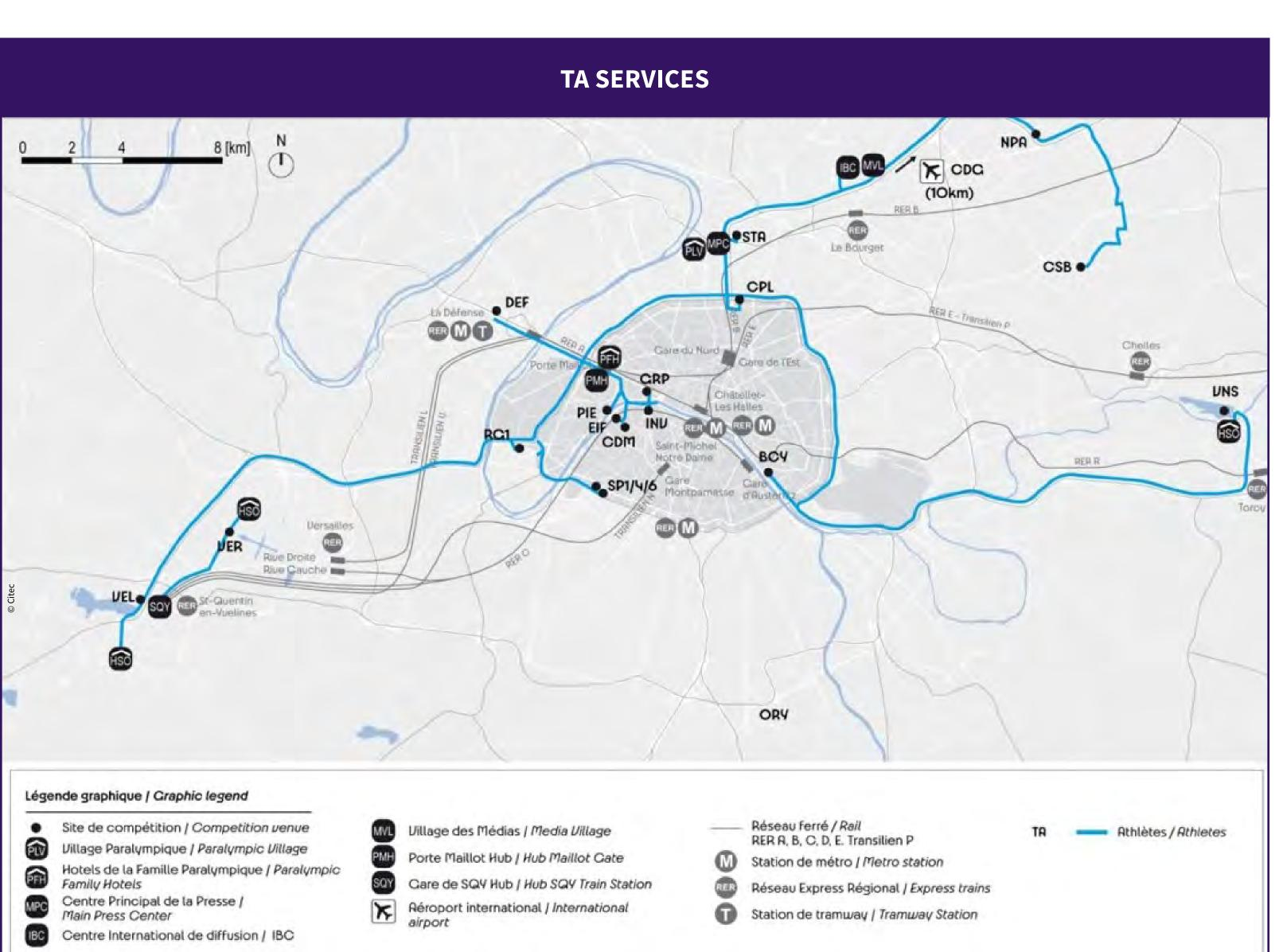
48

OCOG will provide a TA bus system for all athletes and team officials (Aa, Ab, Ac, Ao, Am, accredited) with TA transport privileges. Other NPC accredited stakeholders will also have access to TA : NPC President and Secretary General, NPC X, NPC Chaperones, NPC Welfare Officers, will enable them to reach competition and training venues. TA will be clean to clean, athletes will not need to go through Pedestrian Screening Area (PSA) at competition, training venues and villages/official accommodations where applicable. Athletes will be dropped off "back of house" within security perimeter.



TA Buses in Greater Paris Area








TA Buses in Greater Paris Area









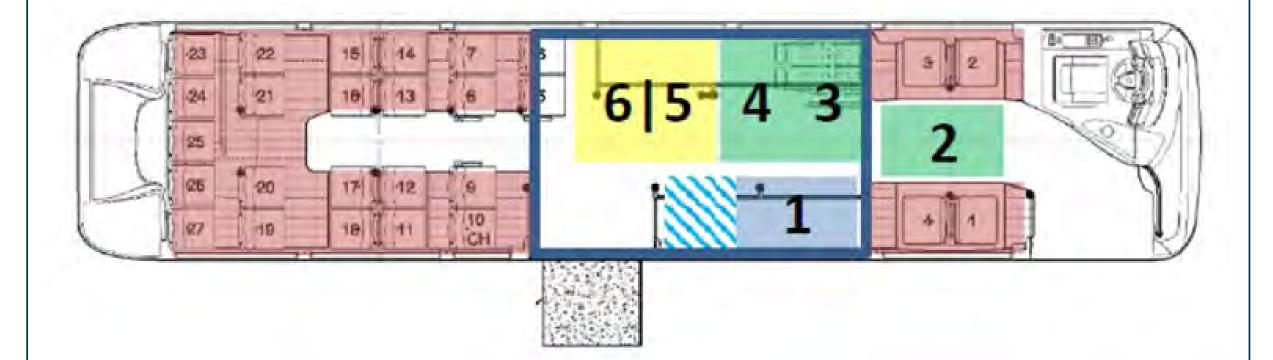
9.1 COMPETITION AND TRAINING SERVICE

Please refer to section 10 for each sport schedules: <u>TA services schedules</u>.

Please note that the wheelchair users in a accessible bus must be accompanied by at least 2 members (Coachs, Physio or Head of Medical Teams Officials) in the same bus to cover the 2 emergency exits of the vehicle and the safety of their athletes.

Please note that the accompanied members are also in charge of the big / heavy bags of their athletes, to avoid the bags to be scattered in the vehicle.

Also, the standing seats in the vehicles are limited to 15 pax maximum.



Position for a 1450x1200 wheelchair Position for a 700x1200 wheelchair Position for a 750x1300 wheelchair

BUS LAYOUT 5/6 WHEELCHAIRS









 \mathbf{O}

9.2 TEAM SPORT SERVICE 9.3 SPECTATING

Each team participating in team sports has access to dedicated team transfers (it might not be the same bus for each transfer). Buses will be for travelling between teams' official accommodation, official competition venues and training venues. Team vehicles can't be used to travel to other competition venues.

The service will be provided on a pre-agreed schedule. Team sports buses schedule will be provided by the Sport information centre and on the Training Session Platform.

Updates of TA Schedule during Games Time:

Changes in the predefined training schedule will be coordinated through the Training Session Platform where teams will have to confirm training slots. Requests must be communicated/adjusted the day before training sessions until 04:00PM of the prior day. NPCs cannot modify the bus transfer timings associated to the training slots.

Changes in competition transfer: Teams can modify the schedules of coaches in the planned time range of the coaches, with a margin of 15min later from the village, and 15min earlier from the competition venue. (The time range has been defined and approved by the International Federations). Teams will have to send their request before 4:00PM the previous day via this form : <u>https://forms.gle/fizRTEKfbECEsomdA</u>.

Please refer to section 10 for each sport schedules: TA services schedules.

ATHLETES

Same discipline athletes (SDA) of individual sports going to watch competitions can use the same TA services as participating athletes. However, competing athletes are given priority for the use of this services. If planned TA make it impossible to transport all athletes going to view a game, they will be able use public transport and/or TC, that are available free of charge.

Same discipline athletes of team sports and different discipline athletes (DDA) may use public transportation services and/or TC that are available free of charge. TC buses will run "dirty to dirty", DDA will be required to go through a PSA on arrival at the venue and stakeholders will arrive with general public if they take Public Transport. They will have to go through PSA.



 (\mathfrak{I})

. $\bullet \bullet \bullet \bullet \bullet \bullet \bullet \bullet \bullet$.

9.4 TRANSPORT AFTER DOPING CONTROL

Athletes and representatives can utilise the usual TA services to return to the Paralympic Villages.

Outside of TA hours of operation, the Paris 2024 Anti-Doping team will liaise with the Transport team on site to ensure that athletes delayed at the Doping Control Station (and their representatives) will be provided with appropriate transport back to their accommodation in the Paralympic Village (or to any other official TX destination). TX Fleet vehicles will be used for these transfers. All athletes, coming out from Doping Control, at any time will benefit from transport solutions back to their accommodation. Athletes' transfer will be done by coach with one round trip per athlete for the competition in Châteauroux. Those coaches will be adapted to board 4 to 11 wheelchair users. All coaches for inter-city travel have around 25 seats and will be equipped with restrooms. No Wi-Fi will be provided in inter-city travel coaches. There will be a rest stop on the way.

9.5 TRAVEL TO CHÂTEAUROUX

Transport services will be provided to athletes and team officials to travel between Paris and Châteauroux.

From Paris to Châteauroux:

From 20th August -23rd August 2024: 4 shuttles will be available per day departing from CDG & ORY to transfer stakeholders to Paralympic Village Châteauroux. If arrival in SPOE, or AND points, TA buses (+logistic truck) will transfer them to ORY or CDG. Departure from CDG at 08:00 a.m. 11:00 a.m., 03:00 p.m., and 06:00 p.m.

From 24th August – 29th August 2024: transfers from CDG and ORY to Olympic Village Châteauroux based on ADS

From 30th August – 5th September 2024: Châteauroux Specific Shuttle Service, 2 shuttles are available per day, they must be booked at any Transport Desk 24h in advance. The shuttle will leave from Paralympic Village, stop at Porte Maillot Hub and then reach Châteauroux Shooting Center. See timings below.





From Châteauroux to Paris :

Off peak days (30th August– 5th September): Châteauroux Specific Shuttle Service, 2 shuttles are available per day, they must be booked at any Transport Desk 24h in advance. The shuttle will start at Châteauroux Shooting Center, then pass by Porte-Maillot (PMH) and go directly to PLV. This service needs to be booked at any transport desk. For NPCs departing from a Parisian POE, a TA shuttle will then transfer them to their port of departure. The baggage will be transported by a logistic truck, following the shuttle. See timings below.

Peak days (6th September – 7th September): 4 shuttles will be available per day. 3 of the shuttles will start at PVC and go to Paralympic Village, they will then need to take TA. One shuttle will start at PVC, then pass by ORY and go Service to be booked by any NPC TC entitled stakeholder at Transport Desk, to CDG.. For NPC delegation members departing from other Parisian POE, a at least 24h in advance. TA (+ logistic truck) will transfer them from PLV or ORY to the POE. The baggage will be transported by a logistic truck, following the shuttle. NPC President and Secretary General transfer will be done by train (first Departures from CTX at 08:00 a.m., 10:00 a.m., 12:00 p.m. and 02:00 p.m. class). Each NPC has the right to 2 round trip tickets for each competition

Opening Ceremony transfer (28/08/2024) : PVC > PLV, departure at 9:30AM from PVC arrival at 01:30PM in PLV. They will be transferred back to Châteauroux on 29/08 with buses leaving from PLV at 09:00AM.


Date	Departure PLV	Arrival CTX	Departure CTX	Arrival PLV
30/08	04:35AM	08:30AM	05:45PM	09:40PM
31/08	05:05AM	09:00AM	04:15AM	08:10PM
01/09	05:05AM	09:00AM	04:30PM	08:25PM
02/09	04:35AM	08:30AM	06:30PM	10:25PM
03/09	05:05AM	09:00AM	06:00PM	09:55PM
04/09	05:05AM	09:00AM	04:30PM	08:25PM
05/09	05:05AM	09:00AM	01:15PM	05:10PM

*Specific service 30/08 – 05/09 : PLV >PMH>CTX

day in Châteauroux when they have an athlete participating. The tickets car be transfered by NPC President and Secretary General to any other accredited member of the same NPC. This booking must be made at the Paralympic Family Hotel.







Timing	Each traveler must respect the hotel dep avoid any delays. Passengers are respor P24 will not issue a new ticket.					
	It is advisable to arrive at the station at train.					
ID	Passengers must be in possession of the visas and special permits required for th transport. Passengers are responsible fo new ticket if they forget to do so.					
Luggogog	By train, 2 suitcases (90x60x70) and one carried.					
Luggages	Whatever the means of transport used, telephone number, address at least).					
	2 places for non-transferable wheelchai advisable to make bookings requests in					
Accessibility	You can book a special assistance if you garesetconnexions.sncf/en/customer-se					

We recommend that you check reservations at least 24 hours before your trip to make sure they meet your needs and expectations.

Information. Additional NPC delegates will be requested to arrange travel at their own cost. <u>Refer to</u> section 13.3 for additional information.

TA, TC, TX and TP will be available in Châteauroux.

Trains

parture time indicated by Paris 2024 in order to nsible for any failure to provide transport, and

least 45 minutes before the departure of the

neir identity papers and obtain all documents, heir travel in order to be admitted to the for their own documents, and P24 will not issue a

piece of hand luggage (40x30x15) can be

luggage must be labelled (last name, first name,

ir users are available on intercity trains, so it is advance.

really need one here: <u>https://www.</u> ervice/PRM-train-station-assistance-service/



 \mathbf{O}

9.6 OPENING AND **CLOSING CEREMONY** TRANSPORT

9.6.1 OPENING CEREMONY

Opening Ceremony will be at La Concorde and Champs Elysée on the 28th of August 2024 between 8:00 p.m. and 11:00 p.m. Regular Transport services will be suspended at around 01:00 p.m. on the day of the ceremony.

Athletes living in the Village will be called to their residences in the Village to assemble and walk to be picked up at the Transport Mall and will be dropped off at LCO before the mass parade begins.

Bus transport services will operate from the Paralympic Village to La Concorde Place.

From Châteauroux: athletes will be transferred from Paralympic Village Châteauroux to Paralympic Village with buses leaving at around 09:40 a.m., arriving at PLV at around 01:30 p.m. They will be transferred back to Châteauroux on 29/08 with buses leaving from PLV at around 09:00a.m.

9.6.2 CLOSING CEREMONY

Closing Ceremony will take place at Stade de France on 8th September between 08:00 p.m. and 11:00PM.

Athletes living in the Village will be called to their residences in the Village to assemble and walk to be picked up at the Transport Mall between H-1 and H-3 and will be dropped off at the annex stadium near Stade de France before the mass parade begins.

Travel time between transport mall and Stade de France drop off : 8 minutes.

Athletes with late competitions will be transferred directly from competition venue to Stade de France.

Early departure services


Athletes will have the possibility to take early departure buses back to PLV.

Post show departures

After the ceremony, the athletes will go to the annex stadium to take the return transport to the village, also organized near Stade de France.

From Châteauroux: athletes to use Châteauroux Travel service to reach PLV, refer to section 9.5.





9.7 INTERNAL UILLAGE TRANSPORT SERVICE (IVTS) APM

An Internal Village Transport Service (IVTS), consisting on an internal *On opening and closing ceremony days (28/08 & 08/09), there won't be any shuttle shuttle, will be proposed to paralympic athletes and officials from August service after 3:30 p.m. except on the Rue Agnès Varda. The internal shuttle service will 18th to September 8th in the Paris Paralympic Village. This service will be not work on days of peak departure (e.g on 09-10/09 in PLY). Instead, some APM will be specifically dedicated to departure transport operations on these days. operated with the Toyota APMs (Accessible People Mover), which have been specifically designed for the Paris 2024 Olympic and paralympic Games. The APMs have a maximum speed of 20 km/h and are accessible to people with reduced mobility thanks to two different configurations:

- → 1 wheelchair user + 1 seated passengers + 1 driver
- → 5 seated passengers + 1 driver

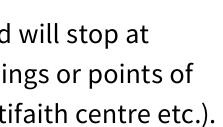
The shuttle will run on a 3.8 km's loop in the Village and will stop at 14 different stops that are either close to housing buildings or points of interest (such as Main Dining Hall, training venues, Multifaith centre etc.).

To reach the optimal level of service to the athletes, the shuttle will ensure a day frequency comprised between 2 and 4 minutes and will run a night frequency of 5 minutes.

The APM will be driven by volunteer drivers in daytime (i.e. from 07:00 a.m. to 11:00 p.m.) and by professional drivers during the night (i.e. from 11:00 p.m. to 07:00 a.m.). NPCs will not be allowed to drive APMs.

The global overview of the shuttle service schedule during Paralympic Games is available below.

Date	Day frequency 07:00 AM to 11:00 P.M	Night Frequency 11:00 PM to 7:00 AM
18/08 - 19/08	4'	No IVTS
20/08 - 08/09	Between 2' and 4'	5'
09/09 - 10/09	Departure service – No IVTS	Departure service - No IVTS

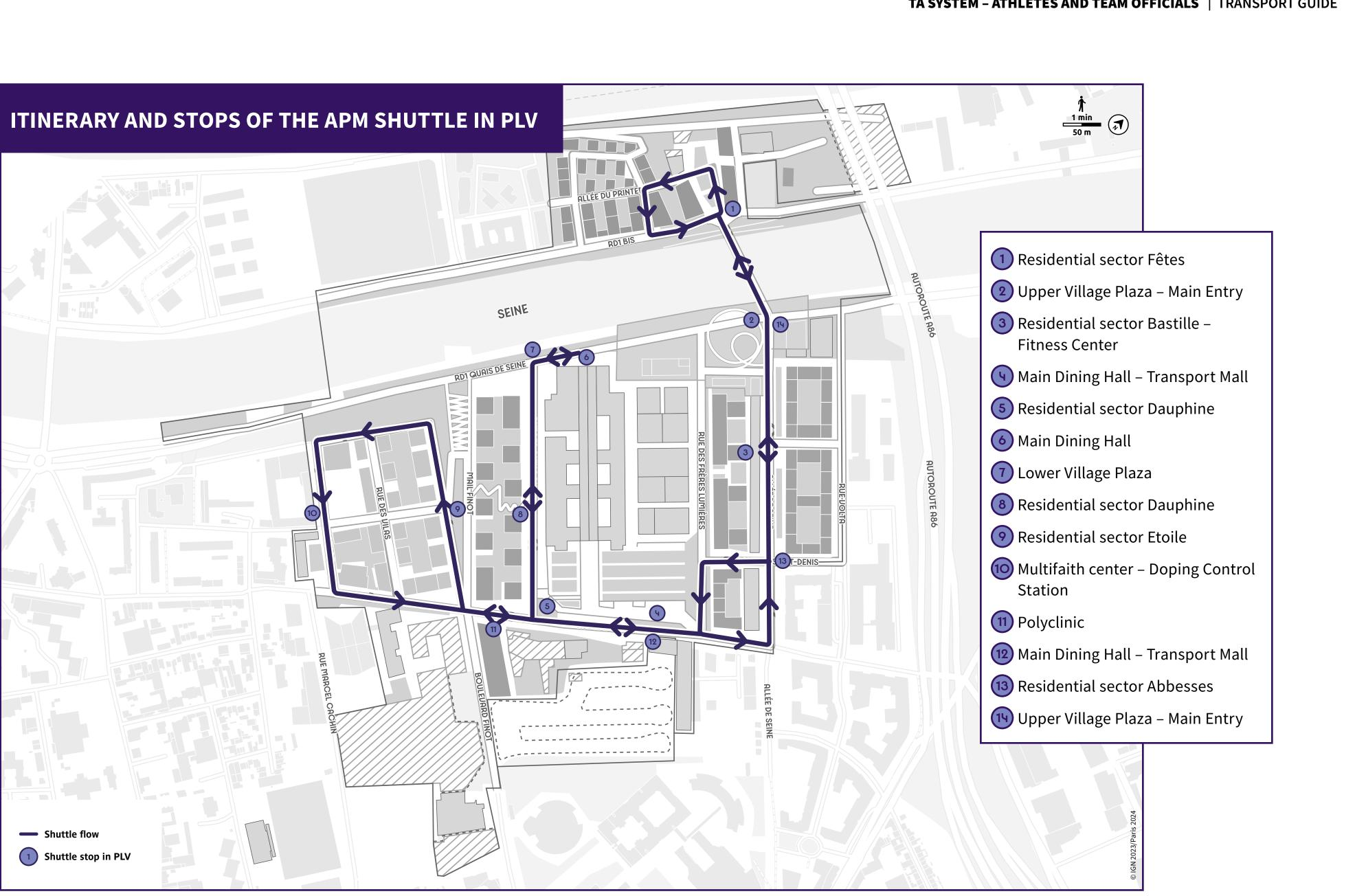

















Bikes

Village will also be equipped with 200 bikes that NPCs will be able to use freely from one parking station to another. Bikes cannot be taken outside the Village Security Perimeter and must not be stored in apartments. No helmets will be provided. Locks will not be provided on these bikes as it is a shared pool station-based service. Therefore, if a lock is found on a bike, it will be cut-off by the rebalancing team, which will operate every day.

NPC bikes

Delegations can also bring their own bikes following following the rule of quotas for Paralympic Village (PLV) and also in Paralympic Châteauroux Village (PVC), see below.

NPCs will receive a number of stickers equivalent to its maximum quota of bikes. Only bikes with stickers will be able to circulate in the village. Stickers will be distributed at NCS Services Center after completion of FDRM. No third party brand must be visible on these bikes.

These bikes can be brought outside PLV once equipped with the stickers using the PSA at the Team Processing Centre.

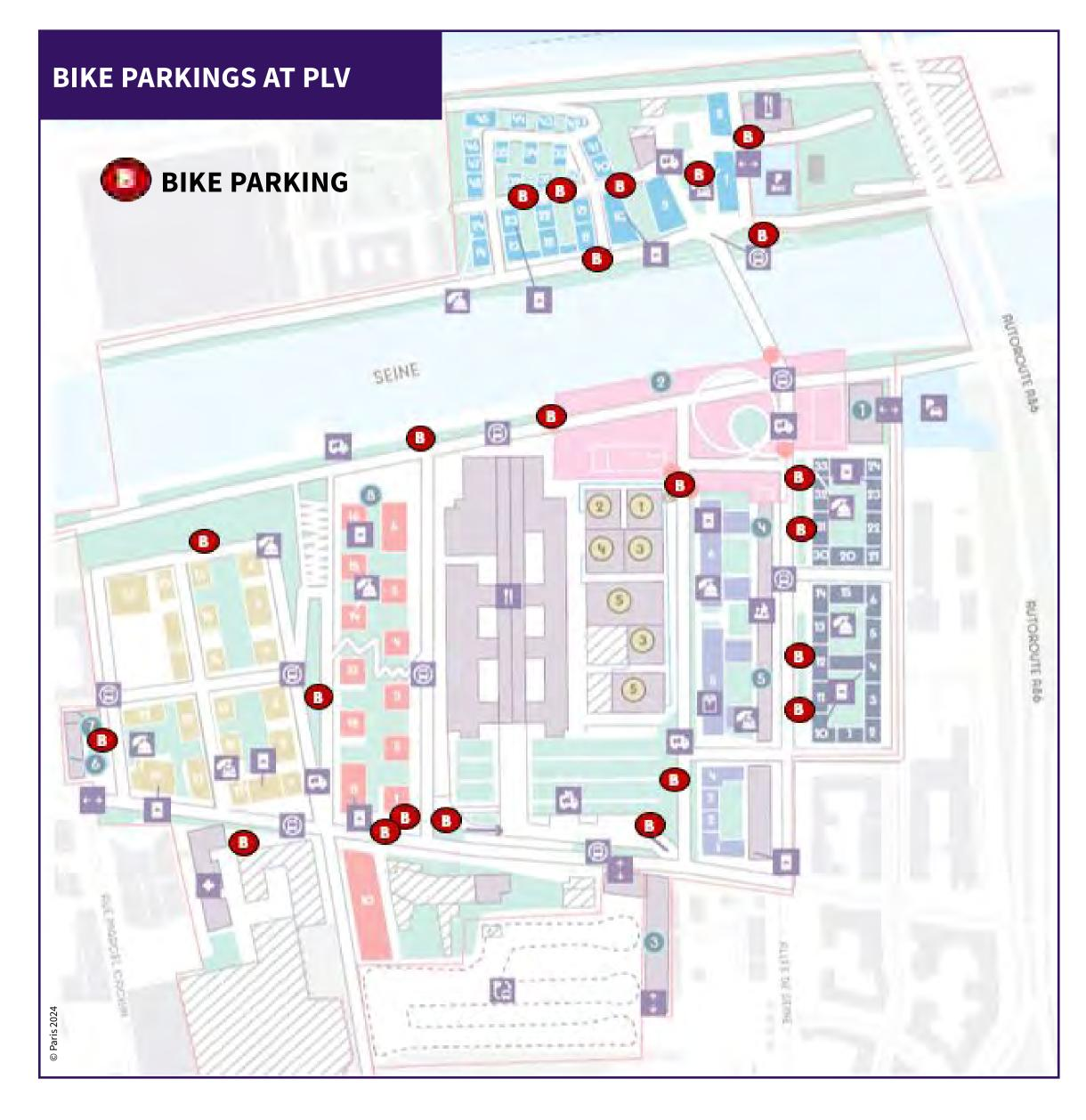
No electric bikes nor electric scooters nor electric steps nor gyro scooters can be brought into the village.

Overall Delegation size	Number of bikes allowed in Paralympic Village
1-24 PAX	1
25-50 PAX	2
51-100 PAX	4
101-200 PAX	8
201-300 PAX	12
301-450 PAX	18
451 PAX and more	24


Delegation Size in Châteauroux Village	Number of Bikes allowed in Châteauroux Paralympic Village
1-4 PAX	1
5-9 PAX	2
10-13 PAX	3
14-19 PAX	4
20-25 PAX	5
25 PAX and more	6











Shared micromobility services

During Paralympic Games, a fleet of shared micromobility vehicles provided by Toyota will be at the athlete's disposal within the village. This service will be composed of 2 types of vehicles:

C+Walk Seated

The C+Walk seated is a motorized micromobility solution that allows people with reduced mobility to move around. The technical characteristics of this vehicle make it a practical tool for getting around the village:

→ A range of 12 kilometres \rightarrow A maximum speed of 6 km/h

NPCs will then need to book slots for athletes to Additional features include obstacle detection at get solution installed at PLV. 3 meters and symmetrical commands. The vehicle is started up using a key that is scanned NPCs will be able to reserve a number of slots on into the handlebars. a platform, corresponding to allocation numbers.

Yosh-E

Yosh-E is a 3rd electrical wheel designed to be linked to a wheelchair.

Its technical characteristics are as follows:

- → A range of 25 kilometres
- → A default speed of 3 km/h, manually increasable on a maximum speed of 8 km/h
- → A weight of 2 kilograms.

The connection between the wheelchair and the Yosh-E is ensured by a system compatible with majority of wheelchairs in the market made up of two elements: the central beams and the bracket. These two elements will have to be installed on all the wheelchairs of athletes who wish to use this shared solution in the Paralympic Village. Once this system is installed and user training/assessment completed (approximately 1 hour), it will remain in place for the duration of the Paralympic Games. Bracket fitment operation in the Village can cover approx. 400 users.

Paris 2024 will send out a quota communication to NPCs.



C+Walk Seated



Yosh-E

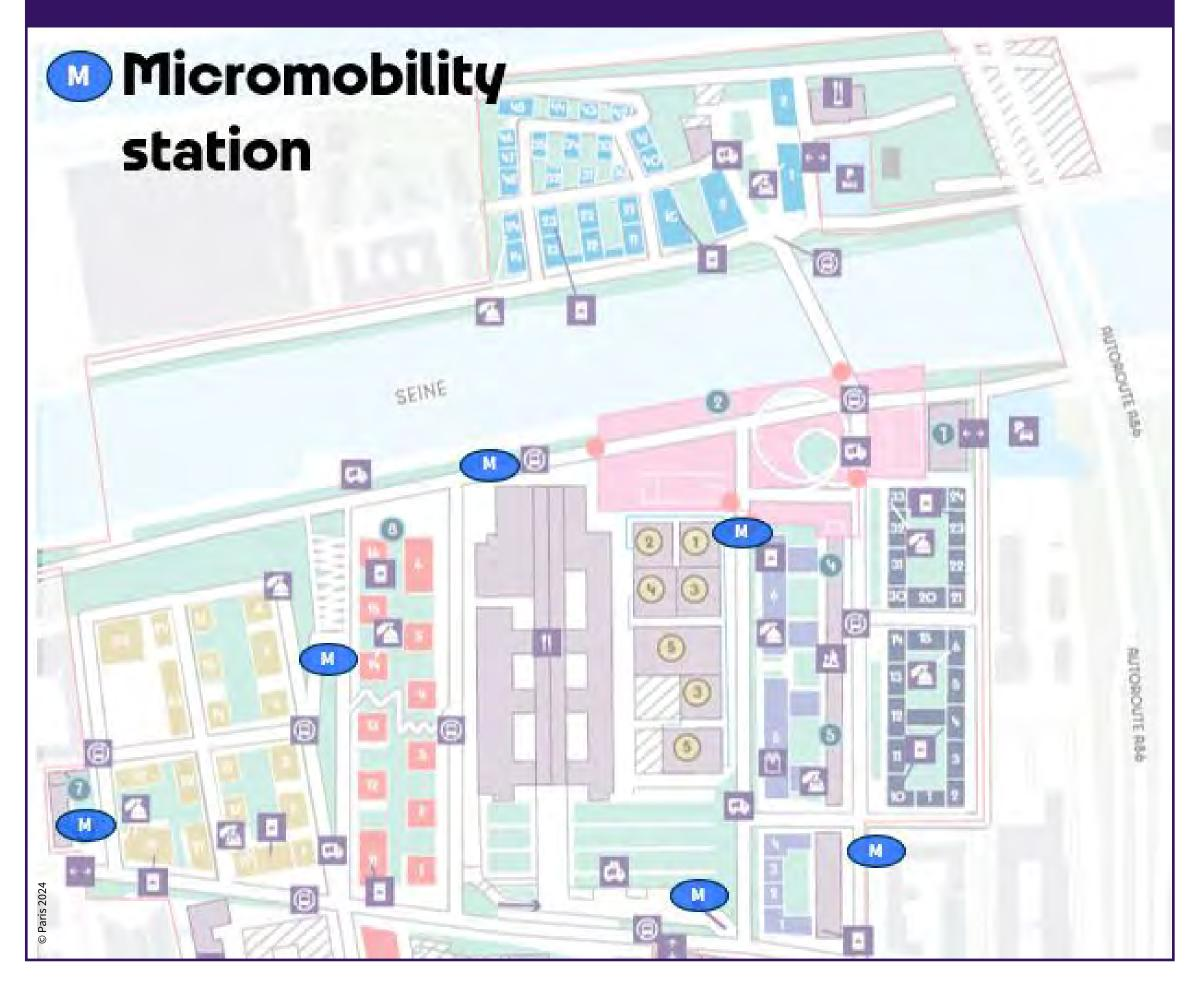






These two micromobility solutions will be available at 5 micromobility stations that will be set up in the village at strategic locations. The exact location of these stations are represented on the map below :

MICROMOBILITY STATIONS AT PLV FOR C+WALK AND YOSH-E



There will be 35 C+Walk Seated units and 50 Yosh-E units available in the Village. These solutions will be available from the 6 stations distributed in the village.

Application platform

Both solutions will be available from the Kinto application, available on both AppStore and Android Market.

Athletes will have the possibility to pre-book the solutions a short time in advance of the trip, and then to take the solution to move around. They will unlock the devices by scanning a QR Code with their phone camera. Paris 2024 will have some volunteers at each station to help athletes to take and drop the device. Three types of zones will be defined:

- → Green zone: stations, where the devices can be parked.
- → Orange zone: where the vehicle can be paused.
- → Red zone; where the vehicles cannot be parked neither be paused.

Athletes will have a maximum time of use of 1 hour. They will be able to pause the trip as much as they want within the one hour of use, and park temporarily the device in an orange or a green zone.



 $(\mathbf{0})$

. $\bullet \bullet \bullet \bullet \bullet \bullet \bullet \bullet \bullet$ $\bullet \bullet \bullet \bullet \bullet \bullet \bullet \bullet \bullet \bullet$ $\bullet \bullet \bullet \bullet \bullet \bullet \bullet \bullet \bullet \bullet$ $\bullet \bullet \bullet \bullet \bullet \bullet \bullet \bullet \bullet$.

9.8 ARRIVALS AND DEPARTURE SERVICES

Please refer do NPC Chef de Mission Guide – AND Section.

9.9 TRANSFER OF SPORTS EQUIPMENT

As there is no luggage hold on TA buses, athletes are asked to travel with a backpack or other small piece of luggage except for some sports: para archery, wheelchair fencing, para judo. Large items of luggage and equipment must be transported in the LOG trucks to the competition and training venues.

When moving to training venues or competition venues using the TA service, for competitions where it is assumed that there is sports equipment that cannot be loaded onto the bus, sports equipment transfers will be arranged separately by Paris 2024 Logistics Team. Athletes and team officials are allowed to carry their bags and personal sports equipment onto buses and store them in the space provided. If theses spaces are full, they may store their bags and equipment on an empty seat, until that seat is required by another passenger.

If a coach is provided for transport, bags and equipment should be stored in the luggage hold underneath.

9.10 SIGHTSEEING

Athletes and team officials can access Paris public transport network zones 1-5 free of charge with their Games Time Navigo Easy Card.

Athletes (Aa and Ab) will get a digital Navigo Easy card directly downloaded on the Samsung phone they will receive. They can also use the Transport Public Paris 2024 Application that will be on the phone to find itineraries.

They can also use TC buses.

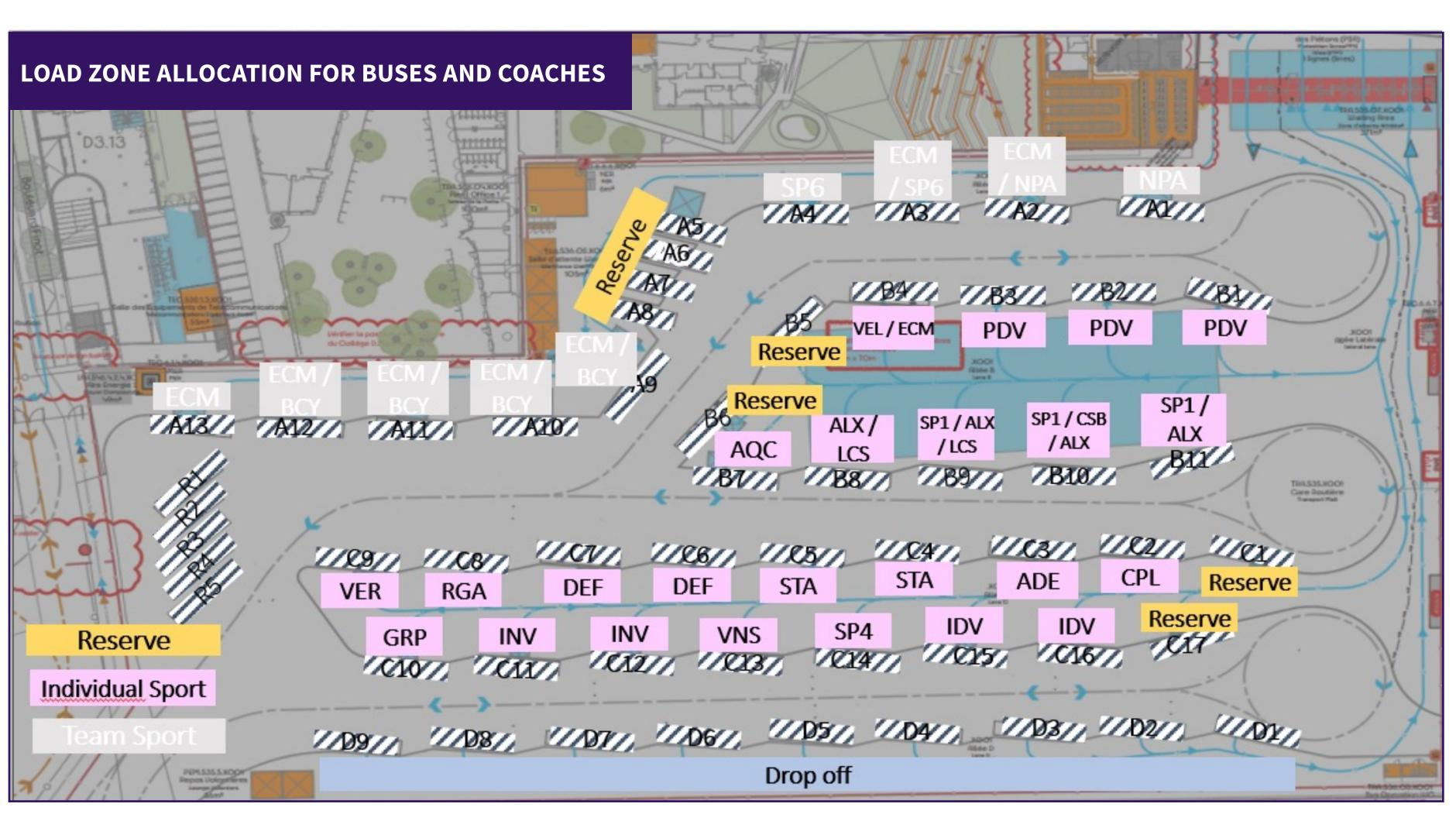
9.11 ATHLETES TRANSPORT MALL AND LOAD ZONES AT PARALYMPIC UILLACES

Paralympic Village in Paris has a designated Athlete Transport Mall, where all competition and training services will depart from.






PLV – Transport Mall








PLV – Transport Mall Load Zones

Sport		Venue	Route number	Load zone	Sport		Venue	Route number	Load zone	
	Blind Football	Eiffel Tower Stadium	TA-301-C	A2 A3 A19 A10 A11 A12 A13		Para Equestrian	Château de Versailles	TA-017-C	C9	
	Boccia	South Paris Arena 1	TA-302-C	B9 B10 B11		Para Judo	Champs-de-Mars Arena	TA-004-C	B4	
		South Paris					Auguste Delaune Sport Park	TA-107-T	C3	
	Goalball	Arena 6	TA-312-C	A3 A4		Para Marathon	La Courneuve	TA-307-C	B8 B9	
	Para Archery	Invalides	TA-009-C	C11 C12		Para	Porte de La	TA-001-C	C2	
		Stade de France	TA-015-C	C4 C5		Power Lifting	Chapelle Arena	IV-OOT-C	CZ	
	Para Athletics	Auguste Delaune Sport Park	TA-107-T	C3	СЗ	Para Rowing	Vaires-sur-Marne Nautical Stadium		C13	
		Ile des Vannes Sports Complexe	TA-106-T	C15 C16						
	Para Badminton	Porte de La	TA-005-C	C2		Para Canoe				
*////&		Chapelle Arena					Paris La Defense	TA-006-C	C6 C7	
1:18	Para Cycling	Clichy-Sous-Bois	TA-305-C	B10		Para Swimming	Arena	TA 101 T		
	Road	Vincennes Cycling Ring	TA-114-T	B1 B2 B3		Para Table	Aquatics Center South Paris	TA-101-T	B7	
	Para Cycling Track	Saint-Quentin- en-Yvelines Velodrome	TA-003-C	B4		Tennis	Arena 4	TA-014-C	C14	







Sport		Venue	Route number	Load zone	Paratym	pic village Ch	âteauroux – Transpo	ort Mall Load
		Grand Palais	TA-008-C	C10		Sport	Venue	Route num
		Pont Alexandre III	TA-306-C	B8 B9 B10 B11		Shooting PESI	Châteauroux Shooting Centre	TA – 415-0
	Para Triathlon	Auguste Delaune Sport Park	TA-107-T	C3				
		Aquatics Center	TA-101-T	B7				
		Vincennes Cycling Ring	TA-114-T	B1 B2 B3				
	Sitting Volleyball	North Paris Arena	TA-304-C	A1 A2				
	Wheelchair Basketball	Bercy Arena	TA-300-C	A9 A10 A11 A12				
	Wheelchair Fencing	Grand Palais	TA-008-CBIS	C10				
	Wheelchair Rugby	Champs-de-Mars Arena	TA-303-C	A2 A3 A9 A10 A11 A12 A13				
	Wheelchair Tennis	Roland-Garros Stadium	TA-013-C	C8				



 \mathbf{O}

9.12 TRANSPORT SIGNAGE

9.12.1 LOAD ZONE SIGNAGE

All load zones will be easily identifiable with the signage that will show bus stop location, system name, destination code.

Lines and departure bays will be easily recognizable through physical and digital signage at Transport Mall. Volunteers will also be here to help.

AQC	Aquatic Centre Para triathlon, Para Swimming	TA 101	<mark>A02</mark> 8mn	A04 20mn	IDV	Ile Des Vannes Para Athletisme	TA 106	A02 8mn	A04 20mn
ADE	Auguste Delaune Para judo, Para Athlétisme, Para Triathlon	TA 107	801 19mn	804 8:20	INV	Invalides Para Archery	TA 009	801 19mn	B04 8:20
BCY	Bercy Arena Wheelchair Basketball	TA 300	C01 9mn	9:30	CPL	La Chapelle Arena Para Badminton	TA 005	<mark>ICO9</mark> 9mn	9:30
VER	Château de Versailles Para Equestrian	TA 017	<mark>D04</mark> 7mn	D04 9mn	CPL	La Chapelle Arena Para Powerlifting	TA 001	D04 7mn	<mark>D04</mark> 9mn
CSB	Clichy-Sous-Bois Para Cycling Road	TA 305	<mark>A02</mark> 8mn	A04 20mn	LCS	La Courneuve Para Marathon	TA 307	A02 8mn	A04 20mn
GRP	Grand Palais Wheelchair Fencing	TA 008B	801 19mn	8:20	DEF	La Défense Arena – Nanterre Para Swimming	TA 006	E01 19mn	B04 8:20
GRP	Grand Palais Para Taekwondo	TA 008A	C04 9mn	C12 9:30	NPA	North Paris Arena Sitting Volleyball	TA 304	604 9mn	612 9:30

9.12.2 BUS ROUTE NUMBERS

Lines ending with "T will" bring stakeholders to stand alone training venues.

Lines ending with "C" will bring stakeholders to competition venues (that can also be training venues)



Ligne TA-311-

Vers PDM

Quai A1

Athletes' buses will be easily identifiable by signage, at the front of the bus, showing the route number and destination, for example TA-301-C to Eiffel Tower Stadium (ECM) competition venue. Volunteers will be localized at departure bays to help stakeholders if needed.

TA-301-C	ECM
Athletes' Transport, Line 301, C:	Destination venue code
Competition	Eiffel Tower Stadium (ECM)

9.12.3 BUS SIGNAGE

Destination stickers and route display stickers will be displayed on the TA bus vehicles. The numbers and destinations will be displayed on the route display stickers (EX : TA – 001 – C).

o that will show h



66




TA SERVICES SCHEDULES | TRANSPORT GUIDE

TA SERVICES SCHEDULES

10.1 Greater Paris area \rightarrow 10.2 TA service in co-host-cities \rightarrow



67



Listed below are the TA system timetables, by sport, for both training and competition sessions. Please note the following:


- \rightarrow The estimated travel times listed in the timetable refers to travel time between the Paralympic Villages, and venues. At some venues, you may need to allow an additional 15 minutes for loading, queuing time at the vehicle screening area or internal venue travel time.
- → TA Transport services for training will cease at 2:30pm on the day of the Opening Ceremony, last training transfer will depend on training schedules.
- → Some training and competition services will be affected by the road event competitions on 25, 26, 27, 28 August and 1,2,4,5,6,7,8 September. That may result in increased journey times up to 20 minutes.

Timings presented in this section are subject du change as they are still being finalised with International Federations. Please refer to Sport Information Centre and Paris 2024 Transport Accred **Application** for the latest timetables and updates.

For all TA load zone locations at venues please refer to venue maps in section 12.



 \mathbf{O}



10.1 GREATER PARIS AREA



BLIND FOOTBALL COMPETITION & TRAINING BUS SERVICE

Blind Football -	Journey from Paralym	pic			
Competition & Training Venue	Route Code				
Eiffel Tower Stadium	TA-301-C				
	n training and competition schedule rmation Center and Training Sessio				
Public Transport Stops	RER C: Champ-de-Mars Tour Metro 6: Bir-H Metro 9: Alma N				

Team vehicles will operate in line with team's competition and training schedule. Teams can refer to Sport Information Center & Booking Training Session Platform for detailed timings.

c Village

Estimated Travel Time

40 minutes

etween 26/08 and 07/09, atform


[·] Eiffel, Pont de l'Alma lakeim Marceau



BOCCIA **COMPETITION & TRAINING BUS SERVICE**


Route code: TA-302-C Competition & Training Venue: South Paris Arena 1 Estimated Travel Time: 35 minutes

Dete	Fro		mpic Villa ort Mall	ige	From South Paris Arena 1				
Date	Frequency	First	Last	Departure time	Frequency	First	Last	Departure time	
22/08 to 24/08	15'	09:10 a.m.	04:10 p.m.	:10, :25, :40, :55	15'	10:00 a.m.	05:45 p.m.	:00, :15, :30, :45	
25/08 to 27/08	15'	09:10 a.m.	04:10 p.m.	:10, :25, :40, :55	15'	10:00 a.m.	10:45 p.m.	:00, :15, :30, :45	
28/08	15'	09:10 a.m.	12:10 p.m.	:10, :25, :40, :55	15'	10:00 a.m.	01:00 p.m.	:00, :15, :30, :45	
29/08	15'	07:20 a.m.	10:05 p.m.	:55, :10, :25, :40	15'	09:15 a.m.	00:00 a.m.	:45, :00, :15, :30	
30/08	15'	07:20 a.m.	10:05 p.m.	:55, :10, :25, :40	15'	09:15 a.m.	12:00 a.m.	:40, :55, :10, :25	
31/08	15'	07:20 a.m.	09:05 p.m.	:55, :10, :25, :40	15'	09:15 a.m.	10:15 p.m.	:45, :00, :15, :30	
01/09	15'	07:20 a.m.	09:35 p.m.	:55, :10, :25, :40	15'	09:15 a.m.	11:45 p.m.	:50, :05, :20, :35	
02/09	15'	07:20 a.m.	09:05 p.m.	:55, :10, :25, :40	15'	09:15 a.m.	11:00 p.m.	:40, :55, :10, :25	
03/09	15'	07:20 a.m.	08:05 p.m.	:55, :10, :25, :40	15'	09:15 a.m.	12:00 a.m.	:40, :55, :10, :25	
04/09	15'	07:20 a.m.	08:50 p.m.	:55, :10, :25, :40	15'	09:15 a.m.	10:30 p.m.	:40, :55, :10, :25	
05/09	15'	07:20 a.m.	10:05 p.m.	:55, :10, :25, :40	15'	09:15 a.m.	12:00 a.m.	:40, :55, :10, :25	
P	Public Transport Stops					Porte de V rte de Vers ttes, Georg	ailles	S	





 \mathbf{O}



COALBALL **COMPETITION & TRAINING BUS SERVICE**

Goalball - Journey From Paralympic Village						
Competition & Training Venue	Route Code	Estimated Travel Ti				
South Paris Arena 6	TA-312-C	35 minutes				
	training and competition schedule er to Sport Information Center	e between 25/08 and 05/09,				
Public Transport Stops	Metro 12: Porte de Versailles T2: Porte de Versailles T3a: Desnouettes, Georges Brassens					

Team vehicles will operate in line with team's competition and training schedule. Teams can refer to Sport Information Center & Booking Training Session Platform for detailed timings.



PARA ARCHERY **COMPETITION & TRAINING BUS SERVICE**

_	tition &	code: TA- Training avel Time	Venue: Ir	
From Paraly Transp		Fre		
		Doporturo		

Date										
Bace	Frequency	First Last		Departure time	Frequency	First	Last	Departure time		
22/08 to	10'	07:05 a.m.	09:35 a.m.	:05, :15, :25, :35, :45, :55	10'	08:00 a.m.	09:50 a.m.	:10, :20, :30, :40, :50, :00		
24/08	15'	09:50 a.m.	04:05 p.m.	:50, :05, :20, :35	15'	10:00 a.m.	07:30 p.m.	:00, :15, :30, :45		
25/08 to 26/08	15'	06:20 a.m.	06:20 p.m.	:20, :35, :50, :05	15'	08:00 a.m.	10:00 p.m.	:00, :15, :30, :45		
27/08	15'	06:20 a.m.	05:20 p.m.	:20, :35, :50, :05	15'	08:00 a.m.	09:00 p.m.	:00, :15, :30, :45		
28/08	10'	07:05 a.m.	10:15 a.m.	:05, :15, :25, :35, :45, :55	10'	08:00 a.m.	01:00 p.m.	:10, :20, :30, :40, :50, :00		

me

lides

om Invalides

Route code: TA-009-C Competition & Training Venue: Invalides Estimated Travel Time: 35 minutes

Date	Fro		mpic Villa ort Mall	ige	From Invalides						
	Frequency	First	Last	Departure time	Frequency	First	Last	Departure time			
29/08	15'	06:20 a.m.	05:20 a.m.	:20, :35, :50, :05	15'	08:00 a.m.	09:15 p.m.	:00, :15, :30, :45			
30/08	15'	06:20 a.m.	06:20 p.m.	:20, :35, :50, :05	15'	08:00 a.m.	09:30 p.m.	:00, :15, :30, :45			
31/08	15'	06:20 a.m.	06:50 p.m.	:20, :35, :50, :05	15'	08:00 a.m.	10:15 p.m.	:00, :15, :30, :45			
01/09	15'	06:20 a.m.	06:50 p.m.	:20, :35, :50, :05	15'	08:00 a.m.	10:15 p.m.	:00, :15, :30, :45			
02/09	15'	06:20 a.m.	07:20 p.m.	:20, :35, :50, :05	15'	08:00 a.m.	11:00 p.m.	:00, :15, :30, :45			
	15'	06:20 a.m.	08:20 a.m.	:20, :35, :50, :05	15'	08:00 a.m.	08:30 a.m.	:00, :15, :30			
03/09	30'	08:50 a.m.	03:50 p.m.	:50, :20	30'	09:00 a.m.	03:30 p.m.	:00, :30			
	15'	04:05 p.m.	05:50 p.m.	:05, :20, :35, :50	15'	04:00 p.m.	09:30 p.m.	:00, :15, :30, :45			
	15'	06:20 a.m.	08:20 a.m.	:20, :35, :50, :05	15'	08:00 a.m.	08:30 a.m.	:00, :15, :30			
04/09	30'	08:50 a.m.	03:50 p.m.	:50, :20	30'	09:00 a.m.	03:30 p.m.	:00, :30			
	15'	04:05 p.m.	06:20 p.m.	:05, :20, :35, :50	15'	04:00 p.m.	10:00 p.m.	:00, :15, :30, :45			
	15'	07:05 a.m.	08:35 a.m.	:05, :20, :35, :50	15'	08:00 a.m.	08:45 a.m.	:00, :15, :30, :45			
05/09	30'	09:05 a.m.	04:20 p.m.	:05, :35	30'	09:00 a.m.	08:00 p.m.	:00, :30			
		04:35 p.m.	04:35 p.m.	:35							
				Metro 8: La Tour-Maubourg, École Militaire, Invalides							


Closest Public Transport Stop

Metro 8: La Tour-Maubourg, École Militaire, Invalides Metro 12: Assemblée Nationale, Rue du Bac Metro 13: Saint-François Xavier, Varenne, Invalides **RER C: Invalides**



70

 (\mathbf{t})





PARA ATHLETICS COMPETITION BUS SERVICE


Route code: TA-015-C Competition Venue: Stade de France Estimated Travel Time: 15 minutes

Date	From Paralympic Village Transport Mall				From Stade de France			Date	From Paralympic Village Transport Mall			From Île-des-Vannes Sports Complex					
Date	Frequency	First	Last	Departure time	Frequency	First	Last	Departure time	Date	Frequency	First	Last	Departure time	Frequency	First	Last	Departure time
29/08	30'	08:15 a.m.	09:45 a.m.	:15, :45	30'	12:00 p.m.	01:00 p.m.	:00, :30	22/08	15'	07:15 a.m.	11:45 a.m.	:15, :30, :45, :00	15'	09:30 a.m.	01:30 a.m.	:30, :45, :00, :15
	10'	06:45 a.m.	09:45 a.m.	10'					22/08	15	02:15 a.m.	06:45 a.m.	:15, :30, :45, :00	15	04:30 a.m.	08:30 a.m.	:30, :45, :00, :15
	30'	09:45 a.m.	03:45 p.m.	:45, :15	30'	11:00 a.m.	12:30 p.m.	:00, :30	23/08 to 27/08	15'	07:15 a.m.	11:45 a.m.	:15, :30, :45, :00	15'	09:15 a.m.	01:45 a.m.	:15, :30, :45, :00
30/08 to 07/09	10'	03:45 p.m.	06:45 p.m.	10'	10'	12:30 p.m.	03:30 p.m.	10'		15	02:15 a.m.	06:45 a.m.	:15, :30, :45, :00	15	04:15 p.m.	08:15 p.m.	:15, :30, :45, :00
	10'	06:45 p.m.	08:45 p.m.	10'	10'	03:30 p.m.	09:00 p.m.	10'	28/08	15'	07:15 a.m.	11:30 a.m.	:15, :30, :45, :00	15'	09:15 a.m.	01:00 p.m.	:15, :30, :45, :00
					30'	09:00 p.m.	12:00 a.m.	:00, :30	29/08 to	15'	07:15 a.m.	11:45 a.m.	:15, :30, :45, :00	- 15' -	09:15 a.m.	01:45 a.m.	:15, :30, :45, :00
Closest Dublic Transport Stop		RER D: Stade de France – Saint Denis RER B: La Plaine – Stade de France Metro 13: Saint- Denis Porte de Paris Metro 12: Front Populaire			07/09	15	02:15 a.m.	06:45 a.m.	:15, :30, :45, :00	15	04:15 p.m.	08:15 p.m.	:15, :30, :45, :00				
					Clos	Closest Public Transport Stop			Metro 13: Mairie de Saint Ouen Metro 14: Mairie de Saint Ouen RER C: Les Grésillons								

TRAINING BUS SERVICE

Route code: TR-106-T Training Venue: Île-des-Vannes Sports Complex **Estimated Travel Time: 20 minutes**





TRAINING BUS SERVICE

Route code: TR-107-T Training Venue: Auguste Delaune Sports Park Estimated Travel Time: 20 minutes

Date		Paralympic V Transport Mal		From Auguste Delaune Sports Park					
	Frequency	First	Last	Frequency	First	Last			
22/08 to 27/08	5'	07:00 a.m.	12:00 p.m.	5'	09:15 a.m.	01:30 p.m.			
		02:00 p.m.	07:00 p.m.	5	04:15 p.m.	08:30 p.m.			
28/08	5'	07:00 a.m.	12:00 a.m.	5'	09:15 a.m.	01:15 p.m.			
_	5'	07:00 a.m.	12:00 a.m.	5'	09:15 a.m.	01:30 p.m.			
29/08 to 07/09	10'	12:00 a.m.	02:00 p.m.	10'	01:30 p.m.	04:20 p.m.			
	5'	02:00 p.m.	07:00 p.m.	5'	04:20 p.m.	08:35 p.m.			
	Closest Publi	ic Transport S	Tram 5: Roger Sémat, Guynemer Metro 13: Saint-Denis Université						




PARA BADMINTON **COMPETITION & TRAINING BUS SERVICE**

Route code: TA-005-C Competition & Training Venue: Porte de La Chapelle Arena Estimated Travel Time: 20 minutes

Date	Fro		mpic Villa ort Mall	ige	From Porte de La Chapelle Arena					
Date	Frequency	First	Last	Departure time	Frequency	First	Last	Departure time		
22/08 to 27/08	60'	08:20 a.m.	08:20 p.m.	:20	60'	10:20 a.m.	10:20 p.m.	:20		
28/08	60'	07:20 a.m.	10:20 a.m.	:20	60'	09:20 a.m.	12:20 p.m.	:20		
29/08	15'		08:20 p.m.	:20, :35, :50, :05						
29/08	30'	08:20 a.m.	08:50 p.m.	:20, :50	30'	10:00 a.m.	10:00 p.m.	:00, :30		
30/08	15'	06:20 a.m.	08:20 p.m.	:20, :35, :50, :05						
30/08	30'	08:20 a.m.	08:50 p.m.	:20, :50	30'	10:00 a.m.	11:30 p.m.	:00, :30		
31/08	15'	06:20 a.m.	08:20 p.m.	:20, :35, :50, :05						
51/08	30'	08:20 a.m.	08:50 p.m.	:20, :50	30'	10:00 a.m.	10:30 p.m.	:00, :30		
01/00	15'	06:20 a.m.	08:20 p.m.	:20, :35, :50, :05						
01/09	30'	08:20 a.m.	10:50 p.m.	:20, :50	30'	10:00 a.m.	12:30 a.m.	:00, :30		
02/09	15'	06:20 a.m.	08:20 p.m.	:20, :35, :50, :05						
02/09	30'	08:20 a.m.	09:50 a.m.	:20, :50	30'	10:00 a.m.	11:30 p.m.	:00, :30		
Clos	est Public 1	[ransport	Stop	Metro 12: Porte de La Chapelle, Marx Dormoy Metro 4: Porte de Clignancourt RER E: Rosa Parks						









PARA CYCLING ROAD **COMPETITION BUS SERVICE**


Route code: TA-305-C **Competition Venue: Clichy-sous-Bois Estimated Travel Time: 55 minutes**

	Fro		mpic Villa ort Mall	ige	From Clichy-sous-Bois			
Date	Frequency	First	Last	Departure time	Frequency	First	Last	Departure time
02/09	n/a	02:00 p.m.	02:00 p.m.	:00	n/a	04:00 p.m.	04:00 p.m.	:00
03/09	15'	04:05 a.m.	08:20 a.m.	:05, :20, :35, :50	15'	01:00 p.m.	05:15 a.m.	:00, :15, :30, :45
03/09	15	9:35 a.m.	01:50 p.m.	:35, :50, :05, :20	15	06:20 p.m.	10:35 p.m.	:20, :35, :50, :05
04/00	15'	04:05 a.m.	06:05 a.m.	:05, :20, :35, :50	15'	01:00 p.m.	03:00 p.m.	:00, :15, :30, :45
04/09	15	09:35 a.m.	11:35 p.m.	:35, :50, :05, :20		06:20 p.m.	08:20 p.m.	:20, :35, :50, :05
05/00	151	05:35 a.m.	07:20 a.m.	:35, :50, :05, :20	15	01:00 p.m.	02:45 p.m.	:00, :15, :30, :45
05/09	15'	09:05 a.m.	11:20 p.m.	:05, :20, :35, :50	15'	07:30 p.m.	09:45 p.m.	:30, :45, :00, :15
05/00	151	05:35 a.m.	06:35 a.m.	:35, :50, :05, :20	15	01:00 p.m.	02:00 p.m.	:00, :15, :30, :45
06/09	15'	09:05 a.m.	10:05 a.m.	:05, :20, :35, :50	15'	05:30 p.m.	06:30 p.m.	:30, :45, :00, :15
07/00	1.51	05:35 a.m.	06:35 a.m.	:35, :50, :05, :20	151	03:30 p.m.	04:30 p.m.	:30, :45, :00, :15
07/09	15'	11:05 a.m.	12:50 p.m.	:05, :20, :35, :50	15'	05:30 p.m.	07:15 p.m.	:30, :45, :00, :15
Clos	est Public 1	[ransport	Stop	RER B: Aulnay-sous-Bois				

Vehicles will operate in line with competition schedule. Refer to Sport Information Center for detailed timings.


TRAINING BUS SERVICE

Route code: TA-114-T Training Venue: Vincennes Cycling Ring Estimated Travel Time: 40 minutes									
Date	Sessio	on Time	Departure PLV	Departure venue					
			08:50 a.m.	01:30 p.m.					
			08:55 a.m.	01:35 p.m.					
			09:00 a.m.	01:40 p.m.					
			09:05 a.m.	01:45 p.m.					
			09:10 a.m.	01:50 p.m.					
			09:15 a.m.	01:55 p.m.					
22/08 to 02/09	10:30 a.m.	01:30 p.m.	09:20 a.m.	02:00 p.m.					
			09:25 a.m.	02:15 p.m.					
			09:30 a.m.	02:20 p.m.					
			09:35 a.m.	02:30 p.m.					
			09:40 a.m.	02:35 p.m.					
			09:45 a.m.	02:40 p.m.					
			09:50 a.m.	02:50 p.m.					
Closest	Public Transpo	ort Stop	Metro 1: Château de Vincennes						





_



PARA CYCLING TRACK COMPETITION & TRAINING BUS SERVICE

Para Cycling Trac	ck - Journey from Para	alympic Village	Date	Departure PLV	Departure VEL
Competition & Training Venue	Route Code	Estimated Travel Time		07:30 a.m.	11:30 a.m.
Saint-Quentin-en-Yvelines Velodrome	TA-003-C	50 minutes		08:00 a.m.	03:30 p.m.
-		ule between 21/08 and 02/09	29/08/2024	09:00 a.m.	05:30 p.m.
Dedicated bus transfer in line with training and competition schedule between 21/08 and 02/09, refer to Sport Information Center and Training Session Platform			25/08/2024	11:00 a.m.	06:30 p.m.
	Line N: Saint-Quentin-en-Y	/elines – Montigny-le-Bretonneux		01:00 p.m.	07:00 p.m.
Public Transport Stops		velines – Montigny-le-Bretonneux		03:00 p.m.	-
	Line U: Saint-Quentin-en-ry	elines – Montigny-le-Bretonneux		07:00 a.m.	11:00 a.m.
				07:30 a.m.	03:30 p.m.
Date	Departure PLV	Departure VEL	30/08/2024	08:30 a.m.	04:30 p.m.
	08:00 a.m.	01:10 p.m.		10:30 a.m.	06:00 p.m.
21/08 & 23/08	12:00 p.m.	04:00 p.m.		02:00 p.m.	06:35 p.m.
	07:30 a.m.	12:10 p.m.		05:40 a.m.	09:30 a.m.
	08:15 a.m.	01:30 p.m.		06:00 a.m.	12:15 p.m.
	09:15 a.m.	03:10 p.m.	31/04/2024	06:30 a.m.	01:30 p.m.
24/08 & 25/08 & 26/08	11:00 a.m.	04:20 p.m.		07:00 a.m.	03:30 p.m.
	12:20 p.m.	05:40 p.m.		-	04:50 p.m.
	02:00 p.m.	06:30 p.m		07:30 a.m.	09:10 a.m.
	07:30 a.m.	12:10 p.m.		08:00 a.m.	02:00 p.m.
	08:15 a.m.	01:30 p.m.	01/09/2024	10:10 a.m.	04:30 p.m.
	09:15 a.m.	03:10 p.m.		01:00 p.m.	05:30 p.m.
27/08/2024	11:00 a.m.	04:40 p.m.		-	06:50 p.m.
	12:20 p.m.	06:00 p.m.	02/09/2024	07:30 a.m.	12:10 p.m.
	02:00 p.m.	07:00 p.m.		11:00 a.m.	04:00 p.m.
	03:30 p.m.	-			
	06:30 a.m.	11:00 a.m.			

Date	Departure PLV
21/00 % 22/00	08:00 a.m.
21/08 & 23/08	12:00 p.m.
	07:30 a.m.
	08:15 a.m.
24/00 % 25/00 % 26/00	09:15 a.m.
24/08 & 25/08 & 26/08	11:00 a.m.
	12:20 p.m.
	02:00 p.m.
	07:30 a.m.
	08:15 a.m.
	09:15 a.m.
27/08/2024	11:00 a.m.
	12:20 p.m.
	02:00 p.m.
	03:30 p.m.
	06:30 a.m.
	07:00 a.m.
28/08/2024	07:45 a.m.
	08:50 a.m.
	09:20 a.m.


- 12:00 p.m.
- 12:40 p.m.
- 01:20 p.m.

-



74

 \mathbf{O}





PARA CANOE **COMPETITION & TRAINING BUS SERVICE**

Route code: TA-O18-C Competition & Training Venue: Vaires-Sur-Marne Nautical Stadium Estimated Travel Time: 60 minutes

Date	Fro	om Paralyı Transpo	mpic Villa ort Mall	ige	Fro	om Vaires Nautical	-Sur-Mai Stadium	ne
Date	Frequency	First	Last	Departure time	Frequency	First	Last	Departure time
29/08	30'	06:30 a.m.	05:00 p.m.	:30, :00	30'	10:00 a.m.	06:00 p.m.	:00, :30
30/08 to 02/09	15'	06:00 a.m.	03:00 p.m.	:00, :30	15'	10:00 a.m.	06:00 p.m.	:00, :30
	15'	08:00 a.m.	11:00 a.m.	:00, :15, :30, :45				
03/09 to 05/09	30'	11:00 a.m.	03:00 p.m.	:00, :30	30'	11:00 a.m.	03:30 p.m.	:00, :30
					15'	03:30 p.m.	06:00 p.m.	:30, :45, :00, :15
	15'	07:00 a.m.	10:15 a.m.	:00, :15, :30, :45				
06/09	30'	10:15 a.m.	03:15 a.m.	:00, :30	30'	11:00 a.m.	03:00 p.m.	:00, :30
					15'	03:00 p.m.	06:00 p.m.	:00, :15, :30, :45
	15'	07:00 a.m.	11:15 a.m.	:00, :15, :30, :45				
07/09	30'	11:15 a.m.	03:15 p.m.	:00, :30	30'	11:00 a.m.	02:00 p.m.	:00, :30
					15'	03:00 p.m.	06:00 p.m.	:00, :15, :30, :45
	15'	07:00 a.m.	11:15 a.m.	:00, :15, :30, :45				
08/09	30'	11:15 a.m.	12:15 p.m.	:00, :30	30'	11:00 a.m.	02:00 p.m.	:00, :30
					15'	02:00 p.m.	04:30 p.m.	:00, :15, :30, :45
Clos	est Public 1	Iransport	Stop	RER A: Bussy-Saint-Georges + spectator shuttle RER E: Chelles Gournay + spectator shuttle				

(x) **PARA EQUESTRIAN COMPETITION & TRAINING BUS SERVICE**


Route code: TA-017-C **Competition & Training Venue: Château de Versailles Estimated Travel Time: 50 minutes**

Date	Fro		mpic Villa ort Mall	ige	From Château de Versailles				
Date	Frequency	First	Last	Departure time	Frequency	First	Last	Departure time	
30/08 to	30'	06:05 a.m.	09:05 a.m.	:05, :35	30'	07:15 a.m.	09:15 a.m.	:15, :45	
02/09	60'	09:15 a.m.	07:15 p.m.	:15	60'	09:30 a.m.	08:30 a.m.	:30	
03/09 to	15'	06:10 a.m.	09:00 a.m.	:10, :25, :40, :55	15'	07:15 a.m.	09:00 a.m.	:15, :30, :45, :00	
04/09	30'	09:00 a.m.	07:15 p.m.	:00, :30	30'	09:00 a.m.	08:30 a.m.	:00, :30	
05/00	15'	06:05 a.m.	09:00 a.m.	:05, :20, :35, :50	15'	07:15 a.m.	09:00 a.m.	:15, :30, :45, :00	
05/09	30'	09:00 a.m.	07:15 p.m.	:00, :30	30'	09:00 a.m.	08:30 a.m.	:00, :30	
00/00	15'	06:10 a.m.	09:00 a.m.	:10, :25, :40, :55	15'	07:15 a.m.	09:00 a.m.	:15, :30, :45, :00	
06/09	30'	09:00 a.m.	04:45 p.m.	:00, :30	30'	09:00 a.m.	08:30 a.m.	:00, :30	
07/09	15'	06:10 a.m.	09:00 a.m.	:10, :25, :40, :55	15'	07:15 a.m.	09:00 a.m.	:15, :30, :45, :00	
07/09	30'	09:00 a.m.	04:15 p.m.	:00, :30	30'	09:00 a.m.	07:30 a.m.	:00, :30	
Clos	est Public 1	[ransport	Stop	RER C: Versailles Château Rive Gauche, Versailles Chantiers Line N: Versailles Chantiers Line U: Versailles Chantiers					

Line L: Gare de Versailles Rive – Droite



 \mathbf{O}



PARA JUDO **COMPETITION BUS SERVICE**

Route code: TA-004-C **Competition Venue: Champ-de-Mars Arena** Estimated Travel Time: 40 minutes

Date	Fro	_	mpic Villa ort Mall	age	From Champ-de-Mars Arena			
	Frequency	First	Last	Departure time	Frequency	First	Last	Departure time
05/09	30'	07:15 a.m.	01:45 p.m.	:45, :15	30'	12:00 p.m.	09:00 p.m.	:00, :30
06/09	30'	07:15 a.m.	01:45 p.m.	:45, :15	30'	12:00 p.m.	09:00 p.m.	:00, :30
07/09	30'	06:45 a.m.	01:45 p.m.	:45, :15	30'	12:00 p.m.	09:00 p.m.	:00, :30
Closest Public Transport Stop				Metro 8: La Motte Picquet Grenelle Metro 6: La Motte Picquet Grenelle Metro 10: Ségur, La Motte Picquet Grenelle RER C: Champ-de-Mars Tour Eiffel				

TRAINING BUS SERVICE

Route code: TA-107-T Training Venue: Auguste Delaune Sports Park Estimated Travel Time: 20 minutes										
Date		Paralympic V Transport Mal		From Auguste Delaune Sports Park						
	Frequency	First	Last	Frequency	First	Last				
22/08 to	5'	07:00 a.m.	12:00 a.m.	5'	09:15 a.m.	01:30 p.m.				
27/08	5'	02:00 p.m.	07:00 p.m.	5'	04:15 a.m.	08:30 p.m.				
28/08	5'	07:00 a.m.	12:00 p.m.	5'	09:15 a.m.	01:15 p.m.				
_	5'	07:00 a.m.	12:00 p.m.	5'	09:15 a.m.	01:30 p.m.				
29/08 to 07/09	10'	12:00 p.m.	02:00 p.m.	10'	01:30 p.m.	04:20 p.m.				
	5'	02:00 p.m.	07:00 p.m.	5'	04:20 p.m.	08:30 p.m.				
	Closest Publ	ic Transport S	Tram 5: Roger Sémat, Guynemer Metro 13: Saint-Denis Université							



PARA MARATHON **COMPETITION BUS SERVICE**

Para Marathon - Journey from Paralympic Village									
Competition & Training Venue Route Code Estimated Travel Time									
La Courneuve	TA-307-C	20 minutes							
Dedicated bus transfer in line with competition schedule on 06/09 and 08/09, refer to Sport Information Center and Training Session Platform									
Public Transport StopsTram 1: Hôtel de Ville de La CourneuveBus 249: Cimetière de La Courneuve									

Vehicles will operate in line with competition and training schedule. Refer to Sport Information Center for detailed timings.



PARA POWERLIFTING **COMPETITION BUS SERVICE**


Route code: TA-001-C Competition & Training Venue: Porte de La Chapelle Arena Estimated Travel Time: 20 minutes

	From Pa	aralymp	oic Villa	ge Transp	ort Mall	From Porte de La Chapelle Arena				
Date	Frequency	First	Last	Departure time	Additional departures	Frequency	First	Last	Departure time	
04/09	30'	09:55 a.m.	04:25 p.m.	:55, :25		30'	11:30 a.m.	09:30 a.m.	:30, :00	
05/09	30'	09:55 a.m.	04:25 p.m.	:55, :25	10:10 a.m. 11:40 a.m.	30'	11:30 a.m.	09:30 a.m.	:30, :00	
06/09	30'	09:55 a.m.	04:25 p.m.	:55, :25	03:10 p.m. 04:40 p.m.	30'	11:30 a.m.	09:30 a.m.	:30, :00	
07/09	30'	09:55 a.m.	04:25 p.m.	:55, :25		30'	11:30 a.m.	09:30 a.m.	:30, :00	
08/09	30'	06:55 a.m.	01:25 a.m.	:55, :25	07:10 a.m. 08:40 a.m. 12:10 p.m. 01:40 p.m.	30'	08:30 a.m.	06:30 p.m.	:30, :00	
Closest Public Transport Stop			Metro 12: Porte de La Chapelle, Marx Dormoy Metro 4: Porte de Clignancourt RER E: Rosa Parks							



76

 (\mathbf{b})






Route code: TA-O18-C Competition & Training Venue: Vaires-Sur-Marne Nautical Stadium Estimated Travel Time: 60 minutes

Date	Fro		mpic Villa ort Mall	age	From Vaires-Sur-Marne Nautical Stadium				
Date	Frequency	First	Last	Departure time	Frequency	First	Last	Departure time	
22/08	30'	01:00 p.m.	06:00 p.m.	:00, :30	30'	04:00 p.m.	06:30 p.m.	:00, :30	
23/08 to 27/08	30'	06:30 a.m.	12:00 p.m.	:30, :00	30'	10:00 a.m.	03:30 p.m.	:00, :30	
28/08	30'	06:30 a.m.	11:30 a.m.	:30, :00	30'	09:00 a.m.	01:00 p.m.	:00, :30	
29/08	30'	06:30 a.m.	03:00 p.m.	:30, :00	30'	10:00 a.m.	06:00 p.m.	:00, :30	
30/08 to 02/09	15'	06:00 a.m.	03:00 p.m.	:00, :30	15'	10:00 a.m.	06:00 p.m.	:00, :30	
Closest Public Transport Stop			RER E: Chelles Gournay + spectator shuttle Transilien P: Vaires-Torcy + 20min walk						







Route code: TA-006-C **Competition & Training Venue: La Défense Arena** Estimated Travel Time: 35 minutes

Date		Paralympic V Transport Mal		From La Défense Arena			
	Frequency	First	Last	Frequency	First	Last	
24/08 to 27/08	10'	07:05 a.m.	04:25 p.m.	10'	10:00 a.m.	08:00 p.m.	
28/08	10'	06:05 a.m.	09:25 a.m.	10'	10:00 a.m.	01:20 p.m.	
20/00	10'	06:25 a.m.	10:25 a.m.	10'	10:30 a.m.	01:30 p.m.	
29/08	10'	02:25 p.m.	05:55 p.m.	10'	06:30 p.m.	11:00 p.m.	
30/08 to	10'	06:25 a.m.	10:25 a.m.	10'	10:30 a.m.	02:00 p.m.	
07/09	10'	02:25 p.m.	06:55 p.m.	10'	06:30 p.m.	11:00 p.m.	
	Closest Publ	ic Transport S	RER A: Nanterre Préfecture Metro 1: La Défense Line L: La Défense Line U: La Défense RER E: La Défense				

TRAINING BUS SERVICE

Route code: TA-101-T **Training Venue: Aquatics center** Estimated Travel Time: 15 minutes


Date	Fro		mpic Villa ort Mall	ige	From Aquatics Center			
	Frequency	First	Last	Departure time	Frequency	First	Last	Departure time
21/08	15'	12:15 p.m.	05:45 p.m.	:15, :30, :45, :00	15'	02:30 a.m.	08:30 p.m.	:00, :15, :30, :45
22/08 to 23/08	20'	07:15 a.m.	06:00 p.m.	:15, :35, :55	20'	09:30 a.m.	07:30 p.m.	:30, :50, :10
24/08 to 27/08	20'	06:15 a.m.	06:00 p.m.	:15, :35, :55	20'	08:30 a.m.	07:30 p.m.	:30, :50, :10
28/08	20'	06:15 a.m.	10:35 a.m.	:15, :35, :55	20'	08:30 a.m.	12:30 p.m.	:30, :50, :10
29/08 to 06/09	20'	06:15 a.m.	05:55 p.m.	:15, :35, :55	20'	08:30 a.m.	08:30 p.m.	:30, :50, :10

Public Transport Stops

RER D: Stade de France – Saint Denis RER B: La Plaine – Stade de France Metro 13: Saint-Denis Porte de Paris Metro 12: Front Populaire



 (\mathbf{t})





PARA TABLE TENNIS COMPETITION & TRAINING BUS SERVICE

Route code: TA-O14-C **Competition & Training Venue: South Paris Arena 4 Estimated Travel Time: 40 minutes**

Dete	Fro	om Paralyı Transpo	mpic Villa ort Mall	ıge	From South Paris Arena 4			
Date	Frequency	First	Last	Departure time	Frequency	First	Last	Departure time
22/08 to 27/08	15'	08:00 a.m.	05:45 p.m.	:00, :15, :30, :45	15'	10:30 a.m.	08:30 p.m.	:30, :45, :00, :15
28/08	15'	08:00 a.m.	10:45 a.m.	:00, :15, :30, :45	15'	10:30 a.m.	01:15 p.m.	:30, :45, :00, :15
29/08	15'	07:15 a.m.	07:45 p.m.	:15, :30, :45, :00	15'	08:10 a.m.	10:25 p.m.	:10, :25, :40, :55
30/08	15'	07:20 a.m.	08:05 p.m.	:20, :35, :50, :05	15'	08:15 a.m.	11:15 p.m.	:15, :30, :45, :00
31/08 to 01/09	15'	07:20 a.m.	07:05 p.m.	:20, :35, :50, :05	15'	08:15 a.m.	10:30 p.m.	:15, :30, :45, :00
02/09	15'	07:20 a.m.	07:50 p.m.	:20, :35, :50, :05	15'	08:15 a.m.	10:30 p.m.	:15, :30, :45, :00
03/09	15'	07:20 a.m.	07:50 p.m.	:20, :35, :50, :05	15'	08:15 a.m.	10:45 p.m.	:15, :30, :45, :00
04/09	15'	07:20 a.m.	07:50 p.m.	:20, :35, :50, :05	15'	08:15 a.m.	11:15 p.m.	:15, :30, :45, :00
05/09	15'	07:20 a.m.	07:20 p.m.	:20, :35, :50, :05	15'	08:15 a.m.	10:30 p.m.	:15, :30, :45, :00
06/09	15'	07:20 a.m.	07:20 p.m.	:20, :35, :50, :05	15'	08:15 a.m.	10:30 p.m.	:15, :30, :45, :00
07/09 15' 07:20 08:05 a.m. p.m.		:20, :35, :50, :05	15'	08:15 a.m.	11:30 p.m.	:15, :30, :45, :00		
Closest Public Transport Stop			Metro 12: Porte de Versailles T2: Porte de Versailles T32: Despouettes, Georges Brassens					

T3a: Desnouettes, Georges Brassens




PARA TAEKWONDO **COMPETITION & TRAINING BUS SERVICE**

Route code: TA-008-C Competition & Training Venue: Grand Palais Estimated Travel Time: 35 minutes

Date	From Paralympic Village Transport Mall				From Grand Palais				
Duto	Frequency	First	Last	Departure time	Frequency	First	Last	Departure time	
27/08		Fai	miliarization	, please refer	to Sport Infor	mation Cen	ter		
29/08	dedic	ated transfe	er, please re	fer to	60'	10:30 a.m.	08:30 p.m.	:30	
29/08	S	port Inform	ation Cente	r	30'	09:00 p.m.	11:00 p.m.	:00, :30	
30/08	Dedic	ated transf	er, please re	fer to	90'	10:30 a.m.	10:30 p.m.	90'	
	S	port Inform	ation Cente	r	30'	11:00 p.m.	12:30 p.m.	:00, :30	
	30'	30' 07:25 09:55 a.m. a.m. :2							
31/08					90'	10:30 a.m.	09:00 p.m.	90'	
					30'	09:30 p.m.	11:00 p.m.	:30, :00	
Closest Public Transport Stop						o 13: Invali ro 8: Invalic osevelt, Sa	des les int-Philipp		



 \mathbf{O}



PARA TRIATHLON **COMPETITION BUS SERVICE**

Para Triathlon - Journey from Paralympic Village									
ompetition & Training Venue Route Code Estimated Travel Ti									
Pont Alexandre III	TA-306-C	40 minutes							
	n line with competition and familia and 03/09, refer to Sport Informatio								
Public Transport Stops	Metro 8: Metro 13:	nvalides Invalides Invalides nblée Nationale							

TRAINING BUS SERVICE

Route code: TA-107-T Training Venue: Auguste Delaune Sport Park Estimated Travel Time: 20 minutes

Date	Fro		mpic Villa ort Mall	nge	From Auguste Delaune Sport Park			
Date	Frequency	First	Last	Departure time	Frequency	First	Last	Departure time
22/08 to	20'	07:10 a.m.	11:05 a.m.	:10, :30, :50	20'	09:15 a.m.	01:15 p.m.	:15, :35, :55
27/08	20'	03:10 p.m.	06:00 p.m.	:10, :30, :50	20'	04:15 p.m.	07:15 p.m.	:15, :35, :55
28/08	20'	07:10 a.m.	11:05 a.m.	:10, :30, :50	20'	09:15 a.m.	01:15 p.m.	:15, :35, :55
	20'	07:10 a.m.	11:05 a.m.	:10, :30, :50	20'	09:15 a.m.	01:15 p.m.	:15, :35, :55
29/08 to 02/09		11:05 a.m.	02:20 p.m.	:05, :35	30'	01:15 p.m.	04:15 p.m.	:15, :35, :55
	20'	03:10 p.m.	06:00 p.m.	:10, :30, :50	20'	04:15 p.m.	07:15 p.m.	:15, :35, :55
Closest Public Transport Stop				Tram 5: Rog Metro 13: S	• •	•		


TRAINING BUS SERVICE

Route code: TA-101-T Training Venue: Aquatics Center Estimated Travel Time: 15 minutes

Date		Paralympic V Transport Mal		From Aquatics Center			
	Frequency	First	Last	Frequency	First	Last	
22/08 to 23/08	20'	07:15 a.m.	05:55 p.m.	20'	08:30 a.m.	07:30 p.m.	
24/08 to 27/08	20'	06:15 a.m.	05:55 p.m.)5:55 p.m. 20'		07:30 p.m.	
28/08	20'	06:15 a.m.	10:35 a.m.	20'	08:30 a.m.	12:30 p.m.	
29/08 to 02/09	20'	06:15 a.m.	05:55 p.m.	20'	08:30 a.m.	08:30 p.m.	
	Public Tra	ansport Stops	RER D: Stade de France – Saint Denis RER B: La Plaine – Stade de France Metro 13: Saint- Denis Porte de Paris Metro 12: Front Populaire				


TRAINING BUS SERVICE

Para Triathlon - Journey from Paralympic Village								
Competition & Training Venue Route Code Estimated Travel Time								
Vincennes Cycling Ring	TA-114-T	40 minutes						
Dedicated bus transfer in line with training schedule between 22/08 and 03/09, refer to Sport Information Center and Training Session Platform								
Public Transport Stops	Public Transport Stops Metro 1: Château de Vincennes							





 (\mathbf{t})





Sitting Volleyball - Journey from Paralymp									
Competition & Training Venue	ompetition & Training Venue Route Code								
North Paris Arena	North Paris Arena TA-304-C								
	Dedicated bus transfer in line with competition and familiarisat between 26/08 and 07/09, refer to Sport Information Ce								
Public Transport StopsRER B: Parc des									

Team vehicles will operate in line with team's competition and training schedule. Teams can refer to Sport Information Center & Booking Training Session Platform for detailed timings.



WHEELCHAIR BASKETBALL COMPETITION BUS SERVICE

Wheelchair Basketl	ball - Journey from Para	ly
Competition Venue	Route Code	
Bercy Arena	TA-300-C	
	n line with competition and familiar and 08/09, refer to Sport Informatio	
Public Transport Stops	Metro 6: Bercy Metro 14: Bercy RER A: Ga	y, Ga

Team vehicles will operate in line with team's competition and training schedule. Teams can refer to Sport Information Center & Booking Training Session Platform for detailed timings.

:40

a.m.

p.m.

08:25 a.m.



bic Village

Estimated Travel Time

30 minutes

tion schedule enter

Expositions

mpic Village

Estimated Travel Time

35 minutes

tion schedule enter

Dugommier Gare de Lyon de Lyon



WHEELCHAIR FENCING **COMPETITION BUS SERVICE**

Route code: TA-OO8-C Training Venue: Grand Palais Estimated Travel Time: 35 minutes										
Date		Paralyı Transpo				Fron	n Grano	l Palais		
Pulo	Frequency	First	Last	Departure time	Frequency	First	Last	Departure time	Additional departures	
02/09		Dedicat	ed transf	ers for famili	arization, refe	er to Spor	t Informa	tion Center		
03/09	30'	09:15 a.m.	12:15 p.m.	:15, :45	30'	02:00 p.m.	01:00 a.m.	:00, :30	9:30 a.m. 10:00 a.m. 10:30 a.m.	
04/09	30'	05:15 a.m.	08:45 a.m.	:15, :45	30'	10:00 a.m.	12:30 p.m.	:00, :30	05:30 a.m. 06:00 a.m. 06:30 a.m.	
05/09	20'	06:15 a.m.	10:45 p.m.	:15, :35, :55	20'	12:00 p.m.	12:40 a.m.	:00, :20, :40	06:25 a.m. 08:25 a.m.	
06/09	30'	05:15 a.m.	08:45 p.m.	:15, :45	30'	10:00 a.m.	12:30 a.m.	:00, :30	05:30 a.m. 06:00 a.m. 06:30 a.m.	
07/09	20'	06:15 a m	10:45 n m	:15, :35,	20'	12:00 p.m	12:40 a m	:00, :20, :40	06:25 a.m. 08:25 a.m.	

Metro 1: Franklin D. Roosevelt, Georges V Metro 13: Invalides **Closest Public Transport Stop Metro 8: Invalides** Metro 9: Franklin D. Roosevelt, Saint-Philippe du Roule RER C: Invalides, Pont de l'Alma


:55

a.m.

p.m.



 \mathbf{O}



WHEELCHAIR RUGBY Rat **COMPETITION & TRAINING BUS SERVICE**

Wheelchair Rugb	y – Journey from Paraly	mŗ
Competition & Training Venue	Route Code	
Champ-de-Mars Arena	TA-303-C	
	rmation Center and Training schedule	
Public Transport Stops	Metro 8: La Motte Metro 6: La Motte Metro 10: Ségur, La M RER C: Champ-de	Pic otte

Team vehicles will operate in line with team's competition and training schedule. Teams can refer to Sport Information Center & Booking Training Session Platform for detailed timings.



pic Village

Estimated Travel Time

40 minutes

etween 22/08 and 02/09, latform

icquet Grenelle cquet Grenelle te Picquet Grenelle lars Tour Eiffel



WHEELCHAIR TENNIS **COMPETITION & TRAINING BUS SERVICE**


Route code: TA-013-C Competition & Training Venue: Roland-Carros Stadium Estimated Travel Time: 35 minutes

Date	Fro		mpic Villa ort Mall	ige	From Roland-Garros Stadium			
Date	Frequency	vency First L		Departure time	Frequency	First	Last	Departure time
23/08 to	15'	07:25 a.m.	11:55 a.m.	:25, :40, :55, :05	30'	10:30 a.m.	02:00 p.m.	:30, :00
25/08	30'	11:55 a.m.	03:25 p.m.	:55, :25	15'	02:00 p.m.	06:30 p.m.	:00, :15, :30, :45
26/08 to	15'	07:25 a.m.	11:55 a.m.	:25, :40, :55, :05	30'	10:30 a.m.	02:00 p.m.	:30, :00
27/08	30'	11:55 a.m.	04:55 p.m.	:55, :25	15'	02:00 p.m.	08:30 p.m.	:00, :15, :30, :45
28/08	15'	06:45 a.m.	11:00 a.m.	:45, :00, :15, :30	15'	10:30 a.m.	01:00 p.m.	:30, :45, :00, :15
29/08	15'	07:25 a.m.	11:55 a.m.	:25, :40, :55, :05	30'	10:30 a.m.	02:00 p.m.	:30, :00
25/08	30'	11:55 a.m.	04:55 p.m.	:55, :25,	15'	02:00 p.m.	08:30 p.m.	:00, :15, :30, :45
	15'	06:45 a.m.	12:00 p.m.	:45, :05, :25, :40	30'	10:00 a.m.	02:00 p.m.	:30, :00
30/08 to 05/09	30'	12:00 p.m.	05:00 p.m.	:00, :30	15'	02:00 p.m.	08:00 p.m.	:00, :15, :30, :45
					30'	08:00 p.m.	10:00 p.m.	:00, :30
06/09 to	15'	07:45 a.m.	10:45 a.m.	:45, :05, :25, :40				
07/09	30'	10:45 a.m.	03:15 p.m.	:45, :15	30'	10:00 a.m.	08:30 p.m.	:00, :30
Clos	est Public 1	Fransport	Stop			0: Porte d'A Iichel-Ange		



ि

 \mathbf{C}



10.2 TA SERVICES IN CHATEAUROUX



SHOOTING PARA SPORT

COMPETITION & TRAINING BUS SERVICE

Route code: TA-415-C **Competition & Training Venue: Chateauroux Shooting Center Estimated Travel Time: 8 minutes**

Date	From Paralympic Village CTX PESI Transport Mall		From Chateauroux Shooting Center			Date	From Paralympic Village CTX PESI Transport Mall			From Chateauroux Shooting Center							
Date	Frequency	First	Last	Departure time	Frequency	First	Last	Departure time	Date	Frequency	First	Last	Departure time	Frequency	First	Last	Departure time
21/08	15'	10:00 a.m.	04:45 p.m.	:00, :15, :30, :45	15'	08:00 a.m.	05:30 p.m.	:00, :15, :30, :45	02/09	15'	07:50 a.m.	05:50 p.m.	:50, :05, :20, :35	15'	08:00 a.m.	07:00 p.m.	:00, :15, :30, :45
22/08	15'	07:50 a.m.	04:45 p.m.	:50, :05, :20, :35	15'	08:00 a.m.	05:30 p.m.	:00, :15, :30, :45	03/09	15'	07:50 a.m.	05:20 p.m.	:50, :05, :20, :35	15'	08:00 a.m.	06:30 p.m.	:00, :15, :30, :45
23/08	15'	07:50 a.m.	04:45 p.m.	:50, :05, :20, :35	15'	08:00 a.m.	05:30 p.m.	:00, :15, :30, :45	04/09	15'	07:50 a.m.	03:50 p.m.	:50, :05, :20, :35	15'	08:00 a.m.	05:00 p.m.	:00, :15, :30, :45
24/08	15'	07:50 a.m.	05:15 p.m.	:50, :05, :20, :35	15'	08:00 a.m.	05:30 p.m.	:00, :15, :30, :45	05/09	15'	07:50 a.m.	12:35 p.m.	:50, :05, :20, :35	15'	08:00 a.m.	01:45 p.m.	:00, :15, :30, :45
25/08	15'	07:50 a.m.	05:15 p.m.	:50, :05, :20, :35	15'	08:00 a.m.	05:30 p.m.	:00, :15, :30, :45	06/09	15'	09:20 a.m.	12:35 p.m.	:20, :35, :50, :05	15'	09:30 a.m.	01:45 p.m.	:30, :45, :00, :15
26/08	15'	07:50 a.m.	05:45 p.m.	:50, :05, :20, :35	15'	08:00 a.m.	06:00 p.m.	:00, :15, :30, :45	Clos	sest Public 1	[ransport	Stop	Bus	line 5: Cité de	s Jardins, J	oseph Rou	sseau
27/08	15'	07:50 a.m.	05:15 p.m.	:50, :05, :20, :35	15'	08:00 a.m.	05:30 p.m.	:00, :15, :30, :45									
28/08	15'	07:50 a.m.	12:45 p.m.	:50, :05, :20, :35	15'	08:00 a.m.	01:00 p.m.	:00, :15, :30, :45									
29/08	15'	08:15 a.m.	06:30 p.m.	:15, :30, :45, :00	15'	08:30 a.m.	06:45 p.m.	:30, :45, :00, :15									
30/08	15'	07:10 a.m.	06:30 p.m.	:10, :25, :40, :55	15'	07:30 a.m.	06:45 p.m.	:30, :45, :00, :15									
31/08	15'	07:50 a.m.	04:45 p.m.	:50, :05, :20, :35	15'	08:00 a.m.	05:00 p.m.	:00, :15, :30, :45									
01/09	15'	07:50 a.m.	03:50 p.m.	:50, :05, :20, :35	15'	08:00 a.m.	05:00 p.m.	:00, :15, :30, :45									

Route code: TA-415-C
Competition & Training Venue: Chateauroux Shooting Center
Estimated Travel Time: 8 minutes







11.2 TX services \rightarrow 11.५ Taxi →



FLEET SERVICES FOR NPCS | TRANSPORT GUIDE

FLEET SERVICES FOR NPC5

11.1 NPC self drive services \rightarrow

- 11.3 Fleet call center \rightarrow



84

 \mathbf{O}

11.1 NPC SELF DRIVE SERVICES

11.1.1 NPC DEDICATED VEHICLES

Paris 2024 will provide NPCs with dedicated vehicles. These vehicles will not be provided with any drivers, they will be self-driven by NPCs. NPC Assistants can drive but this must not be their main mission and they must not drive to Châteauroux. They can drive up to 3 hours per day. To drive NPC assistants need to meet the requirements stated in section 11.1.8. It is however not guaranteed that all NPC assistants will have a driving license. NPC vehicles can go to Châteauroux but not driven by NPC Assistants.

Paris 2024 will provide 2 driver accreditations per dedicated vehicle, rate card vehicle, and cycling vehicle if needed. NPC Driver Accreditation Applications need to be submitted before June 28th 2024. P3 and P6 parkings are located outside venue security perimeter (except P3 or RGA, SP4 and SP6). Drivers will therefore be able to access them without accreditation except for P3 RGA/SP4/SP6 as parkings are inside venue security perimeter, drivers will have to be accredited. NPCs that avec requested for additional driver accreditations will need to return all additional Public Transport TP cards before 28/08 or they will be invoiced of the price of 88,40€ per card.

These vehicles will be provided with a P3 VAPP enabling parking at Paralympic Villages and on every competition venue (on a first come first served basis). VAPP must be displayed properly on vehicles. All vehicles on parkings must display the appropriate VAPP in the lower right-hand side of the vehicle windshield. These vehicles will also be equipped with the Paralympic Route Network Registration sticker.

The following table shows how many vehicles will be allocated to NPCs depending on delegation size.

Delegation size	Number of Yaris cross	Number of Corolla	Number of Pro Ace	Total Number of NPC vehicles
1 to 10	0	1	0	1
11 to 50	0	1	1	2
51 to 100	0	2	1	3
101 to 200	1	2	1	4
201 to 300	2	2	1	5
301 to 400	3	2	1	6
401+	3	3	1	7

* NPCs had the possibility to exchange the standard station wagon (delegation under 10pax) or van (delegation over 10 PAX) they are allocated against and accessible van. This request had to be confirmed at Pre-DRM.

TOYOTA YARIS CROSS



- Dimensions (LxWxH) : 4180X1765x1595
- Hybdrid (fuel)
- 5 seats
- Trunk Capacity VDA (L): 320-397 1038-1097




















2 Δ G



TOYOTA COROLLA



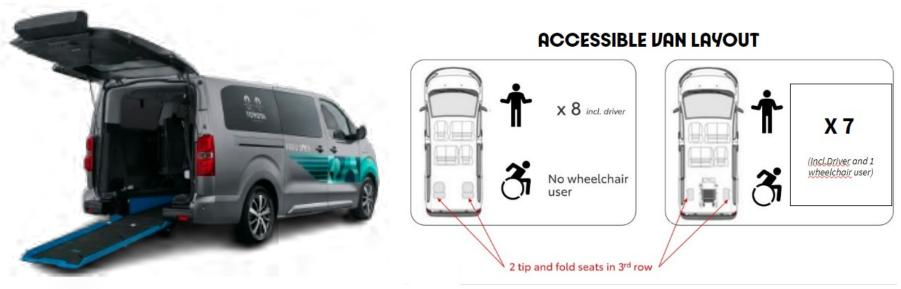
- Dimensions (l 4650x1790x14
- Hybrid (fuel)
- 5 seats
- Trunk capacity

TOYOTA VAN PROACE



- Dimensions (L 5309x1920x18
- Electric
- 8 seats
- Trunk capacity

TOYOTA VAN PROACE



	Each dedicated vehicle contains the following:					
	→ Car navigation system (GPS)					
LxWxH)	Vehicle insurance (refer to section 11.1.4)					
460	→ Fleet user's guide (in French and English) that will be accessible through a QR code in each vehicle (as well as the vehicle manual)					
ty VDA (L) : 313-1606	→ Multifunctional card for vehicles usage (available also for own vehicles which will be in exchange of Dedicated vehicles provided by Paris 2024).					
	Vehicle Access and Parking Permit (VAPPs)					
	Yellow vest, accident report, warning triangle, first aid kit, tipre puncture kit					
	PRN Registration sticker					
LxWxH):	Paris 2024 will provide multifunctional cards to NPCs to:					
899	Refuel (limited to 70L per day per vehicle) in official supplier's stations					
	Recharging outside of PLV Parkings					
	→ Wash vehicles					
ty VDA (L) : 912-2787	One multifunctional card per dedicated vehicle will be given.					
	Daris 2024 will also provide NDCs with an Izivia card anabling recharging of					

Paris 2024 will also provide NPCs with an Izivia card enabling recharging of electric vehicles at PLV parkings. One Izivia card will be given per electric vehicle.

Charging points will be provided to NPCs on both of Paralympic Village parkings, they will be reserved for electric vehicles but they will not be allocated to one NPC. NOCs can park at any charging point to recharge their electric vehicles. Vehicles can take up to 7h30min tu charge depending on charging level.

No charging points will be provided at Châteauroux Village. Stakeholders will need to use public charging points that will be shared with the general public.





NPCs can download Izivia App to view all charging points. Charging points can also be found here : Toyota Charging Network interactive map (<u>https://www.toyota-charging-network.eu/web/fr/toyota-fr/map</u>).

NPCs will be able to request a child seat at the fleet office if needed.

The following mobility accessories will be available in dedicated vehicles

- → Roof strap : in all vans and accessible vans
- → Assist grip : in all vans
- → Assist strap : in all yarris and corolla
- → Seatbelt pad : in all vans and accessible vans
- → Swivel cushion : in all accessible vans

NPCs can also receive TX upgrade cards by giving back up to 2 dedicated vehicles. TX Upgrade cards may be used within the same NPC and are not transferable to other NPCs.

In exchange of a dedicated vehicles, the following options were available:

- → 2 TX upgrade passes in exchange for 1 van.
- → 1 TX upgrade pass in exchange for 1 SUV or station wagon.

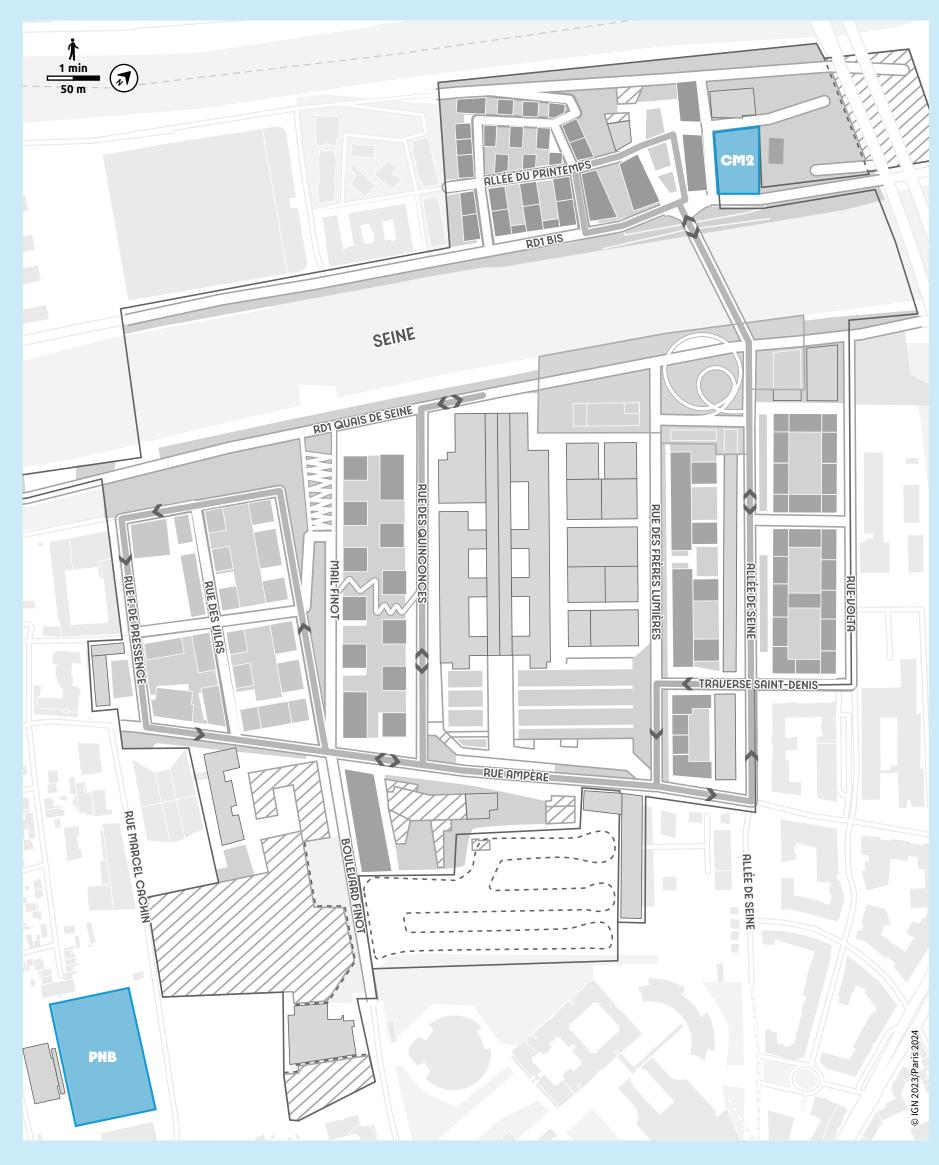
Parkings:

There will be two parkings at PLV for NPCs, accessible with P3 VLV and P6 VLV VAPPs : Pablo Neruda (PBN) & Centrale de Mobilité (CM2).


Collect and Return of vehicles :

NPCs have been asked to nominate a fleet representative: legal representative or any appointed person with a valid driving licence to manage vehicles. All vehicles will be registered in their name.

Parking Locations at PLV







Fleet representative will be asked to nominate collect and return driver, who will have to fill in pre-registration form and pick a collection slot (form must be filled in at least 24 hours before collection day). Collect and return driver will then receive all details to access right parking and collect vehicles.

Vehicles will be able to be collected, after the FDRM starting from 18 August between 07:00 a.m. to 09:00 p.m.

Vehicles should be returned before 10th September (village closing date) between 07:00 a.m. and 09:00 p.m. (06:00 p.m. on 10th September).

The same process will apply for vehicles collected in Châteauroux. NPCs that have requested to have vehicle delivered in Châteauroux will have to collect them at the competition venue. Vehicles collected in Châteauroux have to be returned at Châteauroux or at PLV.

Cycling Vehicles:

Cycling vehicles (Corollas Touring Sports, hybrid), with roof rack for 7 bikes (Thule brand) and radios will be provided to NPCs with athletes participating in cycling road races, in addition to the number of vehicles allocated by team size in the previous table. NPCs that have 2 athletes competing in the same time trial race will be receiving two vehicles for that race only.

Cycling vehicles will be collected at the same times as dedicated vehicles, however some NPCs will be asked to share vehicles on the Field Of Play (FOP) during road races as a limited number of vehicles can used the FOP.

Cycling vehicles are self-driven only and the driver must have the UCI license during the competition on the field of play. Vehicles and keys will be managed by their respective NPC. As part of the official Paris 2024 fleet, vehicles will be provided with multifunctional card paid by the OCOG, insurance and VAPPs (non transferable P3 CYC). These vehicles will be branded by Toyota. The VAPPs will remain active post end of competition.


NPCs competing in road cycling will receive a P6 CYC VAPPs for their cycling technical vehicle. These VAPPs can be collected at NCS Services Center after completion of FDRM. Technical vehicles must not exceed $9m^3$ (5, 04 l x 2,47 L).

This fleet will delt by Cycling Team and Competition Delivery Entity. Please refer to Cycling guide for more information.

Branding on NPC own vehicles:

During the Games, if the NPC brings their own vehicles, they are encouraged to use TOYOTA vehicles. Although other vehicles can access the venues, they cannot have any form of additional manufacturer branding (other than standard manufacturer marks) or any other advertising. If this rule is violated, Paris 2024 may require that branding is covered up at NPCs own cost or that the vehicle is moved. NPCs may use their emblem and country/territory names on TOYOTA vehicles (either their own or provided by Paris 2024). In that case, the NPC's emblem should not be put adjacent to the car maker logo to avoid advertising direct association. For all other vehicles, NPCs may only use the name of their country/territory.





NPC will be able to fix stickers and decals on the rear door glasses, rear quarter glasses and back window. Affixing stickers/decals on the windscreen, front door glasses and vehicle body is not allowed. Magnetic stickers may be put on the vehicle body except on the Toyota's design. Flags may be clipped on only the rear door glasses under the conditions outlined below. NPC Cycling vehicles will be covered with country flags provided by Paris 2024. If NPC wishes to attach the flag(s) to its dedicated vehicle(s), a flag must meet the following requirements that have been confirmed by French law:

- → The dimension of a flag must not exceed 500 mm (width) x 400 mm (height)
- → The length of a flagpole with window clip must not exceed 500 mm
- → The top of a flagpole must not exceed the vehicle width and length
- → A flag must be adequately durable (designed to be flown at up to 100km/h)
- → A flagpole must not be sharp-edged

No glue or duct tape must be used to attach a flag. Up to 4 flags per vehicle are allowed.

- NPCs must not open the window with a flag attached while driving.
- NPCs can also add National Federations names & Sport symbol on a vehicle but no sponsors must be visible.
- All potential damages to the body of the vehicle caused by branding installation will have to be covered by the NPC.

11.1.2 NPC RATE CARD VEHICLES & VAPPS

Paralympic Village


NPCs that have ordered Rate Card vehicles should pick them up at one of the two Fleet Offices located at each one of PLV parkings from 18/08 (unless agreed otherwise through a Non-Standard Request and after validation of Rate Card coordinator). End or rental period is the September 10th. The return location will be the same as for collection.

NPCs must make sure they have identified a Rate Card Fleet Representative before the 10th June 2024. They have received the online form by email. Prior to Rate Card vehicles collection, NPCs must nominate collect and return driver(s) for their Rate Card vehicles. He/she can be the same person as for dedicated vehicles. They will identify the collect and return driver(s) via an online form that the Fleet Representative will receive.

Each Rate Card vehicle contains the following:

- \rightarrow Vehicle insurance and papers;
- → Rate Card user's guide (in French & English) that will be accessible through a QR code in each vehicle (as well as the vehicle manual).
- → Yellow vest, accident report, warning triangle





Electric vehicles charging:

On Village depot or outside, recharging of Rate Card electric vehicles will be at NPC's expense.

→ NPCs will have access to electric recharging stations at the Village via Izivia charging points. Specific directional signage will be placed on depot to guide the drivers to the charging stations.

Outside the Village, stakeholders are free to use the existing recharging network for their electric vehicles. The list of available charging points can be found on the Toyota Charging Network interactive map (<u>https://www.toyota-charging-</u> network.eu/web/fr/toyota-fr/map).

How to charge a vehicle at an Izivia charging point?

Use the Izivia "Paynow" Solution:

- → Using their smartphone, the stakeholder can scan the QR code available on the charging point.
- → They need to follow these steps to launch a charge:
 - With the smartphone's geolocation turned on, they will be able to visualize the nearest charging points.
 - Alternatively, they can enter the code displayed on the charging point.
- → Enter their email for the receipt and input credit card details: A bank card imprint of 50€ is temporarily taken. Once the charge is completed, the stakeholder will only be debited for the actual cost of the charge, and the imprint will be released. Depending on banks, the release may take a few days. Launching a charge via the Izivia app and your dematerialized pass will not require any imprint.

- → If the stakeholder encounters any issues with the solution, they can call the Izivia client hotline at +33972668001 or email service-<u>client@izivia.com</u>.
- \rightarrow For any questions or further details, please refer to Izivia's Q&A here.
- → Stakeholders can, of course, access the national electric charging points network.

Rate Card VAPP's

NPCs that have ordered rate card RTC VAPPs can pick them up at NPC Services Center Rate Card desk from 18/08.

With the Rate Card VAPP's – stakeholders will beneficiate of GPS Navigation App (GPS Accred App) – please refer to <u>11.1.5</u> below. 1 VAPP will give access to two app licenses.



 \mathbf{O}



Rate Card VAPPs vary in access to venues rights but offers access to P6 car parks or CIR load zones which are outside the security perimeter of the venues, the VAPP will also grant access to the PRN, it is important to note that to ensure validity of the VAPP the vehicle plate number will have to be registered.

Vehicle's models and plate numbers will be confirmed during vehicle's collection only. For further information about VAPPs and vehicle registration, please refer to the Paralympic Games Vehicle Access and/or Parking Permit (VAPP) Guide (May 2024).

For parking height restrictions and location please refer to <u>section 11.1.8</u>.

Please note that VAPPs must be properly displayed (in the lower right-hand side of the vehicle windscreen) to be valid. Please be advised that a VAPP does not guarantee a parking space in case the designated parking lot if full.

Paris 2024 will carry out random checks in the car parks and reserves the right to remove any vehicles found to be in an irregular situation (vehicle parked in the car park without a VAPP)

Châteauroux

NPCs that have requested that a rate card vehicle is delivered directly in a Châteauroux will be able to pick it up at Rental agency. Rate Card team will get in touch and share pick up address with concerned NPCs.

NPCs that have previously requested to collect P6 CTX Rate Card VAPP in Châteauroux will be able to do so at Châteauroux Train Station (3 place de la gare 36000 Châteauroux, Paris 2024 Transport desk). It is not possible to do this request anymore. If it has not been done, VAPPs will have to be collected at Paralympic Village.

11.1.3 FLEET OFFICE


Provided Services:

- → Fleet support
- → Assistance
- → Insurance Support
- → Fines management support
- → Transport Information
- → General Depot Information

Operating Hours:

18/08 to 10/09 from 7:00 a.m. to 9:00 p.m..





11.1.4 FINE MANAGEMENT

The distribution of the receipt and payment of fines is a

Véhicles	Fines type	Receiver of the fine	Payer of the fine		
Dedicated vehicles	1 st class fines All other fines	Toyota	Paris 2024 will report the representative of the offendi And after receiving the fine, representative (or the per responsible for the fines man depending on internal stak organization) will have the p to identify the car driver committed the infracti		
Rate Card vehicles	1 st class fines	ECF> P24 > Stakeholder	Fleet Representative or the who has been denounced I Representative		
	Other class fines	Provider > Stakeholder	Fleet Representative or the who has been denounced I Representative		

as	fo	llo	NS:
45	10		•

e fleet ing driver. , the Fleet erson nagement keholder possibility r who tion.

ne driver by fleet

e driver by fleet

Fines Type	Traffic Violation					
1 st class	Non-compliance with parking regulations					
2 nd class	No use of indicator Non-payment of toll road Lack of insurance certificate					
3 rd class	Speeding (<20km/h over limit, for limit at maximum 50km/h) Non compliant braking device					
4 th class	Use of phone while driving Driving on emergency lane No seat belt Refusal of priority No stopping at red light or at a stop Driving under influence of alcohol Speeding (<50km/h over limit) Lack of registration certificate					
5 th class	Speeding (>50km/h over limit)					

List is non-exhaustive. Full list can be found here https://www.securiteroutiere.gouv.fr/reglementation-liee-la-route/regles-de-circulation-etinfractions-routieres/infractions-et-classes.







French law stipulates a period of 45 days for the payment of a fine, in the case of non-payment, a surcharge will apply depending the gravity of the violation. Please refer to the following table for details:

	Reduced Fine	Fixed Fine	Increased Fine	Maximum fine price
Time	<15 days	<45 days	> 45 days	
2 nd class	22€	35€	75€	150€
3 rd class	45€	68€	180€	450€
4 th class	90€	135€	375€	750€
5 th class	/	/	/	1500€

Compliance with parking regulations and speed limits is the responsibility of the driver. Any costs incurred as a result of violations of these rules are the responsibility of the stakeholder, in particular impound fees, which may include:

- \rightarrow Vehicle collection costs,
- \rightarrow Daily storage charges,
- → Any fines for offences committed (illegal or dangerous parking, etc.).

11.1.5 INSURANCE AND ASSISTANCE

All fleet Vehicles provided by Paris 2024 are covered by automobile insurance policy in accordance with current French legislation.

You will find below a description of the contract guarantees subscribed:

1. Liability coverage

This coverage is mandatory in France.

The purpose of this coverage is to repair the damages such as bodily injury, material, immaterial caused to third party (including passengers) during an accident involving the insured vehicule. The amount of this coverage is unlimited for bodily injury. It is limited to 100 million euros for property damage.

2. Driver's coverage

The purpose of this coverage is to compensate bodily injuries suffered by the driver of the insured vehicle responsible for the accident.


This coverage may be implemented in case of death or if the rate of harm to physical and psychological integrity is greater than 10%. It is limited to 600 000€ per claim.

3. Vehicle coverages

The purpose of these coverage is to repair damage suffered by the insured Vehicle during an accident in particular in the event of:

- → Natural disasters
- → Climate events
- → Glass breakage (windshield, rear window, side windows, etc.)
- → Fire/explosion/attack
- → Theft: the application of this cover is subject to a complaint being filed by Paris 2024 upon receipt of the detailed and substantiated declaration from the driver in charge of the Vehicle at the time of the facts.





4. Additional coverages

In addition to the aforementioned coverages, Insurance provides with additional coverages such as coverage for the effects and personal belongings of the driver and the passengers transported as well as the equipment and goods transported that would be damaged in an accident.

These coverages are limited to 3 000€ per event.

5. Exclusions

Examples of things for which insurance does not pay out:

- → Intentional damage and/or injuries
- → Damage only to tyres, such as a blowout or a flat.
- → Any item or accessory that is not fixed to the vehicle.

6. Vehicle assistance in the event of an accident or breakdown

First step

In the event of a breakdown or accident, priority is to ensure the safety of clients and driver by moving, where feasible, the vehicle to a safe location and, where necessary call emergency services. If the vehicle cannot be moved move the clients to a safe location, secure the area of the vehicle by placing a warning triangle and

ensure that high-viz vest is worn. If required alert the emergency services: dial 112.

Assistance

The driver must contact the assistance service as soon as possible by telephone at the number on the insurance certificate, in order to obtain technical assistance (towing, breakdown service, etc.) and to continue the journey.

Tel: 01 40 25 19 01 (24/24 and 7/7)

Before taking any initiative or incurring any expense, it is imperative to obtain AWP's (Allianz World Partner) prior agreement by calling the number above (no treatment without prior call).

If the vehicle needs to be towed, taxi will be provided by the assistance to allow driver and/or passenger to reach out the destination.

On the first call, you must state:

- → The precise location of the Vehicle
- → A telephone number where you can be reached
- → The Vehicle Registration number
- → Your address
- → The contract number (optional)

Administrative formalities:

→ Systematically complete a joint report (a blank report can be found into the glove box of each

Vehicle and accompanied by an explanatory document) in the event of an accident

- → Inform Paris 2024 as soon as possible (48 hours maximum, and 12 hours in case of theft of the Vehicle) via the Incident Report and by contacting the Paris 2024 Fleet Office
- → Complete an incident report

11.1.6 GPS NAVIGATION MOBILE APP

NPC Self-drivers from the official fleet will have access to Paris 2024 GPS Navigation Mobile App named: GPS Accred App, that will be made available in July 2024. This app will reflect real time traffic on and off the Paralympic Route Network, road closures and will showcase venue parking and load zones. Drivers will be able to follow fastest journey from point A to point B. The app will be available on iOS and Android from July 2024, and must be activated with licence key. Each licence can activate one device.

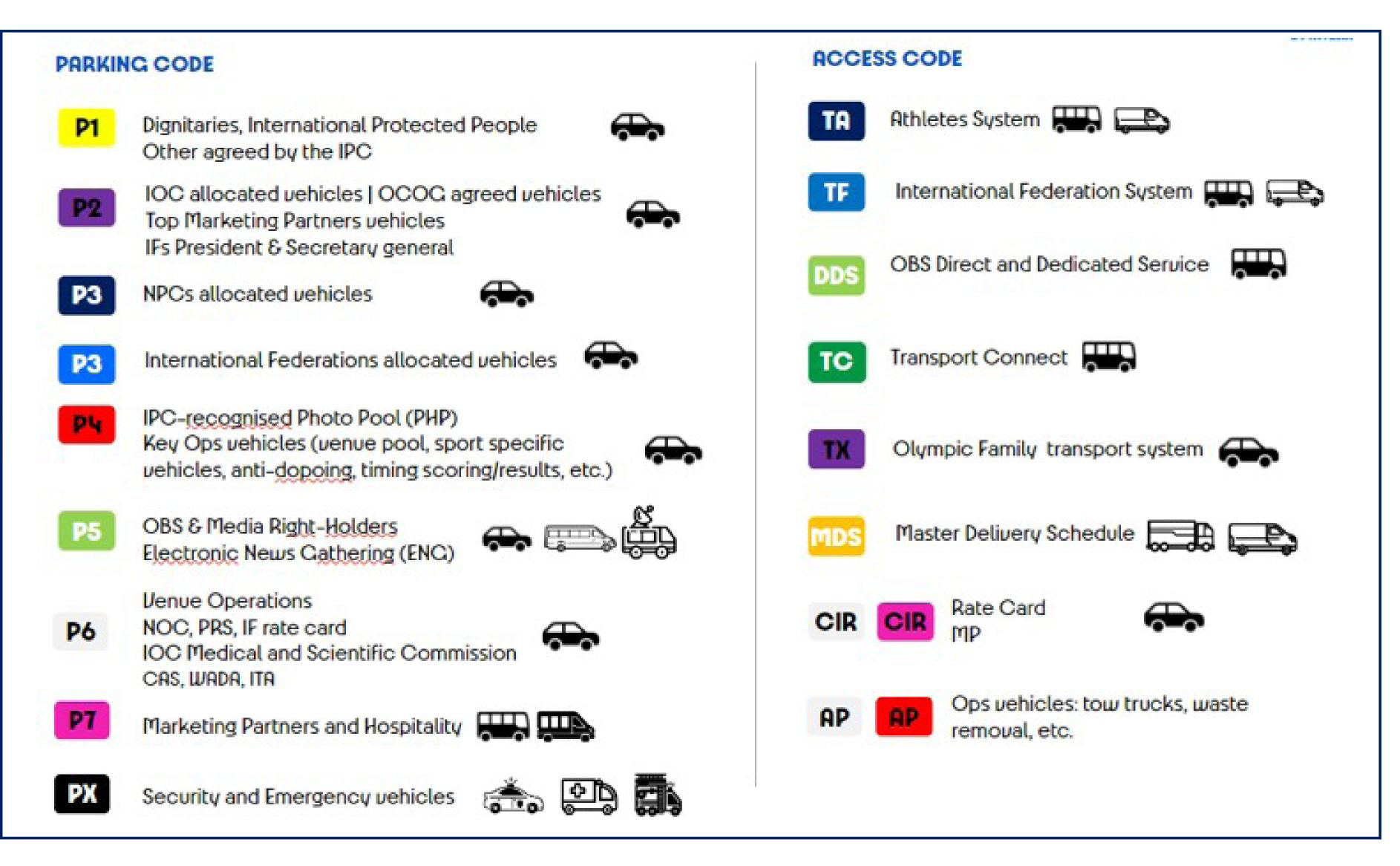
2 License Keys per P3/P6/CIR VAPP will be distributed. A license key can only be activated on one device. Transport Contact in NPC will be receiving a list of license codes equal to 2 times the number of vapps they are receiving.

Please refer to Paris 2024 GPS Navigation mobile app guide for more information.






11.1.7 *VAPPS*







11.1.8 VEHICLE REGISTRATION

NPC dedicated vehicles: vehicles will be delivered with the P3 VAPPs sticked inside the vehicles.

P3 and P6 VAPPS are all transferable multiple times between all registered vehicles of one NPC (except for P3 CYC VAPP that are non-transferable). A quota has been established of maximum three registered vehicles per transferable VAPP. This rule helps keep track of VAPPed vehicles and makes it easier to enforce the VAPP policy. For instance, if a NPC has 10 VAPPs, they can register up to 30 vehicles (dedicated and rate card vehicles included) with each VAPP transferable unlimited times among any of those 30 registered vehicles.

VAPPs should be always displayed clearly in the vehicle windshield. Possession of a VAPP is not sufficient to gain access to Paralympic lanes. NPCs must register the vehicle details, as well as having a VAPP, in order to access the Paralympic lanes. This will be monitored by Prefecture de Police cameras and Police on the ground. Unregistered vehicles and/or without a VAPP will receive a fine.

NPCs will receive pre-defined Vehicle Registration form that shall be submitted by e-mail to <u>vapp@paris2024.org</u> copying the NPC Relations representative. One form will be to fill out per NPC.

Registration procedure requires at least the following information:

- → Responsible Organization;
- → VAPP serial numbers;
- → Parking/access code;
- \rightarrow Vehicle plate numbers;
- \rightarrow Country of vehicle registration;
- \rightarrow Vehicle brand and model;
- \rightarrow Vehicle type.

If any changes to the fleet are needed to be submitted during the period of VAPPs usage, Stakeholders should submit the same Vehicle Registration Form with the information listed above, but with changes marked.

Lost VAPP will not be replaced.


A lost, damaged, or stolen VAPP could cause serious security issues and could also potentially compromise the operations and the Event. They must be reported immediately to Paris 2024 VAPPs Office. The VAPP serial number must be provided along with an appropriate explanation via email to vapp@paris2024.org.

A stolen VAPP may be reissued, if a police report indicating the VAPP serial number of the stolen VAPP are submitted to the VAPP Office by mail. All VAPPs will have a unique serial number that distinguishes each permit. It can be found at the bottom of the VAPP.

If a VAPP is damaged, it must be returned to the Services Center before a replacement VAPP can be issued.

NPCs can refer to Paralympic Games Vehicle Access and/or Parking Permit (VAPP) Guide for more information.





11.1.9 DRIVING IN FRANCE

11.1.9.1 LOW EMISSION ZONE

In France, Low Emission Zones (LEZs) are a type of environmental policy implemented to improve air quality and reduce pollution levels, particular in urban areas.

Its principle is to limit the circulation of the vehicles that produce high leve of emissions within a defined perimeter and according to determined time slots, by decision of the communities concerned. In France, the LEZs are controlled with the Crit'Air sticker system.

Official fleet (dedicated vehicles, rate card vehicles) will be provided with Low Emission Zone stickers (mandatory in France).

Any NPC wishing to access the low emission zones with a non-Paris 2024 vehicle will be liable for the low emission charge and/or any associated fines.

NPCs bringing own vehicles to the Paralympic Games have to request Crit'air stickets for these vehicles according to the procedure specified below.

Crit'air stickers can be ordered here: <u>https://www.certificat-air.gouv.fr/</u> <u>certificat</u>. The cost of this sticker is 3,11 € + 1,50 € postage outside France (i.e. 4,61 € per vehicle). Penalties for vehicles without crit'air stickers and/or not respecting previous regulations are a 3rd-class fine for light vehicles (a simple fine of €68) and a 4th-class fine for heavy goods vehicles (a simple fine of €135).


Crit'air limitations (as of May 2024):

		Private / Light vehicles / Motorized two-wheelers / Light Utility Vehicles	Trucks / Buses / Coaches / Heavy Good Vehicles
rly els e	Paris Metropolis	 Monday – Friday: 8:00 am – 8:00 pm: 0, 1, 2, 3 8:00 pm – 8:00 am: all Crit'Air stickers Saturday, Sunday, Bank Holidays: all Crit'Air stickers 	0, 1, 2, 3
	Châteauroux	No applicable	erestrictions

*When no day of the week is specified, regulations apply 24/7.

- → Private or light vehicle is a vehicle under 3,5 tons designed for transporting passengers.
- → Light utility vehicle is a vehicle under 3,5 tons with length under 12 meters and width under 2,55 meters designed for transporting goods.
- → Heavy goods vehicle is a vehicle over 3,5 tons designed for transporting goods.
- → Unclassified vehicle is a heavy good vehicle that has been put in service before 01 October 2001 or a light utility vehicle that has been put in service before 01 October 1997.





11.1.9.2 DRIVER'S LICENSE CRITERIA

All drivers of NPC dedicated vehicles, cycling vehicles, must meet the following requirements (requirements are different for rate card vehicles):

- \rightarrow Must be minimum 21 years old on the 1st of January 2024
- → Must have a valid driving licence in France. This includes driving licences issued in France or other countries of the European Union, International Driving Permits (accompanied by a recommended notarised translation in French) or National Driving Licence (accompanied by a mandatory notarised translation in French).
- → Must have 3 or more years of driving experience.
- Must not have any driving violations related to alcohol or drugs within the past 5 years.
- → Must not have a fault-accident in the past 12 months.
- → Complete and sign a form (legal responsibility associated with driving, vehicle use agreement and safe driver agreement).

- → Must agree to keep all fleet vehicles on the Paralympic territory. This means that dedicated vehicles can move only within and between cities within the Paralympic Territory if said cities are hosting Paralympic competitions, are designated as official hubs or venues for the Paralympic Games.
- Dedicated vehicles may not be used for non-Paralympic-related activities.

According to the French law, foreign driving licenses are valid for one year after arriving on the French territory. This rule applies to foreign drivers who may be residents in the French territory. If drivers are non-European citizens and hold a student residence permit, they can drive with their foreigner license during the period of validity of the student residence permit as long as their driver license is valid and as long as other the Paris 2024 driving requirements are met.


It is of each NPC's responsibility to make sure all drivers meet these requirements. All vehicles from Paris 2024 official fleet are insured.

In case of NPCs wanting to hire drivers to drive their dedicated vehicles (including cycling vehicle, RTC vehicles), Paris 2024 will provide accreditation for them following this rule:

- → Two designated drivers for one car (Paris 2024 fleet of vehicles or Rate Card vehicles or Own vehicles which replace Paris 2024 vehicles originally proposed)
- → More driver accreditations have been given to NPCs that have requested it, they must return additional TP Cards at NOC Transport desk before 28/08 or they will be invoiced for these additional TP cards.

Rules are different for NPC own vehicles drivers : they must be at least 18 years old and have a valid driving license in France.





11.1.9.3 VEHICLE ACCESS AND PARKING PERMITS (VAPPS)

A VAPP is required to access PRN, pick-up/dropoff areas and parking areas around venues and villages. All vehicles will be required to display the appropriate VAPP at the top of the front windshield when approaching surety perimeter of a venue and when parked.



Vapps Samples, unofficial visuals

P3 and P6 rate card VAPPs, must only be used on vehicles of 9 seats or less, no longer than 5.3m long, 1,95m wide. For height limits on each venue please refer to table below.

CIR VAPPs (circulation VAPPs) will be permitted to be used on vehicles of 15 seats or less, no longer than 6.2m long and 2.5m wide where limit is same as for other VAPPs. No height limit applies to CIR VAPPs. However for Versailles and Stade de France, limits remain the same as for P3/P6 Vapps: 9 seats or less, no longer than 5.3m long, 1,95m wide.

VAPPs may be transferred only between vehicles of this size and between all vehicles that the NPC has previously registered. NPCs can register up to 3 vehicles per one P3/P6 VAPP they will be receiving. If an NPC has a total of 10 VAPPs they can register up to 30 vehicles and can transfer each VAPP between the 30 vehicles.

P6 VAPPs can be collected at Rate Card desk at PLV.

NPCs that have requested to pick up P6 CTX VAPP in Châteauroux by sending an email to Rate Card team before 31/05 can do so at Châteauroux Train Station. It is not possible to request this anymore, if no request has been made, VAPPs must be collecte at PLV.


VAPP must be displayed properly on parked vehicle. All vehicles on Paris 2024 parkings must display the appropriate VAPP in the lower righthand side of the vehicle. Paris 2024 will be checking the vehicles display the right vapps when parked. Paris 2024 reserves the right to remove non vapped vehicles from PLV parkings.

11.1.9.4 HEIGHT LIMIT AND DISTANCE TO PSA PER VENUE

The following table states P3/P6 limits on each venue, NPCs can therefore, on some venues, use the VAPP on higher vehicles. It is of each NPC's responsibility to put the right VAPPs on the right vehicles. If vehicle cannot enter venue because of height, or size it will be asked to leave. General Load Zone limits are the same as for CIR VAPPS maximum dimension.




 \sim Ο 2 S Δ T Δ




CODE	Venue	Parking	Max Height (in meters)	Max Length (in meters)	Max width (in meters)	Distance to PSA (in meters)
ALX	Pont Alexandre III	P3	1,9	5,3	1,95	350
BCY	Bercy Arena	P3	1,9	5,3	1,95	303
BCY	Bercy Arena	P6	1,9	5,3	1,95	303
CPL	La Chapelle Arena	P3	No limit	5,3	1,95	268
CSB	Clichy Sous Bois	P3	No limit	5,3	1,95	2000
CSB	Clichy Sous Bois	P6	No limit	5,3	1,95	2000
СТХ	Châteauroux Shooting Center	P3	No limit	5,3	1,95	200
СТХ	Châteauroux Shooting Center	P6	No limit	5,3	1,95	200
DEF	La Defense Arena	P3	1,9	5,3	1,95	395
DEF	La Defense Arena	P6	1,9	5,3	1,95	458
ECM	Eiffel Tower Stadium	P3	1,9	5,3	1,95	350
GRP (GRX)	Grand Palais	P3	1,9	5,3	1,95	378
GRP (GRX)	Grand Palais	P6	1,9	5,3	1,95	406
INV	Invalides	P3	1,9	5,3	1,95	453
INV	Invalides	P6	1,9	5,3	1,95	900
LCS	La Courneuve	P3	2	5,3	1,95	155
LCS	La Courneuve	P6	2	5,3	1,95	167
NPA	North Paris Arena	P3	No limit	5,3	1,95	211
NPA	North Paris Arena	P6	No limit	5,3	1,95	311
PLV	Paralympic Village	P3/P6 PBN	No limit	5,3	1,95	340
PLV	Paralympic Village	P3/P6 CM2	2,21	5,3	1,95	340
PVC	Paralympic Village Châteauroux	P3/P6	No limit	5,3	1,95	100
RGA	Roland Garros Stadium	Р3	1,9	5,3	1,95	n/a, inside security perimeter





CODE	Venue	Parking	Max Height (in meters)	Max Length (in meters)	Max width (in meters)	Distance to PSA (in meters)
RGA	Roland Garros Stadium	P6	1,9	5,3	1,95	300
STA	Stade de France	P3	2,1	5,3	1,95	100
STA	Stade de France	P6	2,1	5,3	1,95	100
VEL	Saint-Quentin en Yvelines Velodrome	P3	1,9	5,3	1,95	320
VEL	Saint-Quentin en Yvelines Velodrome	P6	No limit	5,3	1,95	255
VER	Château de Versailles	P3	No limit	5,3	1,95	154
VER	Château de Versailles	P6	No limit	5,3	1,95	308
VNS	Vaires-Sur-Marne Nautical Stadium	P3	No limit	5,3	1,95	400
VNS	Vaires-Sur-Marne Nautical Stadium	P6	No limit	5,3	1,95	400
SP1	South Paris Arena 1	P3	1,9	5,3	1,95	192
SP1	South Paris Arena 1	P6	1,9	5,3	1,95	192
SP4/SP6	South Paris Arena 4/6	P3	1,9	5,3	1,95	n/a, inside security perimeter
SP4/SP6	South Paris Arena 4/6	P6	1,9	5,3	1,95	100





11.1.10 TOYOTA KINTO SHARE SERVICE

NPCs will have the possibility to use KINTO Share – a car sharing service provided by Toyota. This solution enables the renting of cars for a short period of time (per day/several days) with a Circulation VAPP, giving NPCs extra flexibility during the peak days of operations or for ad hoc last minute transport needs. There will be 40 vehicles in this shared service. Information on vehicles accessibility (ease of transfer from wheelchair and truck capacity) can be found here.

Shared Toyota hybrid cars will be located walking distance from the Paralympic Village. Cars can be picked up only in this location, however you can drive anywhere in France. The rented car needs to be returned to its original parking spot to finish the journey. Booking and access to the cars will be fully digital and organized though the KINTO Share mobile app.

Prices start from 149€ per day. Details on payment options and prices of the service can be found here.

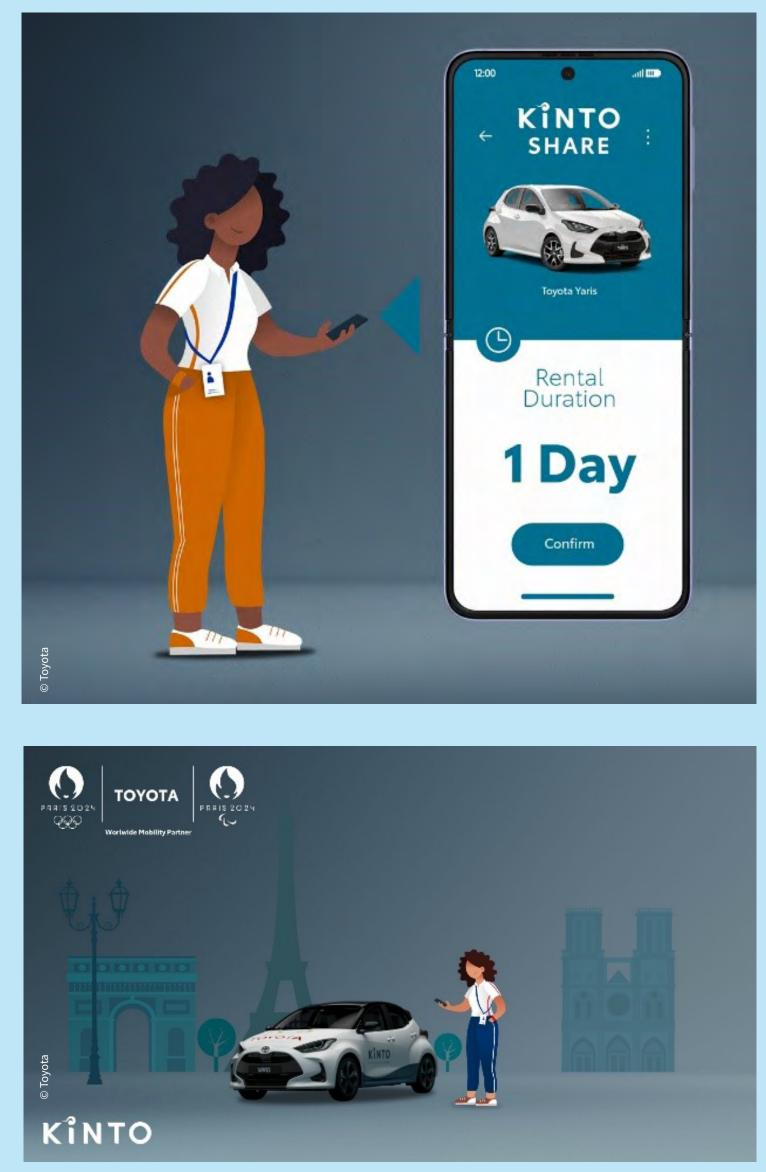
To use the service, NPCs must first register: link to registration. Please remember that registration requires no upfront commitment to use the service. Early registration is recommended since the process might take up to 2 weeks.

Once registered, it's important for NPC Transport Coordinator to invite drivers from their organisation. Registered drivers can start booking trips for any period between 12th July and 11th September. Last minute bookings will be possible subject to car availability.



More information about KINTO Share car sharing service \rightarrow


For any questions, do not hesitate to contact contact.share@kinto-mobility.fr.







 \mathbf{O}



11.2 TX SERVICES

Paralympic Fleet services, T1/T2/T3 used in previous games has evolved to a new system : TX. TX in Châteauroux will be activated between 27/08 to 06/09 between 7:00 a.m. and 11:00 p.m.

TX will be the official fleet service at Paris 2024 Paralympic Games. Vehicles
will be driven by volunteers. It will be activated between August 18th and
September 11th between 7:00 a.m. and 11:00 p.m. Stakeholders will be able
to go from an official destination to another.TX entitled stakeholders may invite other guests to join them in the same
TX vehicle (as many guests as seats available in the vehicle).Stakeholders may have to share a vehicle in order to optimise the service
and reduce the waiting time.

The following NPC members will be entitled to TX service :

- → President
- → Secretary General
- → Chef de Mission
- → Deputy Chef de Mission
- → Chief Team Physician
- → ANOC executive Council Members
- Sovereign, Head of State, Head of Government and their accompanying guests
- → Prominent government officials
- → Sport Ministers

TX will offer 2 types of services: a Ready – to - go Service (TXR) or a Bookable Service (TXB).

11.2.1 TX READY TO GO (TXR)


TXR means that no reservation is needed. A pool of cars will be waiting for stakeholders at the following venues load zones at :

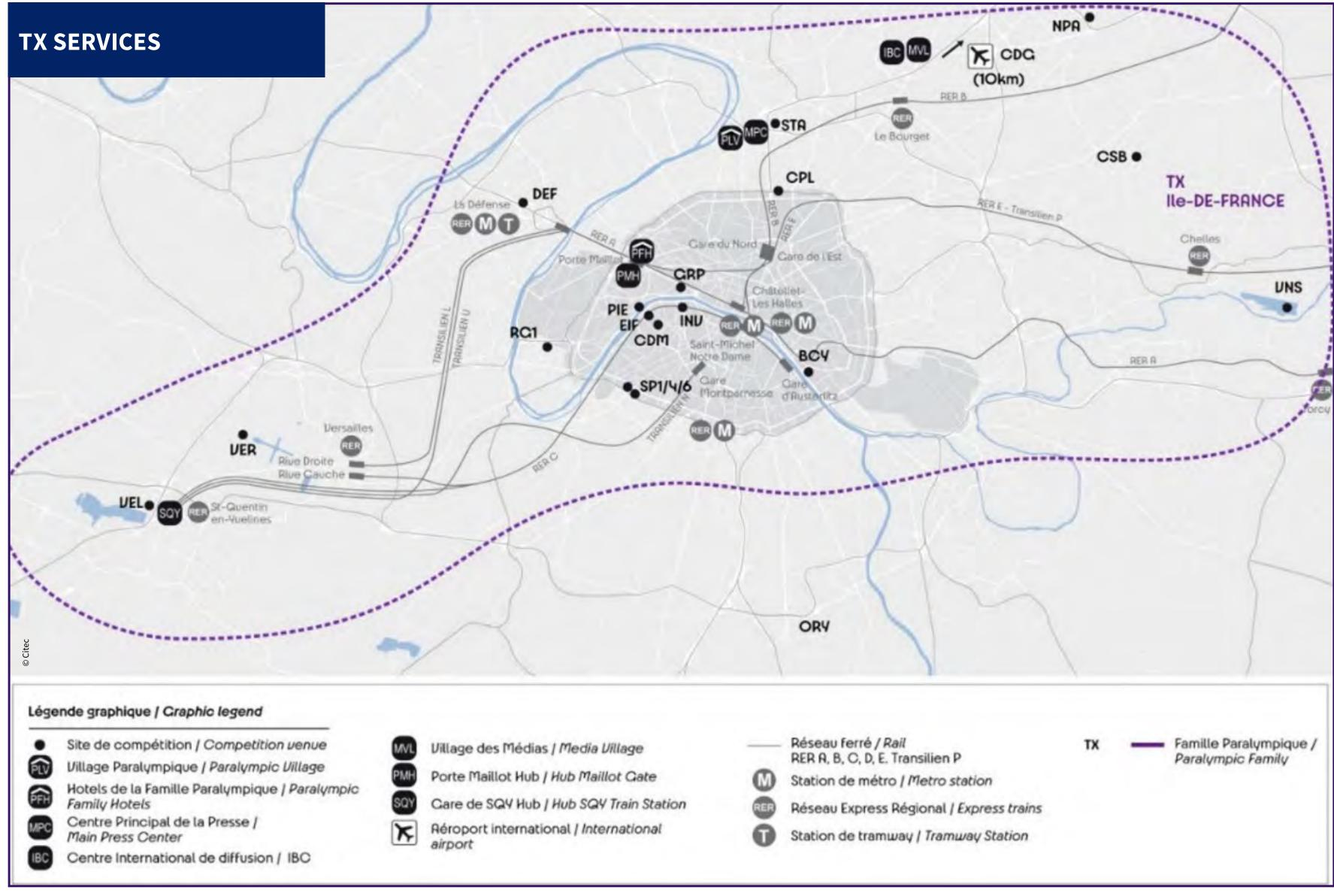
- → The following non-competition venues from 7:00 a.m. to 11:00 p.m. : PLV, PFH
- → All competition venues: activated on competition days, H-1 before start of competition to H+1 after competition or victory ceremony ends.

At the venues TXR will be activated from August 18th to September 11th between 7:00 a.m and 11:00 p.m.



2 Ο 2 S Δ Ъ Δ







 \mathbf{O}

11.2.2 TX BOOKABLE SERVICE (TXB)

Where TXR is not activated (official destinations only), stakeholder must book a TX Bookable service via the Transport App, the Fleet Call Center ((+33) 09 69 37 07 24), or via a Transport Desk. Reservations must be made at least two hours in advance. The same number applies for Châteauroux.

TXB is available between 7:00 a.m. and 11:00 p.m. from August 18th to September 11th, in Greater Paris area and between 7:00 a.m. and 11:00 p.m. from August 27th to September 6th, in Châteauroux.

TXB enables stakeholders to request an accessible vehicle and a child seat if needed.

Stakeholders will receive a message 30 minutes before the ride, and another one when the driver has arrived at the pickup area. Reservation will be cancelled automatically after 15 minutes in case of a client no-show.

No TX will be available on ceremony days from 1:00 p.m. TX services will be re-activated the following day at 7:00 a.m.

11.2.3 TX UPGRADE CARDS

NPC will also be receiving TX Upgrade Cards depending on the number of athletes in the delegation. They will allow members of the delegation to use TX service even if not entitled with the privilege. These upgrade cards will be delivered to NPCs at F-DRM and will be managed directly by the NPC. TX Upgrade cards must be used by accredited people.


Number of athletes	Number of TX upgrades
1 – 49	1
50 - 99	2
100 +	3

NPCs can also receive TX upgrade cards by giving back up to 2 dedicated vehicles. TX Upgrade cards may be used within the same NPC and are not transferable to other NPCs. In exchange of a dedicated vehicles, the following options are available:

- → 2 TX upgrade passes in exchange for 1 van.
- → 1 TX upgrade pass in exchange for 1 SUV or station wagon.

The reservation principle is the same as for a classic TX, once they have entered their TX Upgrade number in the application, the same privileges as an accredited member with the initial TX privilege are available. The upgrade TX cards will take the form of a laminated card to be hung separately from the accreditation. It will have an identified serial number. There is no temporality on the activation code, but the same code cannot be used at the same time by different users. NPCs will be required to show TX upgrade card to the driver when they physically enter the vehicle.





11.2.4 TX DESTINATION LIST

NPCs can also refer to Paris 2024 Transport Accred App available in July to view all destinations.

TX destinations

- **1. Official competition venues**
- 2. Official Paris 2024 training venues i.e different from NPC pre-camps or training venues
- 3. Port of entry & AND services
- 4. Airports and train stations (not already mentioned in the Port of Entry)

5. Official non competition venues

- → Paralympic Village
- → International Broadcast Centre
- → Main Press Centre
- → PFH Hyatt Regency Etoile
- → Media Village
- → Grooms' accommodation
- \rightarrow Pulse (HQ)
- → UAC Uniform and Accreditation Centre

6. Official other non-competition venues

- → Embassies
- → NPC/Partner Houses
- → Hôpital Bichat (athletes)
- → Hôpital Avicienne (media)
- → Hôpital Georges Pompidou (PF)
- → MEG Megastore
- → Governmental building for Domestic Dignitaries & International Dignitaries

7. Selected accommodations

→ Dignitaries hotels

8. Châteauroux

TX vehicles not allowed to travel from Île-de-France to Châteauroux.

TX service is available in Châteauroux with a specific list of destinations:

- → Port of entry
- → Competition venues
- → Training venues
- → Accommodation
- → Châteauroux Village
- → Centre Hospitalier de Châteauroux





11.3 FLEET CALL CENTER

Stakeholders will be able to book TX via the Fleet Call center for Greater Paris Area and Châteauroux.

Other services will be provided such as assistance and help with reclamations.

Operators will speak : French, English, Spanish, Arabic, Mandarin Chinese, Japanese, Russian.

Call Centre		
Services Provided	TRA –Provide information regarding fleet services, book, modify or cancel a ride, and receive stakeholders' queries	
Phase	Activation Dates	Operational Time
Call centre	12 th July - 11 th September	12/07 au 14/07: 6:00AM-12:00AM 14/07 – 11/09: 24/7 Transition period: 6:00AM-12:00AM

Fleet Call Center Phone Number: (+33) 09 69 37 07 24.

Stakeholder will be directed to a call menu before being redirected to operator.

11.4 TAXI

Taxi option at the client's charge will be available on the Paris 2024 Transport Accred application for specific demands out of regular service such as : stakeholders not entitled to TX system, destinations out of stakeholders' rights, places out of official destinations (shops or restaurants), hours out of Games Time service activation or off-perimeter distance. Through the application, stakeholders will be redirected to Taxi partner booking page.

Taxis and VTCs (passenger car with driver) such as Uber or Bolt will be able to access load zone near Paralympic Village TPC if able to present proof that they have to collect/pick up an accredited passenger (application page showing ride booking).

Official Licenced Taxis will be able to use the PRN. However, VTCs will not have access to the PRN.





VENUE MAPS | TRANSPORT GUIDE



108




Please find below maps of all venues with main indications for NPCs such as P3/P6/P2/P1 Location, General Load Zone, PSA, VSA, PCP, TA/TC/TX pick up/ drop off locations.

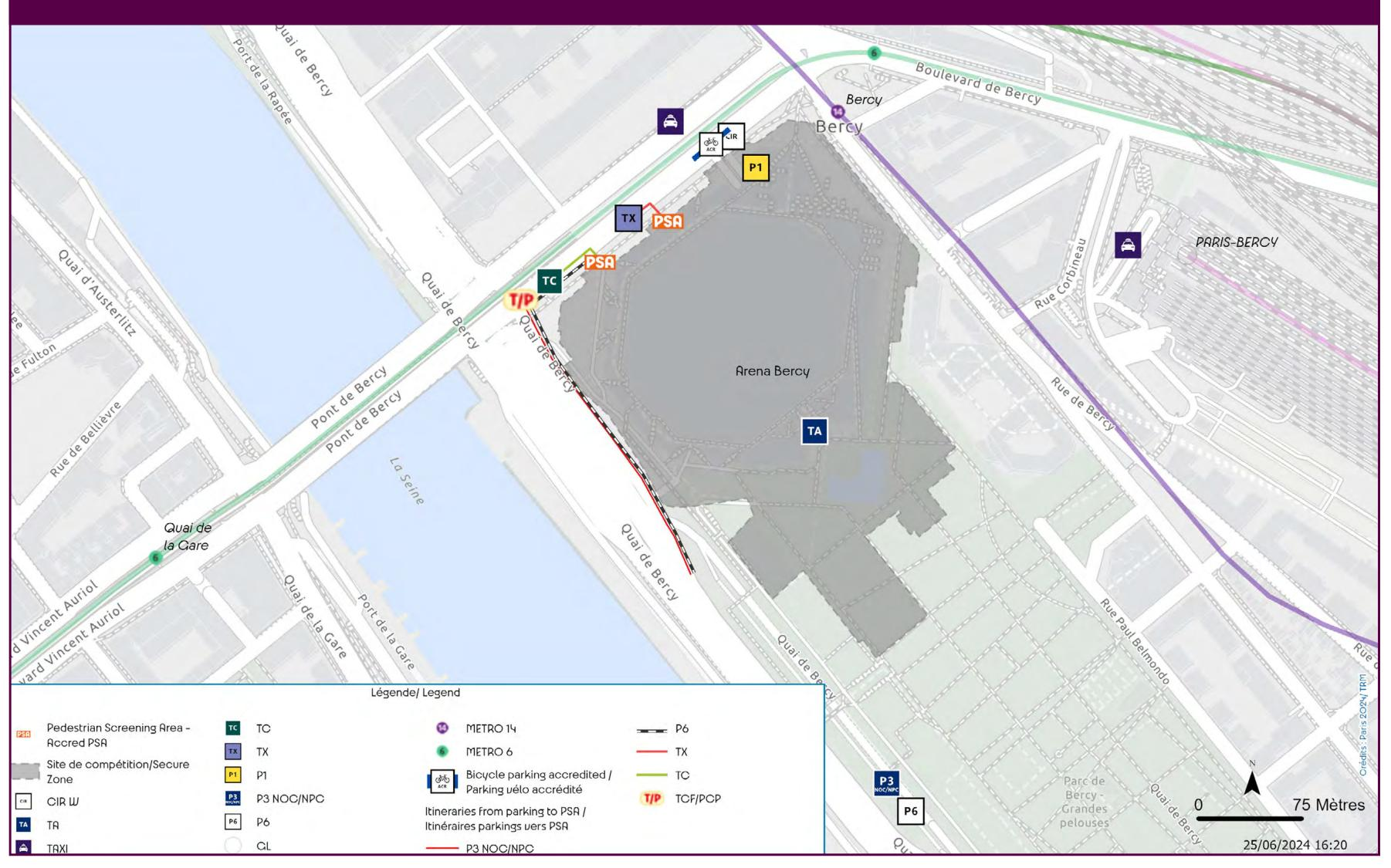


VENUE MAPS | TRANSPORT GUIDE





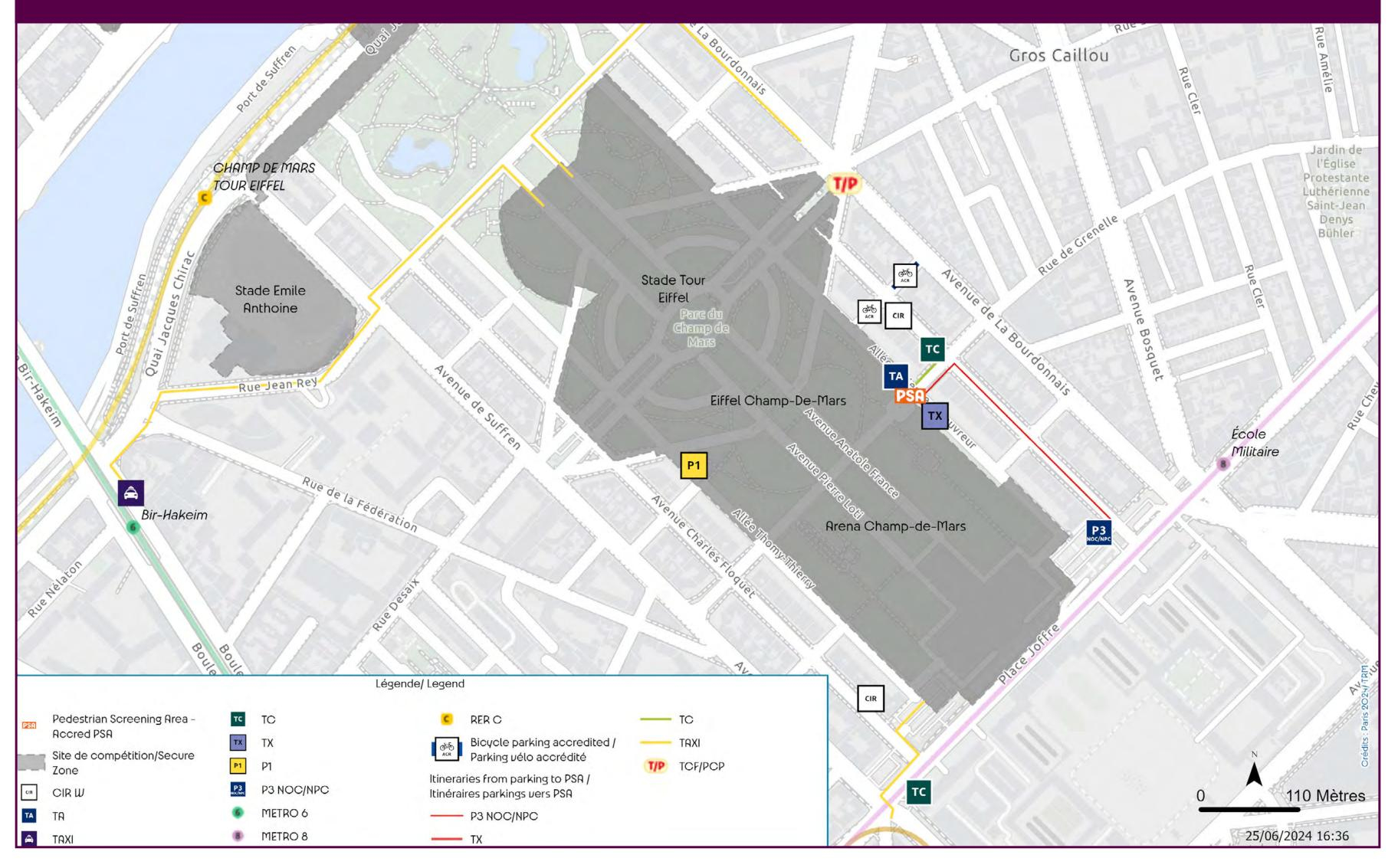
BCY - BERCY ARENA - PARIS - WHEELCHAIR BASKETBALL






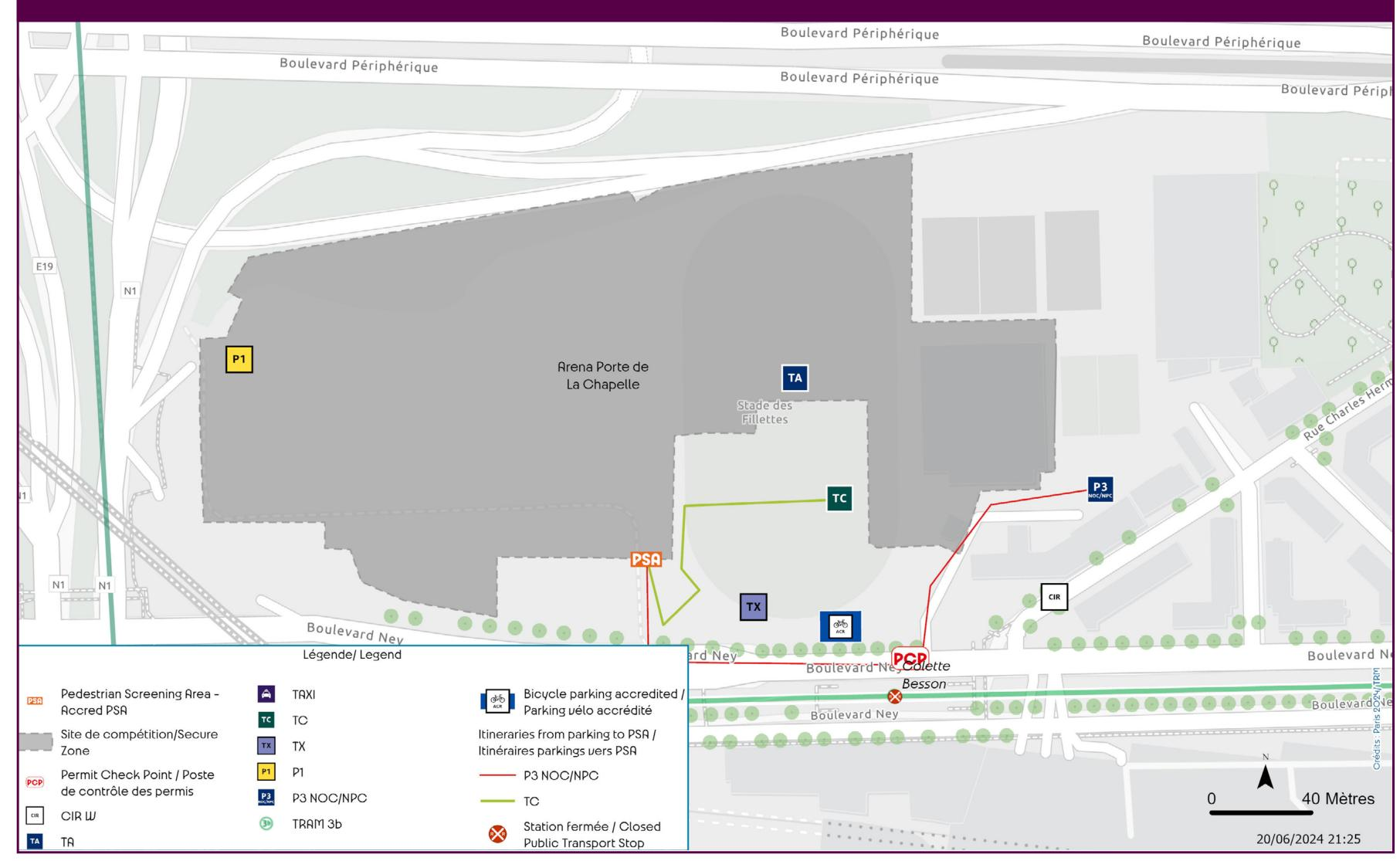


CDM - CHAMP-DE-MARS ARENA PARIS - PARA JUDO, WHEELCHAIR RUGBY



111



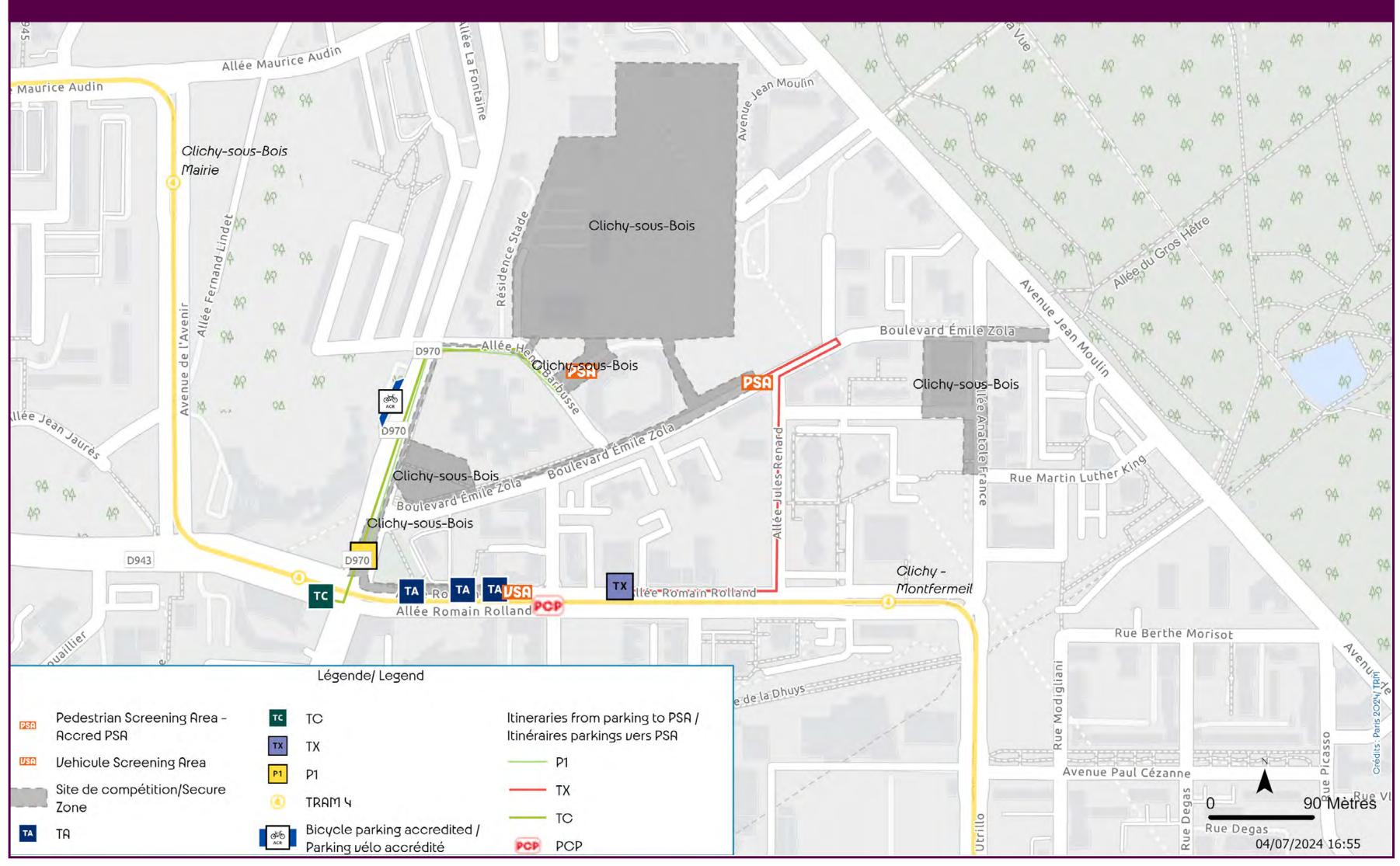




112



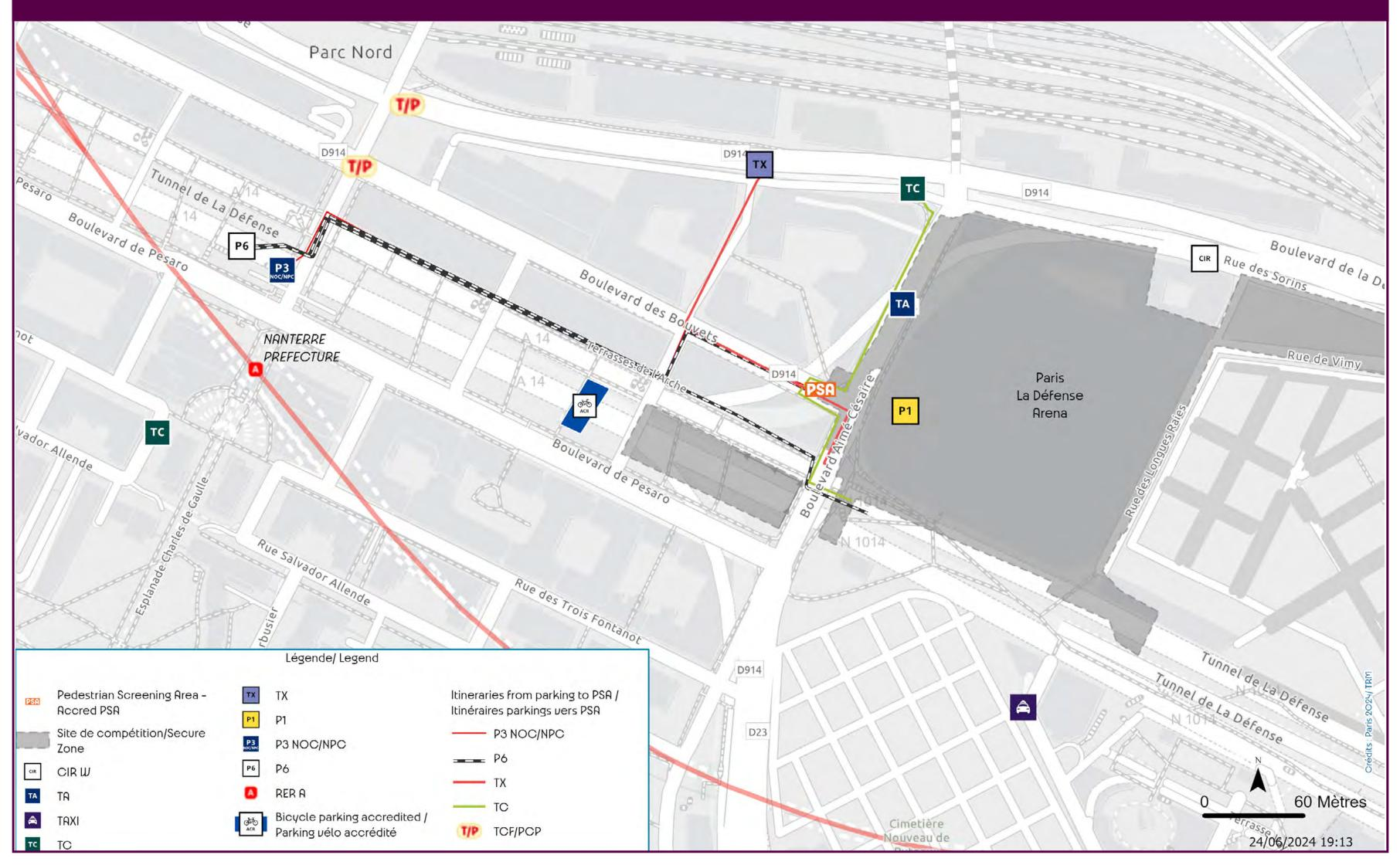
CSB - CLICHY SOUS BOIS : PARA CYCLING ROAD



113




DEF - PARIS LA DEFENSE ARENA - PARIS - PARA SWIMMING

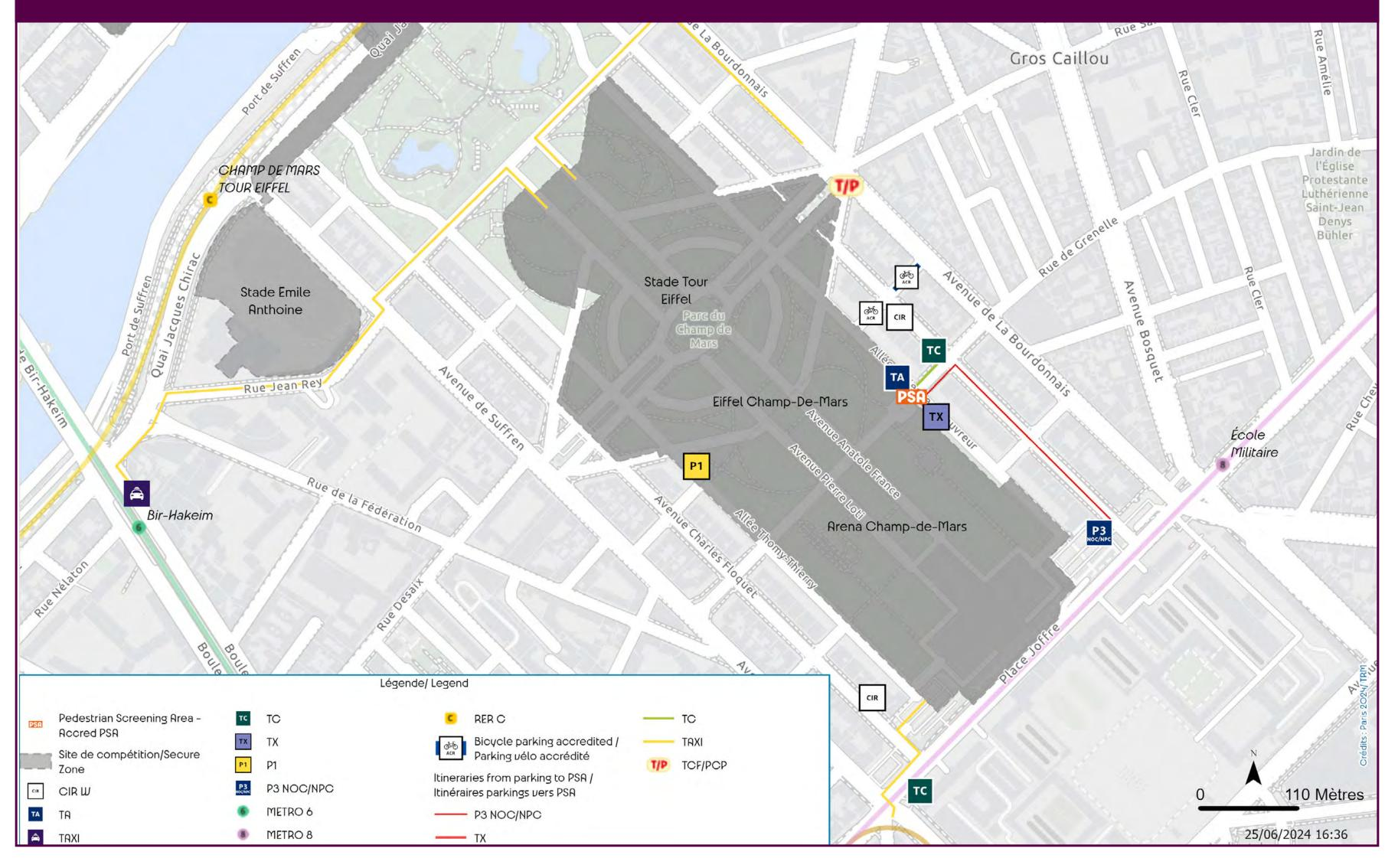









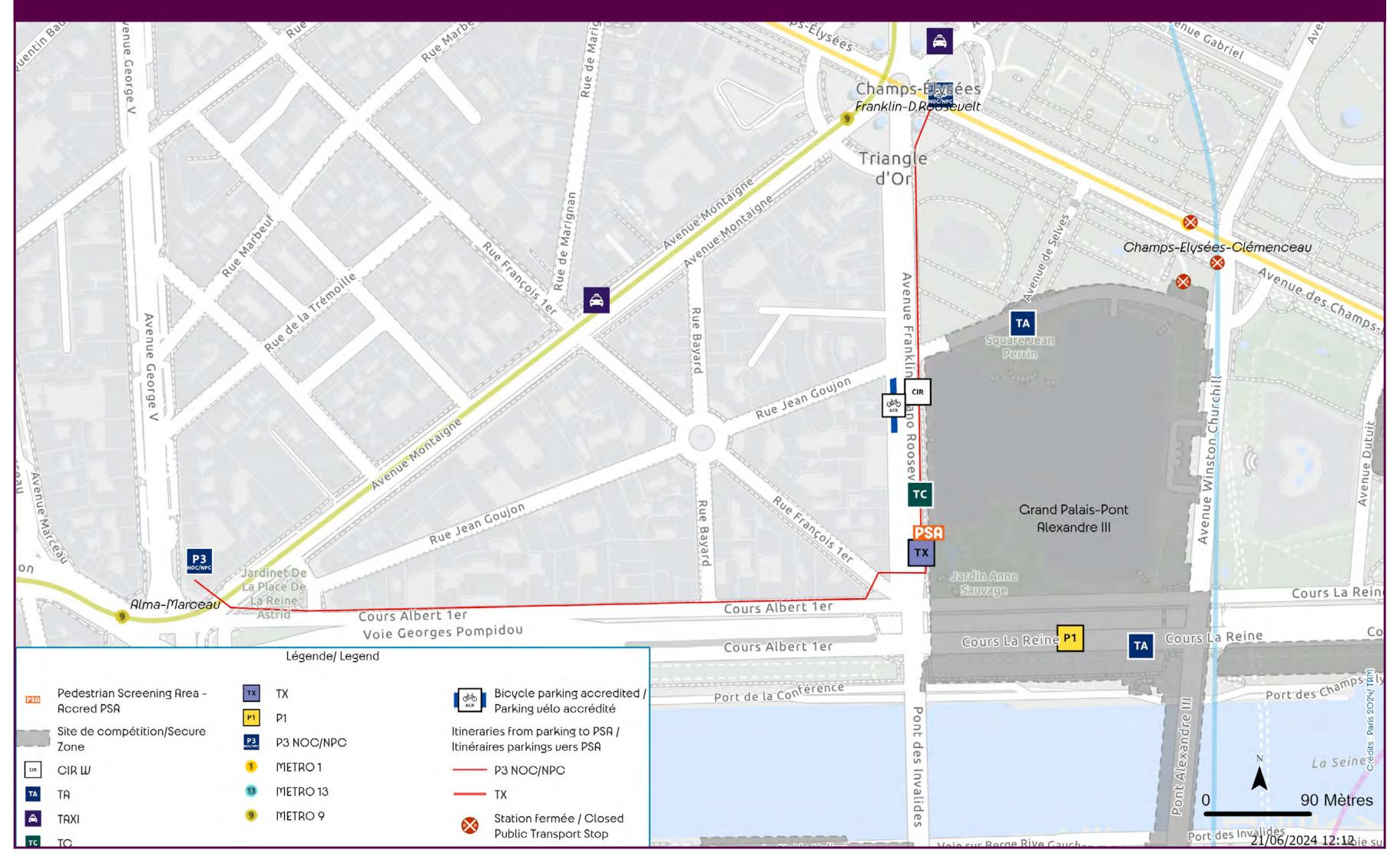
EIF - EIFFEL TOWER STADIUM - PARIS - BLIND FOOTBALL




115



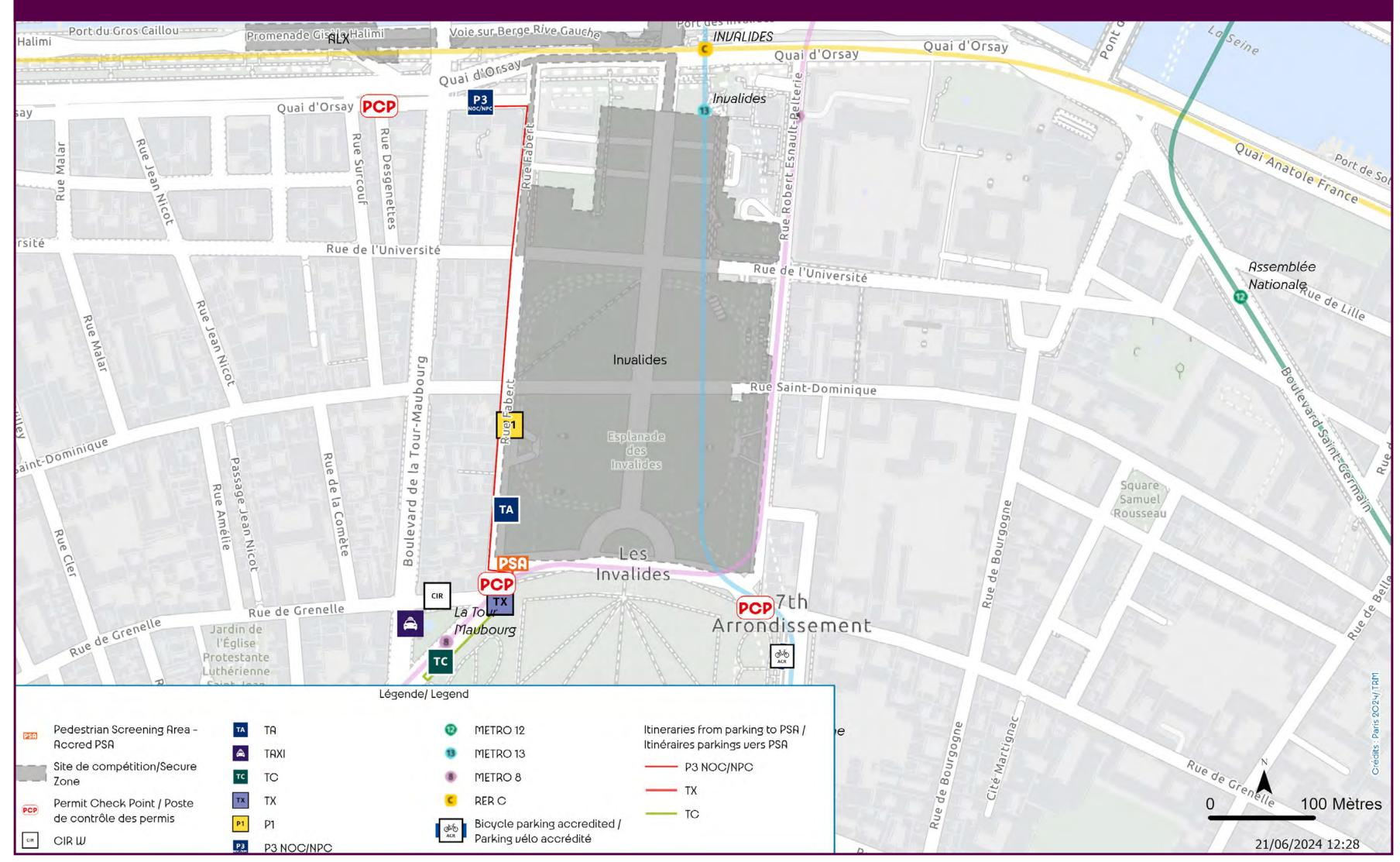
GRP - GRAND PALAIS - PARIS - WHEELCHAIR FENCING, PARA TAEKWONDO







INV - INVALIDES - PARIS - PARA ARCHERY, PARA MARATHON










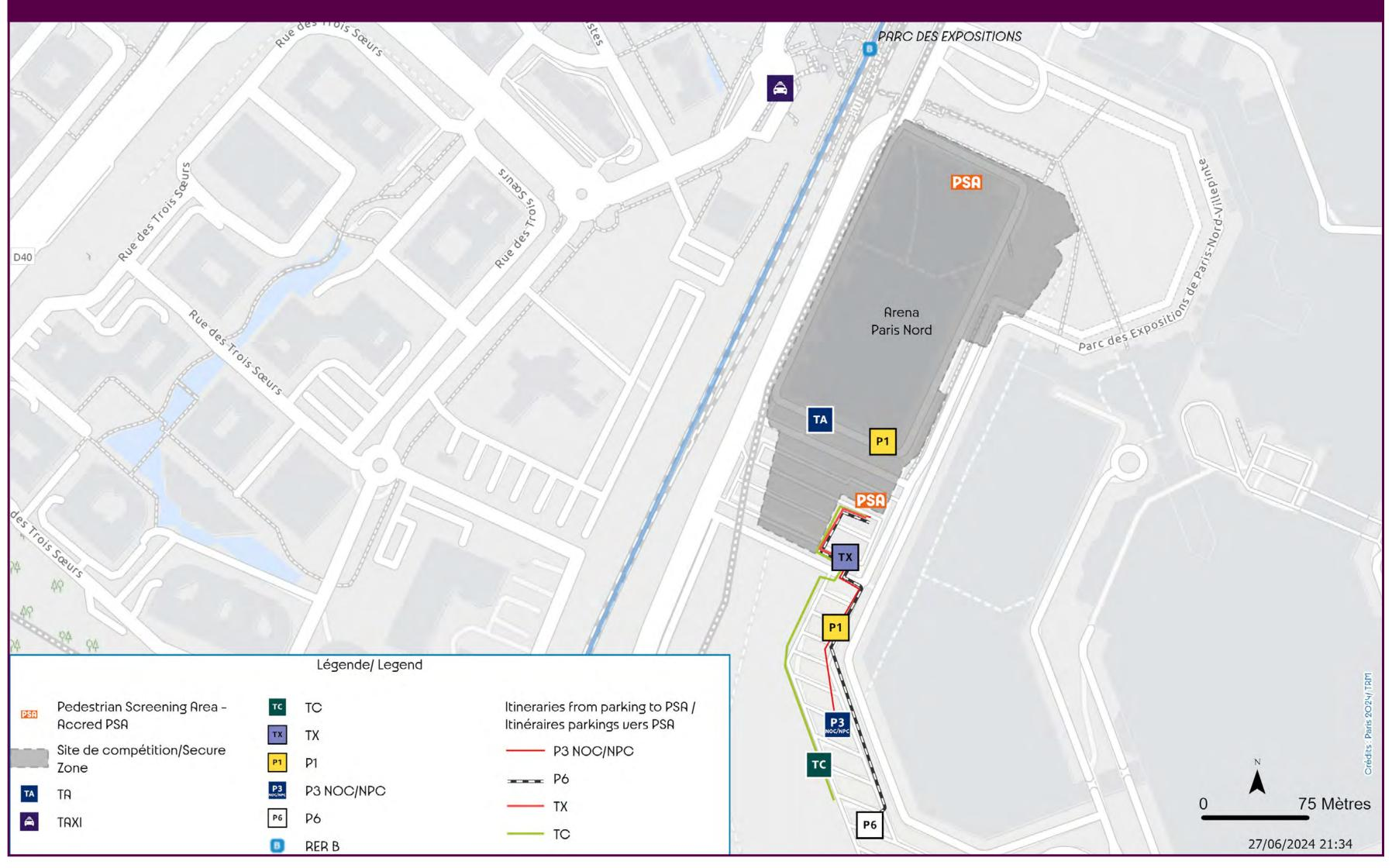
LCS - LA COURNEUVE - PARA MARATHON








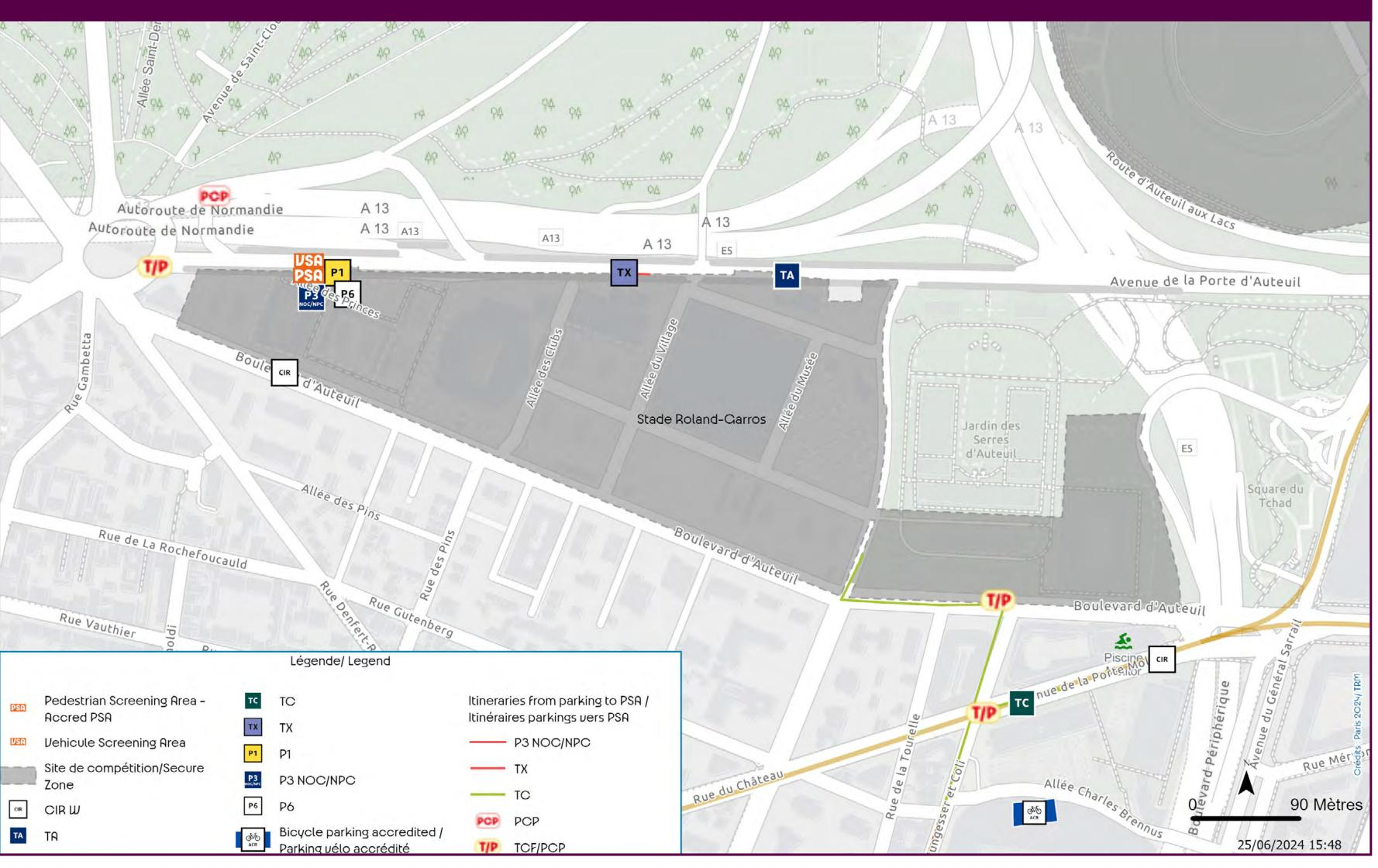
NPA - NORTH PARIS ARENA - PARIS - SITTING VOLLEYBALL







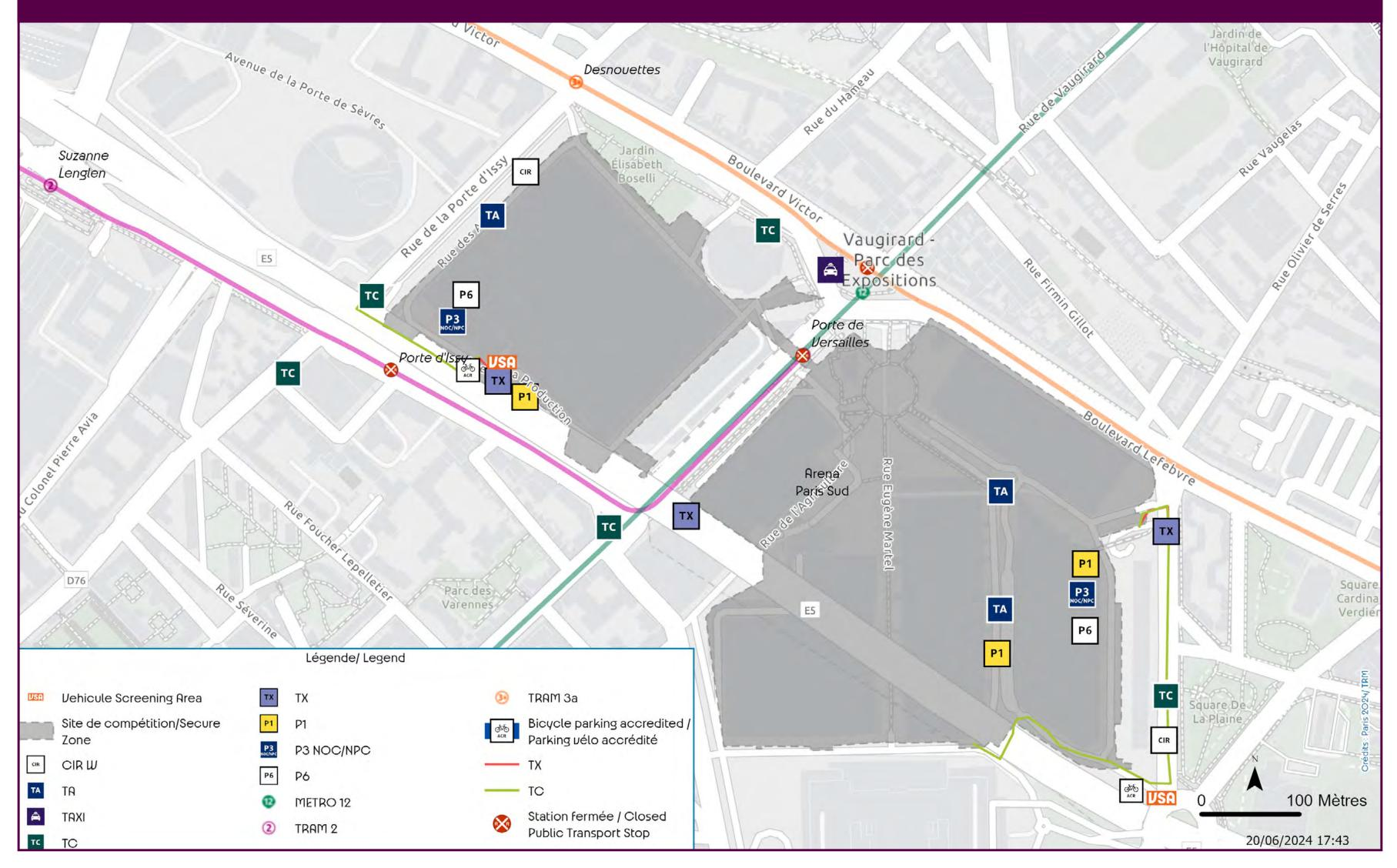
RGA - ROLAND-GARROS STADIUM - PARIS - WHEELCHAIR TENNIS








SPA - SOUTH PARIS ARENA - PARIS - BOCCIA - GOALBALL - PARA TABLE TENNIS



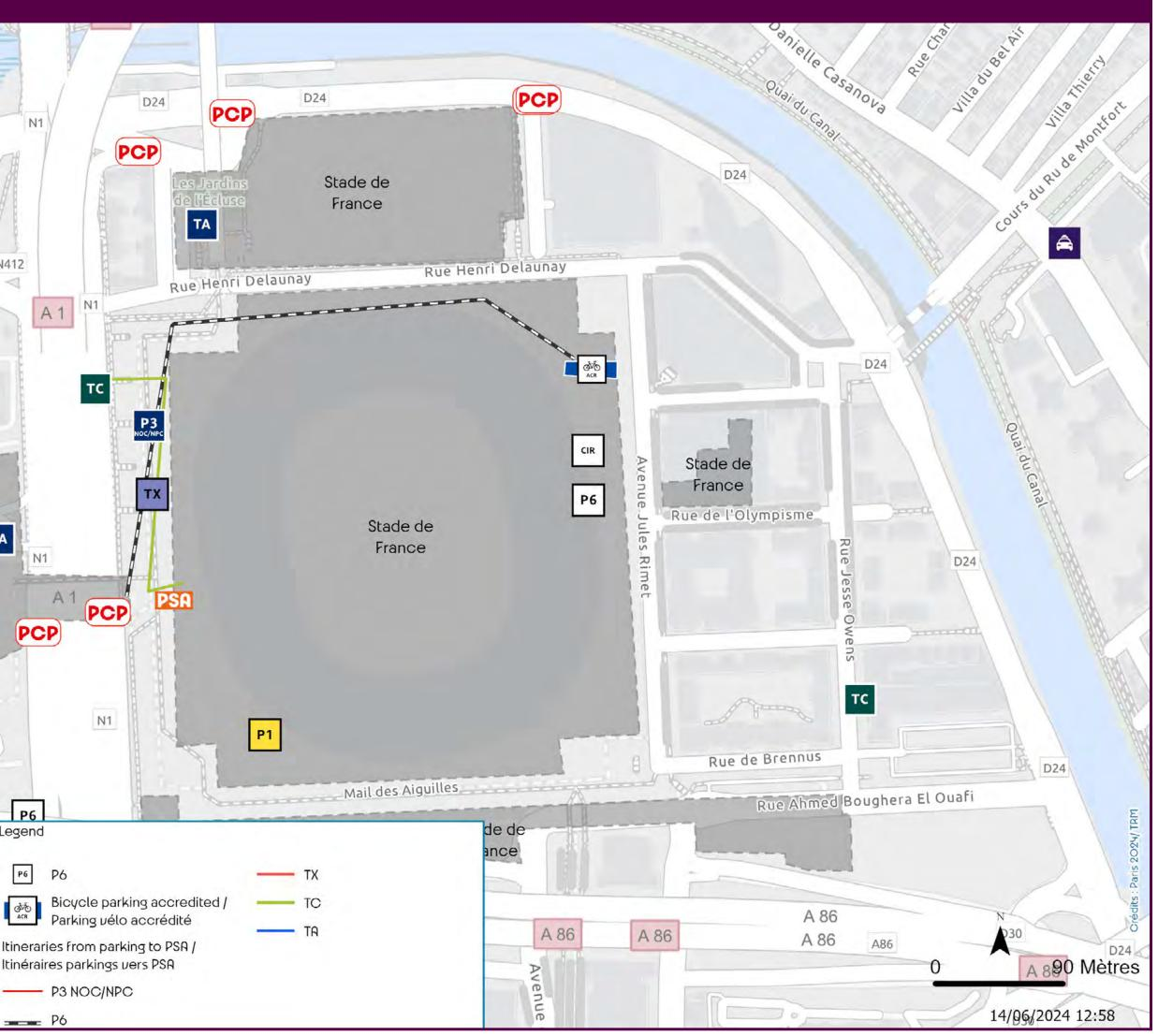






N1 D24 N410 N412 -N1 A1 N412 PCP тс TA ACR P3 TA ТА TA Centre Aquatique A1 PCP T. Centre Aquatique Olympique P1 тс A8636 P6 Légende/Legend P6 P6 Pedestrian Screening Area -TA TA PSA Accred PSA â TAXI Site de compétition/Secure TC TC Zone Itineraries from parking to PSA / тх ТХ Permit Check Point / Poste Itinéraires parkings vers PSA PCP de contrôle des permis P1 P1 - P3 NOC/NPC CIR CIRW P3 NOC/NPC ---- P6

STA - STADE DE FRANCE - PARIS - PARA ATHLETICS








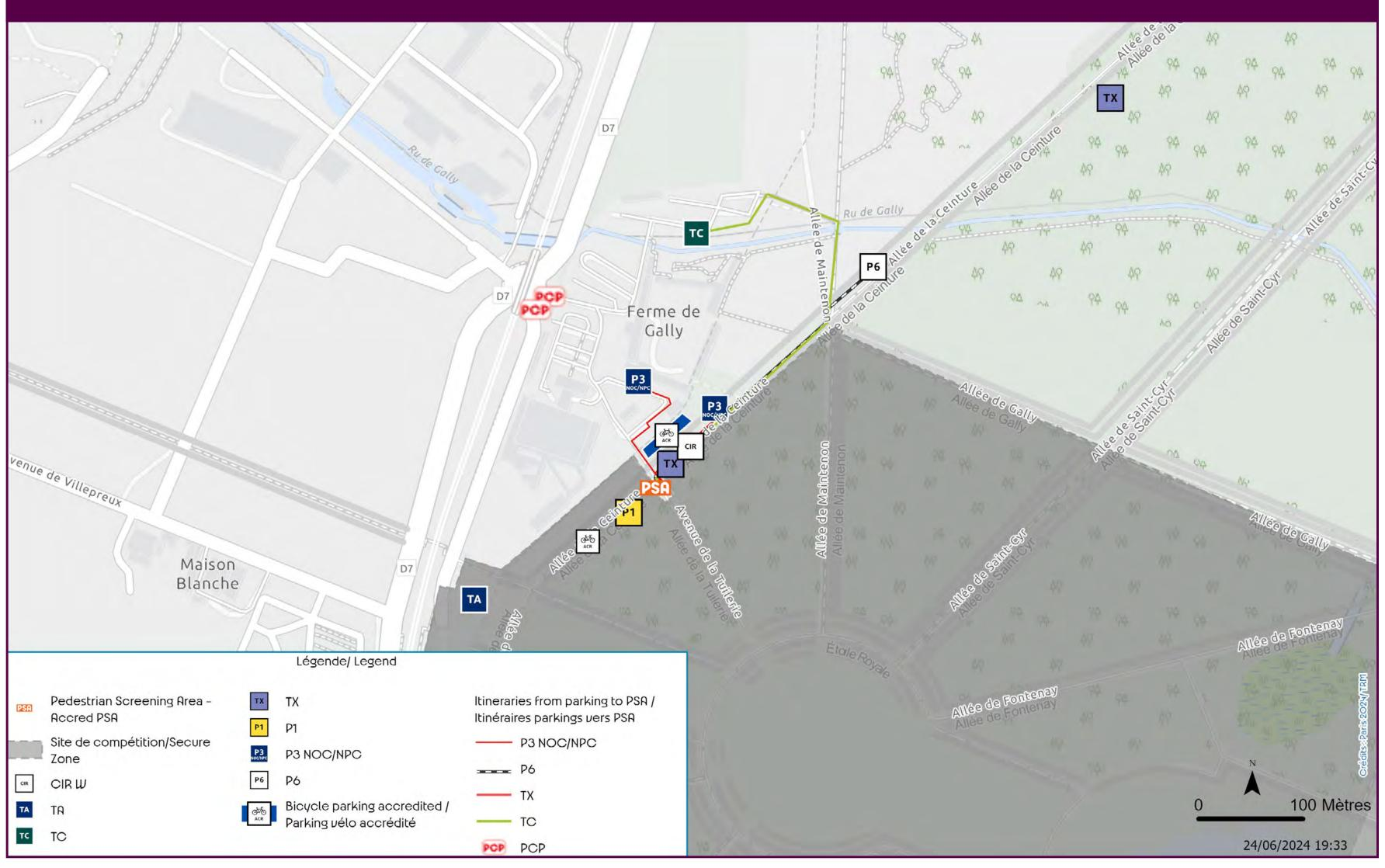
VEL - SAINT-QUENTIN-EN-YVELINES VELODROME - SAINT-QUENTIN-EN-YVELINES - PARA CYCLING TRACK








VER - CHÂTEAU DE VERSAILLES - VERSAILLES - PARA EQUESTRIAN

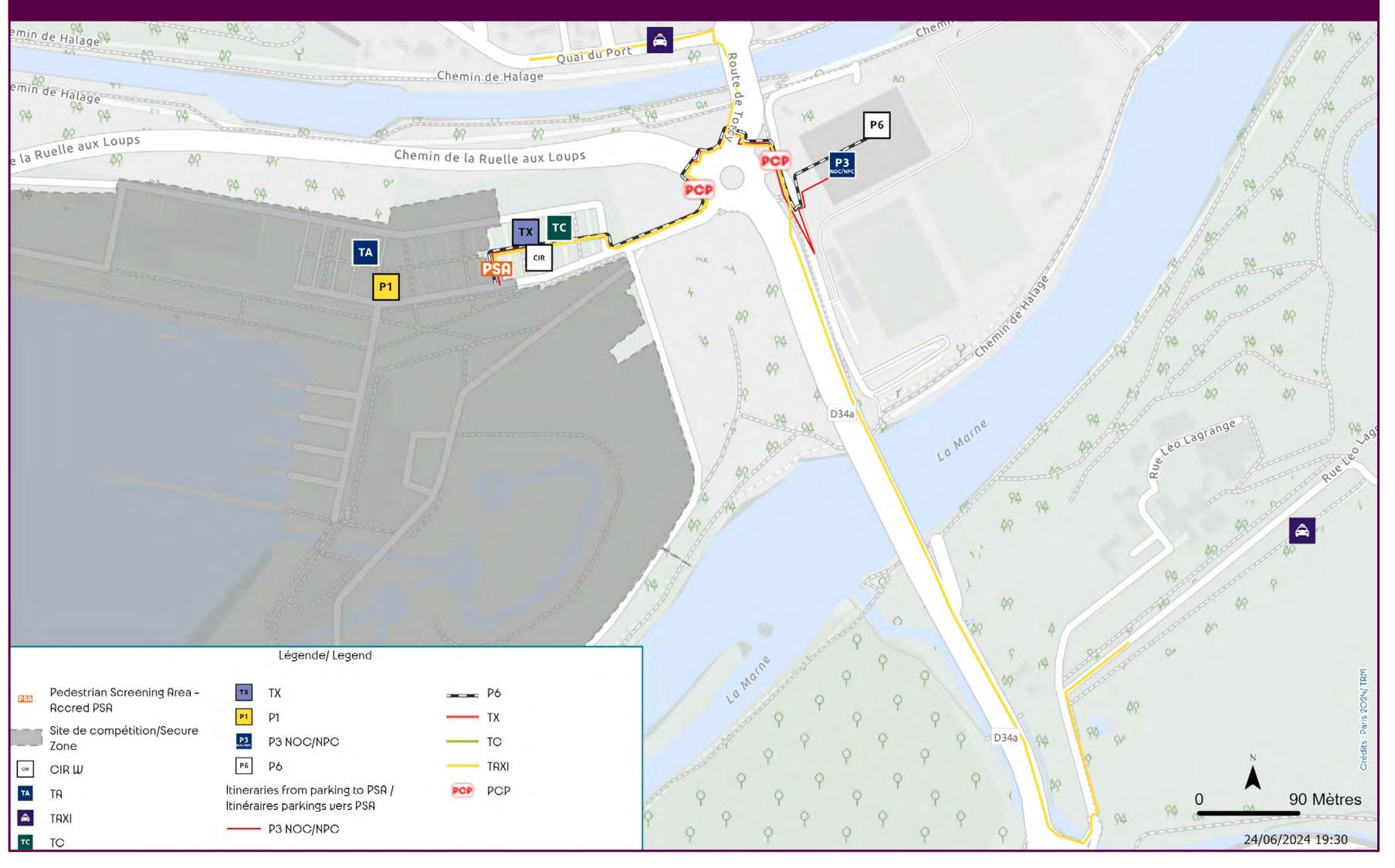









VNS - VAIRES SUR MARNE NAUTICAL STADIUM - VAIRES-SUR-MARNE PARA ROWING, PARA CANOE








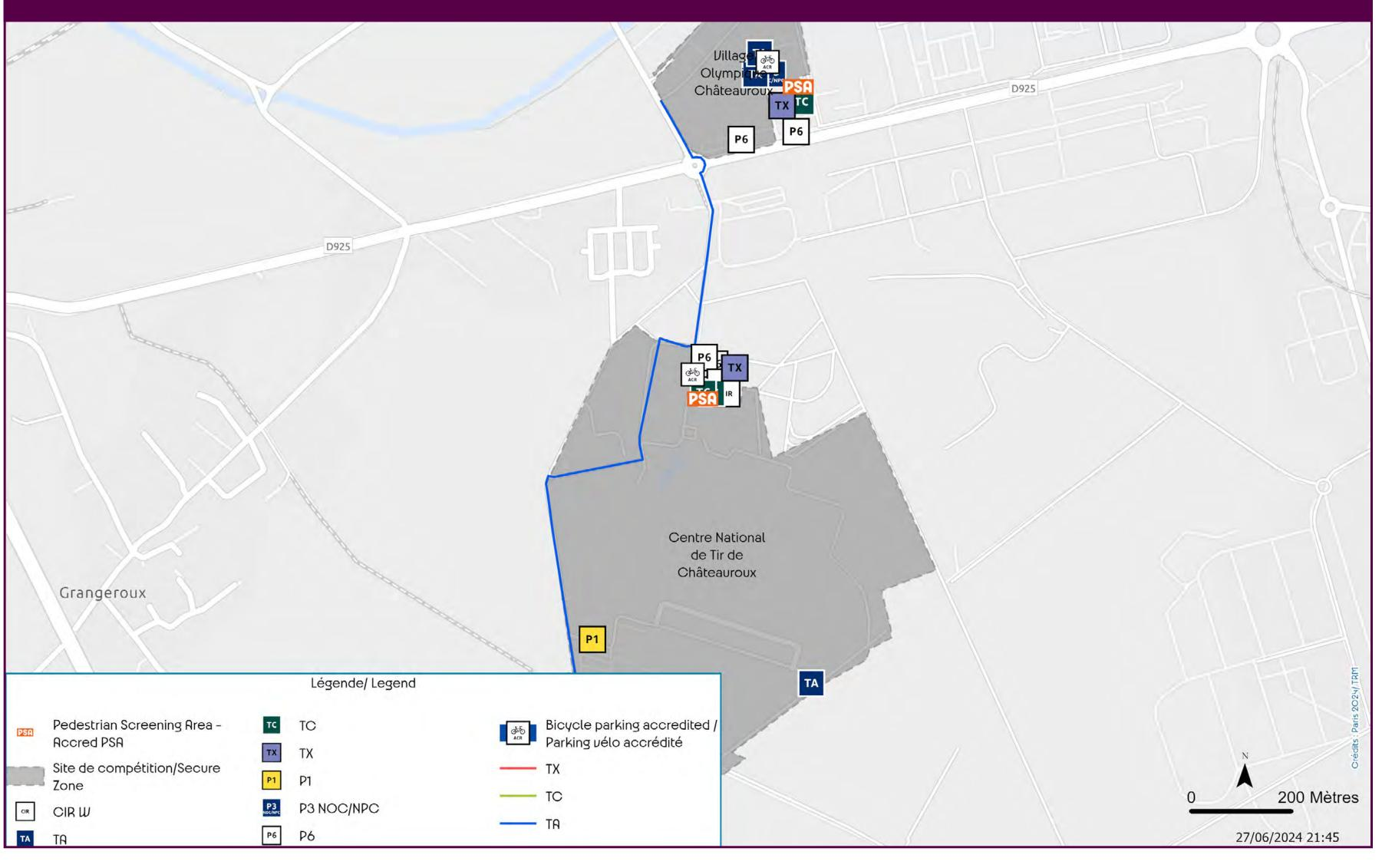
PLV - PARALYMPIC VILLAGE - PARIS







CTX - CHÂTEAUROUX SHOOTING CENTER - CHÂTEAUROUX - SHOOTING PARA SPORT









OTHER TRANSPORT SERVICES

13.1 NPC Daily Transfers through PLV \rightarrow

- 13.2 Inter-City Service Travel to Châteauroux Specific Service –
- 13.3 Travel to Châteauroux For Individuals \rightarrow
- 13.4 Transport Application \rightarrow





 \mathbf{O}

13.1 NPC DAILY TRANSFERS THROUGH PLU

By registering in advance:

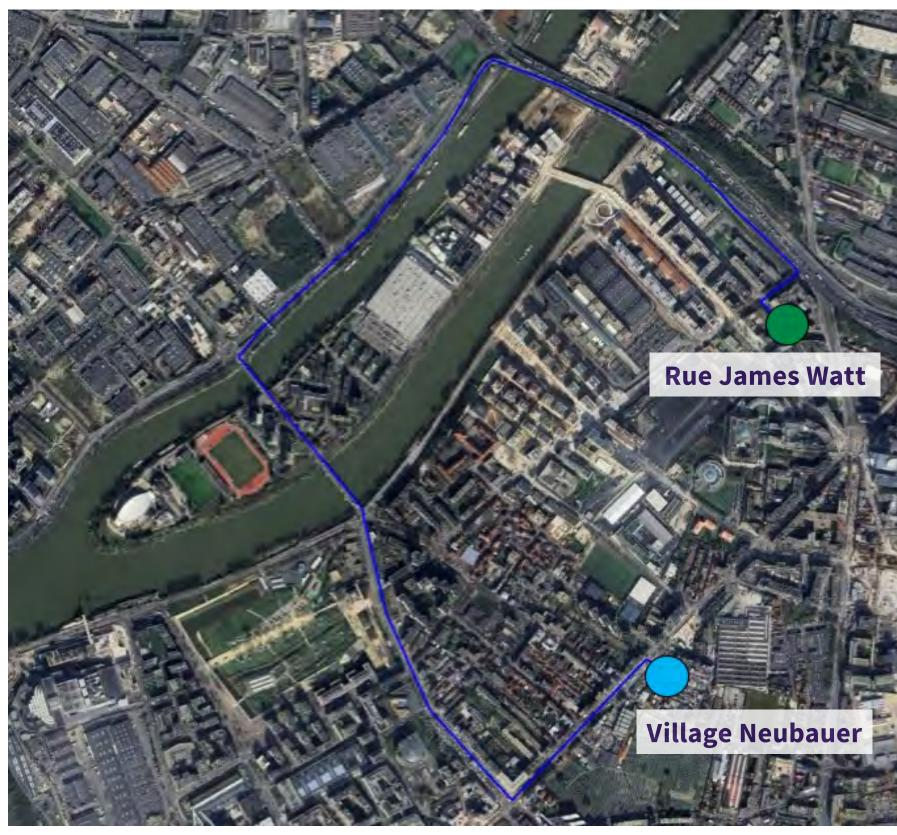
Paris 2024 will allow non-VAPPed self-arranged vehicles used for NPCs own operation (shuttles to Hospitality Houses, High Performance Centres, etc.) to get temporary access near TPC of the Paralympic Village, rue James Watt for pick-up and drop-off of the passengers only.

Rue James Watt load zone will be activated daily from August 21st to September 10th between 07:00AM and 10:30PM. Vehicles can access after 10:30p.m. but for drop off only. 5 load zones will be available for buses, and 5 for smaller vehicles. Any vehicle using the space outside of these hours will receive no support from P2024 and could be at risks of being removed by the local police.

All vehicles will need a day pass to access rue James Watt and go through TCF (Traffic Control Filter, police checkpoint). NPCs will need to register times of access at NCS services Center Transport Desk, in Maxwell Hall. They will then receive days passes for all booked slots. NPCs that have pre registered and booked their slots will be able to drive directly to rue James Watt.

These daily passes do not give access to Olympic Route Network.

Please note: James Watt is two-lane street, shared with local residents and it is paramount that delegation load/disembark timely to avoid congestion on the road – it is a load zone and not a staging nor a parking area.



Route from Village Neubauer to James Watt for unexpected/unregistered vehicles

Without registering in advance:

Non-booked and unexpected vehicles will need to pass through Village Neubauer to receive their temporary pass upon approval.

Operations at Neubauer will cease at 01:00 p.m. on Ceremony days.

NPCs can also decide to drop off athletes at Village Neubauer, they can then walk to closest PSA.





<u>ଲ</u>ି

 $(\mathbf{0})$

. • • • • • • • • • • • • .

13.2 INTER-CITY SERVICE TRAVEL TO CHÂTEAUROUX - SPECIFIC SERVICE

A line will be activated on competition days to travel to/from Paris to/from Châteauroux Shooting Center. NPC Stakeholders will be able to use these lines if entitled to TC. Stakeholders will need to book the service at any Transport Desk on a first come first served basis at least 24 hours in advance.

Existing TA/TC will have to be utilised to travel from CTX to Paralympic Village Châteauroux.

Paralympic Village (PLV)-> Porte Maillot Hub (PMH) -> Châteauroux **Shooting Center (CTX).** This line will be operational from 30/08 to 05/09. Existing TA/TC will have to be utilized to travel from CTX to Paralympic Village Châteauroux (PESI and Blaise Pascal).

- → 1 departure from Paris to Châteauroux on competition days: departure from Paris in order to be in CTX 30min before the first competition session
- → 1 departure from Châteauroux to Paris on competition days
- *Specific service 30/08 05/09 : PLV >PMH>CTX

Date	Departure PLV	Arrival CTX	Departure CTX	Arrival PLV
30/08	04:35AM	08:30AM	05:45PM	09:40PM
31/08	05:05AM	09:00AM	04:15AM	08:10PM
01/09	05:05AM	09:00AM	04:30PM	08:25PM
02/09	04:35AM	08:30AM	06:30PM	10:25PM
03/09	05:05AM	09:00AM	06:00PM	09:55PM
04/09	05:05AM	09:00AM	04:30PM	08:25PM
05/09	05:05AM	09:00AM	01:15PM	05:10PM

Timings are subject to change and up to date information will be available when booking trip at NCS Services Center Transport Desk.

These buses will not be equipped with Wi-Fi. Some will be equipped with toilets and air conditioning. These buses can welcome 50 people. Buses will be making a rest stop during the trip.

There will be up to 4 spaces for wheelchair users.







13.3 TRAVEL TO CHÂTEAUROUX FOR INDIVIDUALS

Travel Policy

NPC Presidents and General Secretaries are entitled to 2 tickets per day and per city when they have an athlete participating in Châteauroux on that day. These tickets may be transferred to other members of the delegation, but are limited to two per day.

Transport Mode

	Châteauroux
Paris	Train (Intercity) 2H20

Service levels and travel recommandations

	Trains
Level of service	First cla
Check-in	E-ticke
Recommended Arrival to train station	30 min be
ID	IDs are mandatory, we having V
Luggages	2 suitcases 90

Booking process / changes :

In order to book their trains, NPC Presidents and Secretaries General or their assistants (PFA) can go to the Transport offices located in the Paralympic family lounges, at the competition venues or to the PFH Transport desk.

A volunteer or coordinator will be on hand to direct the customer to the right solution:

- → a booking form for shuttle bookings and one for train bookings
- \rightarrow self-booking

For requests of less than 24 hours, Arrival and Departure services as well as Transport services will not be guaranteed.

IMPORTANT


- → It is advisable to make your travel requests as early as possible, as train availability may be limited during the summer period.
- → It is advisable to check your reservations before your trip to ensure that it corresponds to your needs and expectations, and to familiarize yourself with the precise travel information.
- → Tickets are personal. Once booked, name changes are not possible. It is therefore the traveler's responsibility to anticipate bookings with this constraint in mind, and to provide accurate information as shown on their identity documents.

ns
class
kets
before
ve recommend a

ISO **VISA**

0 x 60 x 70

131



- \rightarrow Conditions for modifying dates, schedules, destinations and cancellations depend on the mode of transport and type of ticket. Nevertheless, it is important to note that in all cases, a modification has a financial impact and an impact on the operations of other stakeholders. The Transport team (and the ATPI travel agency during its on-call night shift) are the only people who can validate a modification request.
- → For requests of less than 24 hours, Arrival and Departure services as well as Transport services will not be guaranteed.
- → It is the customer's responsibility to arrive in good time so as not to miss transportation in accordance with the recommendations and instructions listed above, and to have the necessary travel documents (ID, etc.). In the event of an incident related to any of the above, Paris 2024 will not accept new reservations.
- → SNCF discount cards will not be taken into account when booking trains.

13.4 TRANSPORT APPLICATION

The Paris 2024 App : **Paris 2024 Transport** Accred will be made available to NPCs in June 2024. Stakeholders will be able to download it from Android Play Store and iOS Apple Store.

The app will be available in French, English and Spanish.

By connecting with accreditation number stakeholder will have access to the following features:

- → Journey planner that suggests best itineraries between official Paralympic destinations according to each accredited people preference (available for Ile-de-France only)
- → Schedule and real time information on the public transport offer, including next departures and alerts (available for Ile-de-France only)

- → Schedule and real time information of on Paris 2024 transport services, including next departures and alerts (available for Ile-de-France only)
- → Map view of Paris and Châteauroux venues
- → Static maps of TC lines in Châteauroux
- → Accessible itineraries
- → Enable the booking of vehicles from the official fleet (TX - for the populations eligible for the service)
- → Booking management: details of upcoming (pick up time, vehicle details, load-zone, recap of options) and ongoing (tracking of the vehicle) bookings.
- → Automatic SMS (reminder, updates on the booking).







TRANSPORT DESKS | TRANSPORT GUIDE

TRANSPORT DESKS



133

 \mathbf{O}

• •			•		•	•		•		•		•		•		•		•		•		•		•	
•	•			•	•		•		•		•		•		•		•		•		•		•		
		•			•	•	•		•	•	•	•	•	•	•	•	•	•	•		•		•	•	
• •			•		•	•				•		•		•		•		•		•		•		•	
			•	•	•		•		•		•		•		•		•		•		•		•	•	
•	•	•			•	,	•		•		•	•	•	•	•	•	•	•	•	•	•	•	•		
• •			•		•	•		•		•		•		•				•		•		•		•	
			•	•	•		•	•	•	•	•	•	•	•	•	•	•	•	•	•	•	•	•	•	
•	•			•			•		•		•	Ĩ	•	Ĩ	•		•	Ĩ	•		•		•	Ĩ	
			•	•	•		•	•	•	•	•	•	•	•	•	•		•	•	•	•	•	•	•	
• •			•		•	•		•		•		•		•		•		•		•		•		•	
•	•	•					•		•		•		•		•		•		•		•		•		
			•	•	•		•		•	•	•	•	•		•	•	•	•	•	•	•	•	•	•	
•				-	•	•		•		•		•		•		•		•		•		•		•	
			•	•	•			•	•	•	•	•		•	•	•	•		•		•	•	•	•	
•	•						•	Ĭ	•				•		•	Ĭ			•		•		•		
• •		•	•	•	•		•	•	•	•	•	•	•	•	•	•		•	•	•	•	•	•	•	
• •			•		•	•		•		•		•		•		•		•		•		•		•	
•	•	•		•			•		•		•		•		•		•		•		•		•		
				•	•	•	•		•	•	•	•	•	•	•	•	•	•	•		•		•	•	
• •		•	•		•	•		•		•		•		•		•		•		•		•		•	
			•	•	•			•		•		•		•		•	•	•	•	•		•	•	•	
•	•			•			•		•		•		•				•		•		•		•		
			•	•	•		•	•	•	•	•	•	•	•	•	•		•	•	•	•	•	•	•	
• •			•		•	•		•		•		•		•				•		•		•		•	
•	•			•			•		•		•		•		•		•		•		•		•		
				•	•	•	•	•	•	•	•	•	•	•	•	•	•	•	•		•	•	•	•	
•					•	•		•		•				•		•		•		•		•			
				•	•		•	•	•	•	•	•	•	•	•	•	•	•	•	•	•	•	•	•	
•				•			•		•		•		•		•		•		•		•		•		
• •								•		•		•		•		•		•		•		•		•	
						•		•	•	•	•	•	•		•	•	•			•		•	•		
•							•		•		•		•		•		•		•		•				
									•		•		•		•		•		•		•		•		
•								•		•				•		•		•		•		•		•	
											•		•	•	•	•	•	•	•	•	•	•	•	•	
•																	•		•						
• •														•		•		•		•	•	•		•	
																							•		
•																	•		•		•		•		
																	•	•	•	•		•	•	•	
• •																					•				
																		•		•	•	•		•	
																			•	•	•		•		
																		•	•	•	•	•	•	•	
																		•	•	•	•	•	•	•	
																		•	•	•	•	•	•	•	
																		•	•	•	•	•	•	•	
																		•	•	•	•	•	•	•	
																		• • • • • • • • • • • • • • • • • • • •	•	•	•	•	•	• • • • • • • • • • • • • • • • • • • •	
																		•	•	•	•	•	•	•	
																		• • • • • • • • • • • • • • • • • • • •	•	•	•	•	•	• • • • • • • • • • • • • • • • • • • •	
																		•	•		•		•	• • • • • • • • • • • • • • • • • • • •	
																		•	•		•		•	• • • • • • • • • • • • • • • • • • • •	
																		•	•		•		•	• • • • • • • • • • • • • • • • • • • •	
																		•			•		•	• • • • • • • • • • • • • • • • • • • •	
																					•		•	• • • • • • • • • • • • • • • • • • • •	
																					•		•	• • • • • • • • • • • • • • • • • • • •	
																					•		•	• • • • • • • • • • • • • • • • • • • •	
																					•		•	• • • • • • • • • • • • • • • • • • • •	
																					•		•	• • • • • • • • • • • • • • • • • • • •	
																					•		•	• • • • • • • • • • • • • • • • • • • •	
																					•		•	• • • • • • • • • • • • • • • • • • • •	
																					•		•	• • • • • • • • • • • • • • • • • • • •	
																					•		•	• • • • • • • • • • • • • • • • • • • •	


A Transport Desk will be located in the NPC Services Ce Paralympic Village, providing the following information

- → TA system schedule information
- → NPC dedicated vehicle support
- Opening and Closing Ceremony transport services inf
- → Public transport information (assistance)
- → Inter-city travel SPS support & booking
- → TX bookings and TC information
- → Transport issues and inquiries handling
- → Updated and reliable information on any road closures or change in transport plans due to road events
- → Replacement of TP card if dysfunctional
- → Providing TP card for stakeholders that have validated PVC in Châteauroux
- → Slot booking for NPC daily transfers / collect of day passes

Please note that team sports buses schedule will be provided at the Transport Desk in the Sport Information Centre, which is located in the same building as the NPC Services Centre (Halle Maxwell).

Centre in the	A Transport desk will be located at Sport Information centre:
n and services:	Sports buses schedule will be provided by the Sport information centre.
	Transport desks will also be located at PFH and all competition venues for members of Paralympic Family.
nformation	Transport desk will also be located at :
	→ PESI (Paralympic Village Châteauroux).





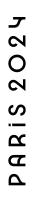
• • • • • • • • • • • • • •

Information desks will operate as following :

Venue	Location	Date	Pre-Opening	Games Time	Transition OLY and Para
PLV	NPC Service Centre	18/08-10/09	07:30 – 20:30	07:00 – 22:00	10:00 - 17:00
PLV	Sport Information Centre	21/08-09/09	N/A	07:00 – 21:00	N/A
PFH	Lobby	20/08-11/09	10:00-17:00	06:00/07:00-23:00	10:00 – 17:00
Paralympic Village Châteauroux	PESI	21/08-10/09	n/a	07:00-22:00	n/a







 \mathbf{O}



TRANSPORT PUBLICATIONS | TRANSPORT GUIDE

TRANSPORT DUBLICATIONS







- June 2024.
- etc.) expected for June 2024.

- expected for June 2024.
- etc.) expected for June 2024.

→ Self Driver Guide which aims at explaining how to use a Official Fleet vehicle and give important informations for self-drivers (emergency informations, basic informations on the vehicle, traffic related informations...) – expected for

→ **Rate Card driver guide** which aims at explaining how to use an Official Fleet vehicle and important information for Rate Card drivers (emergency infromations, basic information on the vehicles, traffic related information, vehicle insurance

Olympic/Paralympic Games Vehicle Access and/or Parking Permit (VAPP) Guide

which aims to give information on VAPP (VAPP types, management process,

policies & procedures, FAQ) – expected for June 2024.

→ NPC Transport Guide that will aim at give NPC informations and ressources on transportation topic (by including : event outline, competition schedule, list of venues codes and pictograms, accommodations, TA timetables, TC system informations, public transport information, etc.) – expected for **June 2024**.

-> Paris 2024 Transport accreditation mobile app Guide which aims at explaining the application's purpose, it's main features and how to use it (for example: how to download the app, sign in or log in, research an itinerary, book a TX etc.) –

→ Paris 2024 GPS Navigation mobile app Guide which aims at explaining the application's purpose as well as its main features and how to use it (how to download the app, how to sign in, how to search a venue or navigate within the app

→ NPC Fleet Representative Form which will be needed to identify the legal representative for each NPC vehicles and expected by April 2024.





USEFUL INFORMATION | TRANSPORT GUIDE

USEFUL INFORMATION



Emergency assistance

→ European emergency number: 112

For any emergency requiring an ambulance, fire service, or police when traveling in a European country; by foreign travelers who do not know emergency numbers in France.

→ Police: 17

To report an offense that requires the immediate intervention of the police or gendarmerie (violence, aggression, robbery, burglary...). Please note: in the event of a non-urgent call, i.e. to report a fact to the police that does not require immediate intervention, contact the police station or gendarmerie brigade closest to the place of the facts or to your residence.

→ Medical Emergency – SAMU (Ambulance): 15

To obtain the intervention of a medical team during a situation of vital distress (malaise, coma, hemorrhage, chest pain, breathing difficulties, burning, intoxication...); or to be redirected to a body providing permanent care (general medical care, ambulance transport, etc.).



→ Fire Brigade: 18

To report a situation of danger; or an accident involving goods or persons and obtain their rapid intervention (fire, gas leak, risk of collapse, burn, electrocution, road accident...). Warning: sending a false alarm to the fire brigade or the SAMU, making it appear as if there was an accident or a fire, for example, is an offense punishable by up to 2 years in prison and 30 000 € fines (Article 322-14 of the Penal Code).

→ Maritime emergency: 196

For any distress or emergency situation at sea whether you are a witness or a victim; in case of concern for any person at sea who has not given news; any fact observed at sea which appears abnormal. Please note : By dialing 196, you are directly connected to the Operational Center for Surveillance and Rescue at Sea (CROSS), the only government agency competent to coordinate intervention resources for the safety of life at sea.







PARIS 2024 THANKS ITS PARTNERS FOR THEIR DEDICATION.

(airbnb)

intel.

ACCOR


Abatable DXC Technology

Gerflor

MTD

RGS Events

Technogym



f Paris2024 | 🗙 Paris2024 | in Paris2024 | 🖸 paris2024 | ▷ Paris2024 | J J paris2024officiel



www.paris2024.org